

2020-2024 Consolidated Plan & PY 46 Annual Action Plan

City of Meriden
Economic Development Department
142 East Main Street
Meriden, CT 06450

Executive Summary

ES-05 Executive Summary - 24 CFR 91.200(c), 91.220(b)

1. Introduction

The City of Meriden is a federal entitlement community under the U.S. Department of Housing and Urban Development's (HUD) Community Development Block Grant (CDBG) Program. The City works to provide safe, decent and affordable housing, a suitable living environment and economic opportunities especially for low- to moderate-income individuals and special needs communities. As a HUD entitlement community, the City is required to submit a 5-Year Consolidated Plan which includes the Citizen Participation Process, the Needs Assessment, the Market Analysis and a Strategic Plan which explains how priority needs of the community identified in this Plan translate to goals and objectives. The Strategic Plan includes broad strategies to advance goals related to improving public facilities and infrastructure, economic development and public services that will improve the quality of life of Meriden's residents. Finally, the first-year Annual Action Plan is included in the Plan and outlines the City's planned projects and activities to address identified priority needs and specific goal objectives during the first program year of the Five-Year Consolidated Plan.

2. Summary of the objectives and outcomes identified in the Plan Needs Assessment Overview

The City of Meriden has developed its strategic plan based on an analysis of the data presented in this plan and the community participation and stake holder consultation process. Through these efforts, the City has identified four priority needs and associated goals to address those needs. The priority needs include:

Expand/Improve Public Infrastructure & Facilities

- 1A. Expand Public Infrastructure
- 1B. Improve Public Infrastructure Capacity
- 1C. Improve Access to Public Facilities

Preserve & Expand Affordable Housing

- 2A. Preserve Existing Homeowner & Rental Housing Units
- 2B. Provide Code Enforcement in LMI Neighborhoods
- 2C. Provide for Homeownership Assistance

Public Services & Quality of Life Improvements

- 3A. Provide Supportive Services for Special Needs
- 3B. Provide Vital Services for LMI Households

Economic Development

- 4A. Provide for Small Business Assistance
- 4B. Planned Repayment of Section 108 Loan

3. Evaluation of past performance

The City of Meriden, with other public, private and non-profit community housing providers and non-housing service agencies have made significant contributions to provide safe, decent and affordable housing, a suitable living environment and economic opportunities especially for low- to moderate-income individuals in the community. However, improvements to public facilities and infrastructure, vital and essential public services and economic development remain some of the most prolific needs facing the City of Meriden and its residents, as documented by the current Consolidated Plan, the City's previous Consolidated Plan, and the 2018 Consolidated Annual Performance and Evaluation Report (CAPER).

According to the most recent 2018 CAPER, the City made significant progress in all its housing and community development goals. The City well exceeded its established goals for improvements to facilities and public infrastructure as well as providing vital public services for low- to moderate-income (LMI) persons. These non-housing community development efforts helped to create a suitable living environment in the City. The City also exceeded its goal for assisting persons experiencing homelessness. For affordable housing programs such as the housing rehab program the City had a goal to assist five homeowners with rehab and assisted six, surpassing its goal. Finally, the City exceeded its goals for providing economic development assistance services such as employment services to LMI persons in the City. Over 1,500 persons benefitted from economic development assistance services.

4. Summary of citizen participation process and consultation process

The City followed its Citizen Participation Plan closely in soliciting citizen input for the 5-Year Consolidated Plan and first-year Annual Action Plan. A series of meetings and public hearings were conducted so that the applicant organizations and members of the public could offer input into how proposed programming fit with the City's Consolidated Plan. A Public Review and Comment period was also held during which citizens were able to submit written comments on the draft 5-Year Consolidated Plan and first-year Annual Action Plan. Members of the public were also invited to share their thoughts and ideas as to how Meriden's CDBG funding could best serve the community and its needs at the public hearing and public comment review period.

The PR-15 Citizen Participation section details the citizen participation outreach efforts of the City of Meriden.

5. Summary of public comments

The PR-15 Citizen Participation section details the citizen participation outreach efforts of the City of Meriden. All comments were accepted.

6. Summary of comments or views not accepted and the reasons for not accepting them

All comments were accepted.

7. Summary

Primary data sources for the Consolidated Plan include: 2006-2010 & 2013-2017 American Community Survey 5-Year Estimates, 2012-2016 CHAS, Bureau of Labor Statistics, Longitudinal Employer-Household Dynamics (LEHD), Inventory Management System/PIH Information Center (IMS/PIC), the Balance of State Continuum of Care 2018 PIT Count, HUD 2018 Housing Inventory Count (HIC), HUD 2020 LMISD, and other local data sources. A disparity exists between data tables throughout the plan in that tables which utilize ACS contain 2017 data and tables that utilize CHAS contain 2016 data. At the time of writing only 2016 CHAS data was available from HUD. However, 2017 ACS data was available and thus the City thought it best to utilize the most current data source where possible, and that incongruencies in the source years were outweighed by the more accurate demographic and housing picture painted by the 2017 ACS data.

The Process

PR-05 Lead & Responsible Agencies 24 CFR 91.200(b)

1. Describe agency/entity responsible for preparing the Consolidated Plan and those responsible for administration of each grant program and funding source

The following are the agencies/entities responsible for preparing the Consolidated Plan and those responsible for administration of each grant program and funding source.

Agency Role	Name	Department/Agency
CDBG Administrator	MERIDEN	Economic Development
		Department

Table 1 - Responsible Agencies

Narrative

The designated lead agency for overseeing the development and implementation of the Consolidated Plan and Annual Action Plans is the City's Economic Development Department. The Community Development Manager and Grants Administrator is primarily responsible for coordinating services of public, private, and non-profit entities, and activities related to housing and community development.

Meriden's City Council has responsibilities for the administration and allocation of CDBG funds. Two committees of the Meriden City Council oversee the implementation of projects related to housing and community development: Economic Development, Housing, and Zoning; and Human Services. The Meriden Housing Authority has the authority and responsibility for coordinating and implementing public housing projects referenced in this Plan. The Council of Neighborhoods coordinates various neighborhood association activities.

The Community Development Manager and Grants Administrator of the City of Meriden is responsible for the coordination, oversight and general monitoring of all activities funded with CDBG. In addition, the CDBG program is staffed with an Administrative Secretary who assists in application intake, contract management, financial management and general file maintenance. The Economic Development Director also assists with administration of specific CDBG funded activities and overall program compliance issues as necessary. The Neighborhood Preservation Specialist is also involved with the administration of the CDBG funded Neighborhood Preservation Program by reviewing applications, determining eligibility of applicants and projects, drafting contracts and loan documents, tracking projects, and ensuring adherence to all lead paint, procurement, and other HUD requirements for homeowner rehabilitation projects. As administrator of the CDBG funds, the Community Development Manager and Grants Administrator ensures compliance with Federal regulations through review of grant application funding requests, recipient contracts, quarterly performance reports, and subgrantee monitoring. All financial

transactions are conducted through the City's Finance Department, and are subject to the annual audit of the City's municipal finances.

Consolidated Plan Public Contact Information

Matthew Sarcione, Community Development Manager and Grants Administrator 142 East Main Street Meriden, CT 06450

Email: msarcione@meridenct.gov

PR-10 Consultation – 91.100, 91.110, 91.200(b), 91.300(b), 91.215(I) and 91.315(I)

1. Introduction

The HUD approved Citizen Participation Plan sets forth the City's policies and procedures for citizen participation in the development of Meriden's Consolidated Plan and Annual Plan documents. The City adheres closely to its Citizen Participation Plan.

Provide a concise summary of the jurisdiction's activities to enhance coordination between public and assisted housing providers and private and governmental health, mental health and service agencies (91.215(I)).

Several steps were taken to ensure coordination between public and private housing, health, and social service agencies during the current program year. Each of these steps helped facilitate the exchange of information between the City and those providing critical services. The following details the planning process to enhance coordination amongst agencies and the City:

- The Community Development Manager and Grants Administrator met with sub-recipients in
 person during the program year. Sub- recipients are required to attend the initial CDBG public
 hearing at which all sub-recipients present a summary of their programs and activities, thereby
 providing a forum for organizations and City stakeholders to be informed as to programs and
 activities carried out by non-profit applicants/service providers.
- The Community Development Manager and Grants Administrator participated in and monitored several ongoing activities resulting in enhanced cooperation and coordination between the City and private and non-profit entities working to promote and develop affordable and special needs housing.
- City staff and members of the City Council review, assess and make funding determinations based on need, as determined by the community, and allocate funds in a manner that aims to avoid duplication and connect eligible individuals and households with the specific services they need.

Describe coordination with the Continuum of Care and efforts to address the needs of homeless persons (particularly chronically homeless individuals and families, families with children, veterans, and unaccompanied youth) and persons at risk of homelessness

Through its applicant organizations, the City aims to provide social and supportive services that address the needs of persons at risk of homelessness. Specifically, the Women and Families Center's "Project REACH" program targets runaway, homeless and at-risk youth throughout the City of Meriden and offers services aimed to get them off the streets and into safe, stable living environments. The Meriden Soup Kitchen also addresses immediate needs of the homeless and those at-risk of homelessness by

connecting them with critical services. Programs like the Change the Play Meals, New Opportunities Security Deposit Program, and the Salvation Army Comprehensive Emergency Assistance Program aim to assist low- and moderate-income persons and families who are one financial setback away from homelessness. The New Opportunities Shelter Now program also provides shelter to homeless individuals in the community, including potential spaces for families in need.

Describe consultation with the Continuum(s) of Care that serves the jurisdiction's area in determining how to allocate ESG funds, develop performance standards and evaluate outcomes, and develop funding, policies and procedures for the administration of HMIS

The City of Meriden does not receive ESG funds. The City works with its partners such as the Meriden Housing Authority and local nonprofits such as Women and Families Center, The Salvation Army, and New Opportunities to address homelessness in the City.

2. Describe Agencies, groups, organizations and others who participated in the process and describe the jurisdictions consultations with housing, social service agencies and other entities

Table 2 – Agencies, groups, organizations who participated

1	Agency/Group/Organization	Rushford
	Agency/Group/Organization Type	Services-Persons with Disabilities Health Agency
	What section of the Plan was addressed by Consultation?	Non-Homeless Special Needs
	How was the Agency/Group/Organization consulted and what are the anticipated outcomes of the consultation or areas for improved coordination?	Attended the Consolidated Plan stakeholder meeting on December 4, 2019 to consult with community and housing development needs.
2	Agency/Group/Organization	New Opportunities of Greater Meriden (NOGM)
	Agency/Group/Organization Type	Services-Children Services-Elderly Persons Services-Persons with Disabilities Services-Health
	What section of the Plan was addressed by Consultation?	Non-Homeless Special Needs Anti-poverty Strategy
	How was the Agency/Group/Organization consulted and what are the anticipated outcomes of the consultation or areas for improved coordination?	Attended the Consolidated Plan stakeholder meeting on December 4, 2019 to consult with community and housing development needs.
3	Agency/Group/Organization	Children First Initiative
	Agency/Group/Organization Type	Services-Children Services-Health
	What section of the Plan was addressed by Consultation?	Non-Homeless Special Needs
	How was the Agency/Group/Organization consulted and what are the anticipated outcomes of the consultation or areas for improved coordination?	Attended the Consolidated Plan stakeholder meeting on December 4, 2019 to consult with community and housing development needs.
4	Agency/Group/Organization	Making Meriden Business Center
	Agency/Group/Organization Type	Services-Employment Business Leaders
	What section of the Plan was addressed by Consultation?	Economic Development

	How was the Agency/Group/Organization consulted and what are the anticipated outcomes of the consultation or areas for improved coordination?	Attended the Consolidated Plan stakeholder meeting on December 4, 2019 to consult with community and housing development needs.
5	Agency/Group/Organization	Franciscan Home Care and Hospice Care
	Agency/Group/Organization Type	Services-Elderly Persons Services-Health
	What section of the Plan was addressed by Consultation?	Non-Homeless Special Needs
	How was the Agency/Group/Organization consulted and what are the anticipated outcomes of the consultation or areas for improved coordination?	Attended the Consolidated Plan stakeholder meeting on December 4, 2019 to consult with community and housing development needs.
6	Agency/Group/Organization	Women and Families Center
	Agency/Group/Organization Type	Services-Children Services - Victims
	What section of the Plan was addressed by Consultation?	Non-Homeless Special Needs
	How was the Agency/Group/Organization consulted and what are the anticipated outcomes of the consultation or areas for improved coordination?	Attended the Consolidated Plan stakeholder meeting on December 4, 2019 to consult with community and housing development needs.
7	Agency/Group/Organization	Joy Unlimited Outreach Ministries
	Agency/Group/Organization Type	Faith-based Institution
	What section of the Plan was addressed by Consultation?	Non-Homeless Special Needs
	How was the Agency/Group/Organization consulted and what are the anticipated outcomes of the consultation or areas for improved coordination?	Attended the Consolidated Plan stakeholder meeting on December 4, 2019 to consult with community and housing development needs.

Identify any Agency Types not consulted and provide rationale for not consulting

There were no agency types that were intentionally not consulted. All comments were welcome.

Other local/regional/state/federal planning efforts considered when preparing the Plan

Name of Plan	Lead	How do the goals of your Strategic Plan overlap with the goals
	Organization	of each plan?
Continuum of	City of Meriden	The City works with its partners such as the Meriden Housing
Care		Authority and local nonprofits such as Women and Families
		Center, The Salvation Army, and New Opportunities to address
		homelessness in the City.

Table 3 – Other local / regional / federal planning efforts

Describe cooperation and coordination with other public entities, including the State and any adjacent units of general local government, in the implementation of the Consolidated Plan (91.215(I))

The City works with its partners such as the Meriden Housing Authority (MHA) and the City Housing Code Division to help with affordable housing programs in the City. The City with the MHA and local nonprofits such as Women and Families Center, The Salvation Army, and New Opportunities to address homelessness in the City. Through coordination of City partners and other agencies, the City is able to implement the activities in the Consolidated Plan.

Narrative (optional):

N/A

PR-15 Citizen Participation – 91.105, 91.115, 91.200(c) and 91.300(c)

1. Summary of citizen participation process/Efforts made to broaden citizen participation Summarize citizen participation process and how it impacted goal-setting

The City followed its Citizen Participation Plan closely in soliciting citizen input for the 5-Year Consolidated Plan and first-year Annual Action Plan. A series of meetings and public hearings were conducted so that the applicant organizations and members of the public could offer input into how proposed programming fit with the City's Consolidated Plan. A Public Review and Comment period was also held during which citizens were able to submit written comments on the draft 5-Year Consolidated Plan and first-year Annual Action Plan. Members of the public were also invited to share their thoughts and ideas as to how Meriden's CDBG funding could best serve the community and its needs at the public hearing and public comment review period.

The following table details the citizen participation outreach efforts of the City of Meriden.

Citizen Participation Outreach

Sort Order	Mode of Outreach	Target of Outreach	Summary of response/attendance	Summary of comments received	Summary of comments not accepted	URL (If applicable)
					and reasons	аррисант,
1	Public Meeting	Non-	A stakeholder meeting	No comments were	All comments were	
		targeted/broad	was held at City Council	made on the	accepted.	
		community	Chambers at 142 East	Consolidated Plan.		
			Main Street on			
		Human Services	December 4, 2019 to			
		Organizations	provide information on			
			the Consolidated Plan.			
			There were 7 members			
			from the public			
			attending the			
			meetings.			

Sort Order	Mode of Outreach	Target of Outreach	•	Summary of	Summary of comments	URL (If
			response/attendance	comments received	not accepted	applicable)
					and reasons	
2	Public Hearing	Non-	A public hearing was	Grant applicants	All comments were	
		targeted/broad	held (Special Human	spoke in promotion	accepted.	
		community	Services Committee	of their programs.		
			Meeting) at the	It was stated by a		
		Human Services	Meriden Senior Center,	member of the		
		Organizations	22 West Main Street on	public that they		
			March 4, 2020	would like the City		
			regarding the	to pursue the		
			Consolidated Plan.	creation of an		
			Attendance included	indoor athletic		
			two members of the	facility.		
			Human Services			
			Committee, five staff			
			and thirty-seven			
			applicant			
			organizations/members			
			of the public.			

Sort Order	Mode of Outreach	Target of Outreach	Summary of	Summary of	Summary of comments	URL (If
			response/attendance	comments received	not accepted	applicable)
					and reasons	
3	Public Hearing	Non-	A public hearing was	All comments were	All comments were	
		targeted/broad	held on June 30, 2020	accepted. There	accepted.	
		community	regarding the	were two		
			Consolidated Plan and	comments made by		
			first year Annual Action	email after the		
			Plan.	public hearing.		
				Comments were		
				made about if there		
				would be detailed		
				allocations in draft		
				for the public		
				comment period.		
				The City provided		
				these in the draft.		
				See AD-25 citizen		
				participation		
				attachment for		
				email comments.		

Sort Order	Mode of Outreach	Target of Outreach	Summary of response/attendance	Summary of comments received	Summary of comments	URL (If
			response/attendance	comments received	not accepted and reasons	applicable)
4	30 Day Public	Non-	A 30-day public	All comments were	All comments were	
	Comment Period	targeted/broad	comment review	accepted. There	accepted.	
		community	period was open from	were 3 comments		
			July 17, 2020 to August	made. 1. One		
			16, 2020 to allow the	comment was in		
			public to review and	support for funding		
			make comments on the	for the Literacy		
			draft Consolidated Plan	Volunteers of		
			and first year Annual	Greater New		
			Action Plan. Written	Haven. 2. A second		
			comments could be	comment was in		
			sent to the EDD at 142	question on the		
			East Main Street,	funding allocations		
			Meriden, CT 06450.	in the plan. 3. A		
				comment was		
				made in support of		
				funding for the Our		
				House program. A		
				letter was also		
				included and		
				attached.Emails		
				have been included		
				in the AD-25 citizen		
				participation		
				attachment.		

Sort Order	Mode of Outreach	Target of Outreach	Summary of	Summary of	Summary of comments	URL (If
			response/attendance	comments received	not accepted	applicable)
					and reasons	
5	Public Meeting	Non-	A public meeting was	The Human	All comments were	
		targeted/broad	held by the Human	Services committee	accepted.	
		community	Services committee on	endorsed the		
			August 27, 2020 to	Consolidated Plan		
		Human Services	discuss the	and first year		
		Committee	Consolidated Plan and	Annual Action plan		
			first year Annual Action	for submission.		
			Plan.	There was no		
				additional feedback		
				from the public.		
6	Public Hearing	Non-	A public hearing was	City Council voted	All comments were	
		targeted/broad	held during a regularly	and approved the	accepted.	
		community	scheduled City Council	plan. There was no		
			meeting on September	additional feedback		
		City Council	8, 2020 to endorse and	from the public.		
			approve the			
			Consolidated Plan and			
			first year Annual Action			
			Plan.			

Table 4 – Citizen Participation Outreach

Needs Assessment

NA-05 Overview

Needs Assessment Overview

In order to ensure the most efficient and effective use of resources the City of Meriden must first assess the needs of the community. In this section, the City's various demographic and economic indicators will be described and analyzed to provide the foundation needed for grant management.

Developing a picture of the current needs in the City begins by looking at broad trends in population, income, and household demographics. Once that data has been gathered, it can be examined with a more nuanced analysis of variables, such as how family and household dynamics relate to race and housing problems.

A key goal of the Needs Assessment section is to identify the nature and prevalence of housing problems experienced by the City's residents. Per HUD's definition, there are four housing problems that are assessed:

- Cost-Burden, which is defined as households who spend 30% or more of their income on housing costs
- Lack of Complete Plumbing
- Lack of Complete Kitchen Facilities
- Overcrowding

In addition to the demographics analyzed, this section also looks at factors that impact or are impacted by the housing market. The City's public housing supply, the needs of those facing homelessness, and non-homeless special needs are addressed. Finally, non-housing development needs like public services and infrastructure are also analyzed to assist in determining how resources should be allocated.

Whenever possible, each of these issues is juxtaposed with economic and demographic indicators to determine if certain groups carry a disproportionate burden. Understanding the magnitude and prevalence of these issues in Meriden is crucial in aiding in setting evidence-based priorities for entitlement programs.

Data Note: Many fields in this document are populated automatically by the IDIS system. In order to provide the most accurate and up-to-date analysis, additional data sources are often used.

NA-10 Housing Needs Assessment - 24 CFR 91.205 (a,b,c)

Summary of Housing Needs

The housing needs of a community are, like all items in the market economy, a product of supply and demand. However, determining the factors that impact supply and demand is much more complicated than building one housing unit for each household. Changes in population, household size, availability of rental housing, income, and the condition of a property all work to shift the community's housing needs.

Demographics	Base Year: 2010	Most Recent Year: 2017	% Change
Population	60,484	60,241	-0%
Households	23,861	26,109	9%
Median Income	\$53,873.00	\$57,350.00	6%

Table 5 - Housing Needs Assessment Demographics

Alternate Data Source Name: 2006-2010 ACS, 2013-2017 ACS Data Source Comments:

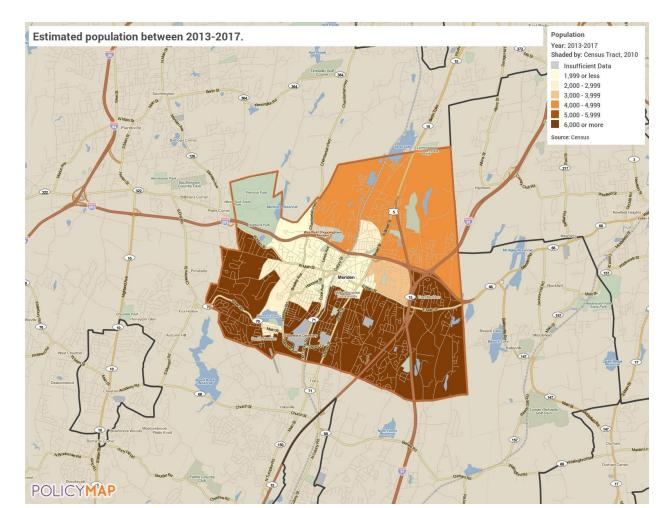
Residents

Since 2010, the population of Meriden has declined slightly by 0.4%, or 250 individuals. During that same time period, the number of households increased by 9.4%. This unequal growth rate between population and number of households' points to an overall decrease in the number of households. In New Hanover County the population grew by 0.6% and the households declined by 1.0%. In Connecticut, the population grew by 1.4% and households grew by 0.2%.

The median household income in Meriden grew by 6.5%. Unfortunately, due to inflation the actual purchasing power of residents has declined since 2010. According, to the Bureau of Labor Statistics, a household earning \$53,873 in 2010 has the same purchasing power as someone earning \$60,375 in 2017, a decrease in purchasing power of 5%. Statewide, the MHI increased from \$67,740 to \$73,781 but with inflation the purchasing power decreased by 2.8%. In New Hanover County, the MHI grew from \$61,114 to \$64,872 and purchasing power decreased by 6.3%.

Population

The following map shows the population of the city by census tract. Each year, the US Census Bureau adjusts the nation's census tracts and attempts to put approximately 4,000 people in each tract. This map does not display population density but it does show the way the population has changed since the last census. Growth appears to be more common in the southern tracts while central tracts have a smaller population.

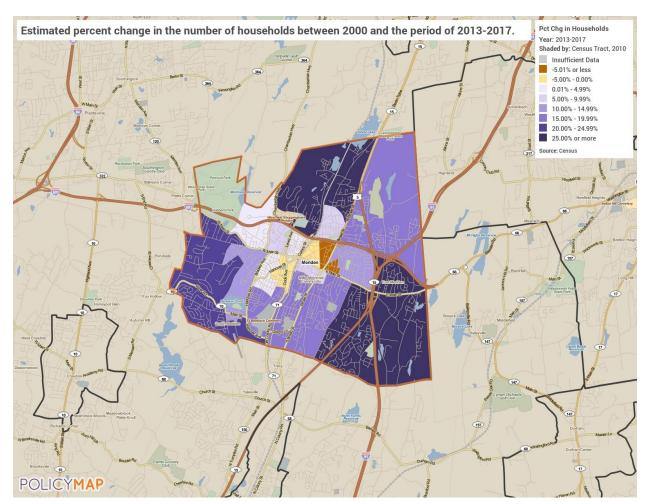


Source: 2013-2017 American Community Survey 5-Year Estimates

Population

Change in Population

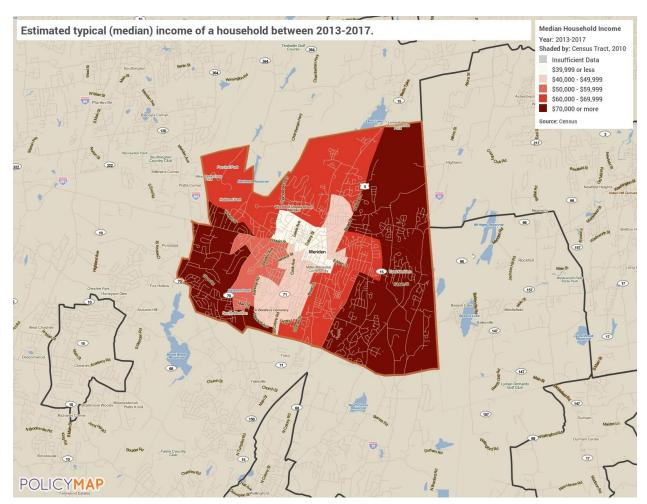
As noted above, the City's population grew by 3.4% during this time period. That growth was not uniform throughout the City. The outer tracts saw significantly faster growth than most other areas, often 20% or more. Central tracts saw lower levels of growth and, in some cases, saw the population decrease. The fastest growing tracts, primarily tracts in the north central and southeastern corner, increased by over 25%.



Population Change

Median Household Income

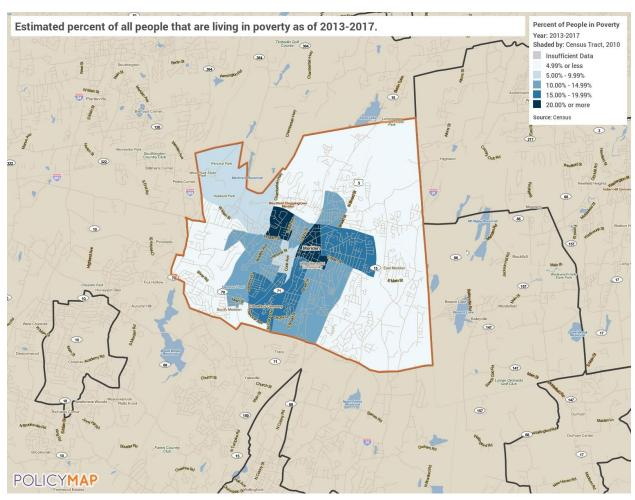
In the City of Meriden, a household's income appears to be linked to where that person lives. Tracts along the outside of the City, particularly in the east and southwest, have a significantly higher median household income than nearby tracts in the center of the City.



Median Household Income

Poverty

The following map shows that the areas with high poverty are also those that were identified above as having a low median household income. The poverty rate in several central tracts is over 20%, which is significantly higher than the outer tracts where the poverty rate is generally less than 5%. High poverty areas are of particular concern to the City, especially if those areas also have high concentrations of minority residents.



Poverty Level

Number of Households Table

	0-30%	>30-50%	>50-80%	>80-100%	>100%
	HAMFI	HAMFI	HAMFI	HAMFI	HAMFI
Total Households	3,700	4,190	4,630	2,920	9,225
Small Family Households	1,395	1,530	1,630	1,195	4,565
Large Family Households	260	250	215	100	545
Household contains at least one					
person 62-74 years of age	605	890	870	635	2,190
Household contains at least one					
person age 75 or older	745	740	595	200	520
Households with one or more					
children 6 years old or younger	875	630	535	385	520

Table 6 - Total Households Table

Alternate Data Source Name: 2012-2016 CHAS

Data Source Comments:

Number Households

The above table breaks down family dynamics and income in the jurisdiction using 2016 CHAS data. Residents who are in higher income ranges tend to have household demographics that differ from those in lower income ranges. Specifically, a greater proportion of households in the greater than 100% HAMFI group are small family households than households in lower income groups. Households in the lower income groups are also much more likely to have children than higher income groups, approximately 23.6% of 0-30% HAMFI households have a child under six while only 5.6% of greater than 100% HAMFI households do.

The factors which influence household size and education are often interrelated and work to reinforce each other. Education, employment opportunities, marital status and many other factors influence the household's access to income and household size. Residents who marry later also generally have higher education levels and tend to have smaller families, which means that in addition to higher earning potential these households also have fewer people to care for and fewer baseline living expenses.

Housing Needs Summary Tables

1. Housing Problems (Households with one of the listed needs)

	Renter				Owner					
	0-30% AMI	>30- 50% AMI	>50- 80% AMI	>80- 100% AMI	Total	0-30% AMI	>30- 50% AMI	>50- 80% AMI	>80- 100% AMI	Total
NUMBER OF HOU	JSEHOLDS									
Substandard										
Housing -										
Lacking										
complete										
plumbing or										
kitchen facilities	30	75	0	20	125	0	0	0	0	0
Severely										
Overcrowded -										
With >1.51										
people per										
room (and										
complete										
kitchen and										
plumbing)	110	20	10	30	170	0	10	4	0	14
Overcrowded -										
With 1.01-1.5										
people per										
room (and none										
of the above										
problems)	100	65	40	25	230	45	20	15	15	95
Housing cost										
burden greater										
than 50% of										
income (and										
none of the										
above										
problems)	1,440	320	40	0	1,800	680	615	210	55	1,560
Housing cost										
burden greater										
than 30% of										
income (and										
none of the										
above										
problems)	405	1,335	590	40	2,370	170	730	975	525	2,400

	Renter				Owner					
	0-30% AMI	>30- 50%	>50- 80%	>80- 100%	Total	0-30% AMI	>30- 50%	>50- 80%	>80- 100%	Total
		AMI	AMI	AMI			AMI	AMI	AMI	
Zero/negative										
Income (and										
none of the										
above										
problems)	200	0	0	0	200	60	0	0	0	60

Table 7 - Housing Problems Table

Alternate Data Source Name: 2012-2016 CHAS
Data Source
Comments:

Housing Needs Summary

The table above gives an overview of housing problems in the New Haven County. Using 2016 CHAS data, it provides the numbers of households experiencing each category of housing problem broken down by income ranges (up to 100% AMI) and owner/renter status.

Cost burden is clearly the biggest housing problem in Meriden in terms of sheer numbers – a common trend in many communities across the state and nation today. According to the 2016 CHAS data there were 4,170 renters and 3,960 homeowners in the 0% to 100% AMI range spending more than 30% of their income on housing costs (100% AMI is the area median income).

2. Housing Problems 2 (Households with one or more Severe Housing Problems: Lacks kitchen or complete plumbing, severe overcrowding, severe cost burden)

		Renter						Owner		
	0-30%	>30-	>50-	>80-	Total	0-	>30-	>50-	>80-	Total
	AMI	50%	80%	100%		30%	50%	80%	100%	
		AMI	AMI	AMI		AMI	AMI	AMI	AMI	
NUMBER OF HOUSEH	OLDS									
Having 1 or more of										
four housing										
problems	1,680	475	90	75	2,320	725	640	225	70	1,660
Having none of four										
housing problems	835	1,985	2,170	875	5,865	200	1,085	2,145	1,900	5,330
Household has										
negative income,										
but none of the										
other housing										
problems	200	0	0	0	200	60	0	0	0	60

Table 8 - Housing Problems 2

Alternate Data Source Name: 2012-2016 CHAS Data Source Comments:

Severe Housing Problems

The above table shows households with at least one severe housing problem broken out by income and occupancy. The trend in the data is simply the lower the income in a household, the greater presence of severe housing problems.

3. Cost Burden > 30%

		Rei	nter		Owner			
	0-30%	>30-50%	>50-	Total	0-30%	>30-50%	>50-80%	Total
	AMI	AMI	80%		AMI	AMI	AMI	
			AMI					
NUMBER OF HOL	JSEHOLDS							
Small Related	1,010	780	230	2,020	175	535	600	1,310
Large Related	170	79	0	249	50	115	95	260
Elderly	470	340	100	910	550	625	280	1,455
Other	390	535	300	1,225	120	100	210	430
Total need by	2,040	1,734	630	4,404	895	1,375	1,185	3,455
income								

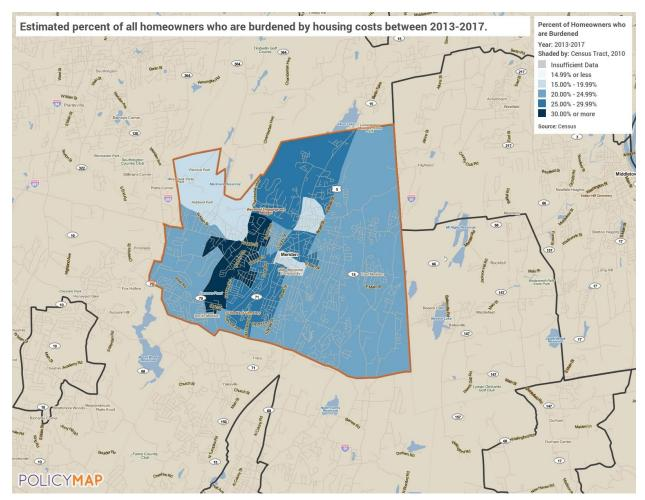
Table 9 - Cost Burden > 30%

Alternate Data Source Name: 2012-2016 CHAS
Data Source

Comments:

Housing Cost-Burdened

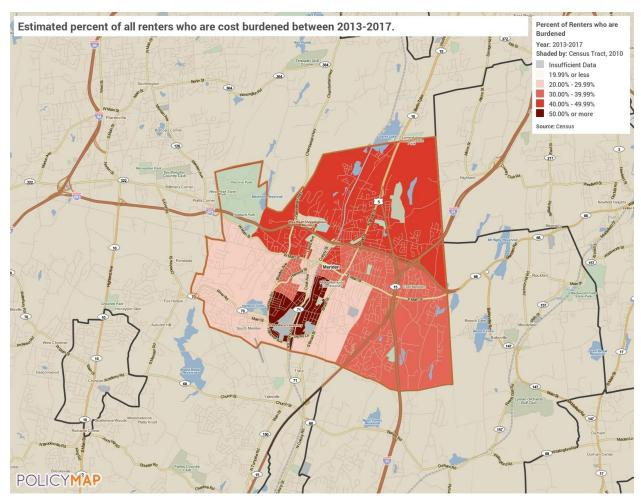
The maps and data above showed that income and poverty appear to be closely tied to geography, which includes clear concentrations in certain areas. There is a similar pattern for cost burdened homeowners. More central tracts tend to have higher rates of cost burden than exterior tracts.



Cost Burdened Homeowners

Cost Burdened Renters

Cost burdened renters show a similar, though not identical, distribution throughout the City. Renter tracts in the northern part of the City have relatively high renter cost burden rates even though home owner cost burden rates in that area are relatively low. In the southern downtown area the cost burden rate is 50% or higher while neighboring tracts have less than 30%.



Cost Burdened Renters

4. Cost Burden > 50%

			Owner					
	0-30% AMI	>30- 50% AMI	>50- 80% AMI	Total	0-30% AMI	>30- 50% AMI	>50- 80% AMI	Total
NUMBER OF HOU	ISEHOLDS							
Small Related	825	125	0	950	150	345	100	595
Large Related	155	4	0	159	50	50	35	135
Elderly	350	135	0	485	445	145	50	640
Other	285	115	40	440	80	85	20	185
Total need by income	1,615	379	40	2,034	725	625	205	1,555

Table 10 - Cost Burden > 50%

Alternate Data Source Name: 2012-2016 CHAS
Data Source

Data Source Comments:

Severe Cost Burden

The data presented above show the severe cost burden in the City, which is defined as paying more than 50% of household income on housing cost.

5. Crowding (More than one person per room)

			Renter					Owner		
	0-30%	>30-	>50-	>80-	Total	0-30%	>30-	>50-	>80-	Total
	AMI	50%	80%	100%		AMI	50%	80%	100%	
		AMI	AMI	AMI			AMI	AMI	AMI	
NUMBER OF HOUSEH	HOLDS									
Single family										
households	170	85	50	55	360	45	30	0	4	79
Multiple, unrelated										
family households	40	0	0	0	40	0	0	19	10	29
Other, non-family										
households	0	0	0	0	0	0	0	0	0	0
Total need by	210	85	50	55	400	45	30	19	14	108
income										

Table 11 - Crowding Information - 1/2

Alternate Data Source Name:

2012-2016 CHAS

Data Source

Comments:

Overcrowding

HUD defines an overcrowded household as one having from 1.01 to 1.50 occupants per room and a severely overcrowded household as one with more than 1.50 occupants per room. This type of condition can be seen in both renter and homeowner households, but it is much more prevalent in renter households. There are over 500 households, mostly renters, that are overcrowded.

		Renter				Ow	ner	
	0-30% AMI	>30- 50% AMI	>50- 80% AMI	Total	0-30% AMI	>30- 50% AMI	>50- 80% AMI	Total
Households with								
Children Present	580	390	180	1,150	95	250	330	675

Table 12 - Crowding Information - 2/2

Alternate Data Source Name:

2012-2016 CHAS

Data Source

Comments:

Describe the number and type of single person households in need of housing assistance.

According to the 2013-2017 ACS 5-Year Estimates 38.7% of occupied housing units in the City are single person households. This equates to approximately 26,109 households. Renters are more likely to live in a single-person household than homeowners. Approximately 54.8% of renter-occupied units are single-person households as compared to 27.8% of owner-occupied households.

Elderly residents who live alone may be in particular need of housing assistance. They are often on a fixed income and need assistance to maintain autonomy. In the City of Meriden, nearly 46% of all households with someone over the age of 65 are single-person households, 3,232 people.

Estimate the number and type of families in need of housing assistance who are disabled or victims of domestic violence, dating violence, sexual assault and stalking.

Disability

In the City of Meriden, there are approximately 7,142 individuals who have a disability. They represent 12% of the population. The disability rate is highest for older residents, which isn't surprising as disabilities become more prevalent as people age. Ambulatory difficulty is the most common disability with 3,516 individuals reporting it.

Victims of Rape and Domestic Violence

According to the FBI's 2017 Uniform Crime Report, in the City of Meriden there were 223 violent crimes in that year. Of these crimes, two were murders, 29 were rapes, 58 were robberies, and 134 were assaults. There were approximately 1,432 property crimes during the same year. Two hundred and seventy-seven were burglary, 980 were larceny, 175 motor vehicle thefts, and 10 arsons.

Of the reported rapes and assaults it is likely that there were significantly more. Residents who are victims of these crimes are often in need of housing support to allow for them to escape from a dangerous situation, particularly when children are involved.

What are the most common housing problems?

Like many communities across the country, cost burdened residents is the most common housing problem. When residents pay over 30% of their income to housing costs they are at an increased risk of homelessness and substandard living conditions. Resources spent on housing become unavailable for transportation, health care, childcare, and education. All these factors reinforce each other creating an economic situation that is difficult to get out of. High housing costs reduce the availability of reliable transportation which prevents access to new economic opportunities which then makes it difficult to earn enough money to cover housing expenses.

Are any populations/household types more affected than others by these problems?

Housing problems tend to be more prevalent in low-income neighborhoods. An analysis of race, ethnicity, income and housing problems is conducted in MA-50.

Describe the characteristics and needs of Low-income individuals and families with children (especially extremely low-income) who are currently housed but are at imminent risk of either residing in shelters or becoming unsheltered 91.205(c)/91.305(c)). Also discuss the needs of formerly homeless families and individuals who are receiving rapid re-housing assistance and are nearing the termination of that assistance

Approximately 41.7% of the renters in the city of Meriden have rental obligations that consume more than 30% of their household income. This presents an unreasonably large burden on such households. Given the consistent increase in rents across the City addressing cost burden requires both a reduction in housing prices and increase in economic opportunities. Homelessness prevention programs that assist at-risk renters before they reach an unresolvable impasse with their landlords needs sufficient funding and the necessary level of promotion so that all know how and when to take advantage of them.

If a jurisdiction provides estimates of the at-risk population(s), it should also include a description of the operational definition of the at-risk group and the methodology used to generate the estimates:

The City of Meriden not provide additional estimates of at-risk populations.

Specify particular housing characteristics that have been linked with instability and an increased risk of homelessness

The factors that contribute to an increased risk of homelessness are as varied as the populations served by the programs available to address them. Lack of sufficient income or the employment stability needed to generate adequate income is a key element. Health issues (both mental and physical) and the lack of education or having job skills that aren't valued or needed by employers can heavily influence the amount of income available to pay for a family's housing. Substance abuse, criminal background, prior evictions, high levels of debt and the loss of benefits (such as housing vouchers or Temporary Assistance for Needy Families (TANF)) can adversely impact the stability of a family's housing situation. Incidences of domestic violence or human trafficking can also greatly diminish one's ability to afford housing, especially when children are involved.

Discussion

N/A

NA-15 Disproportionately Greater Need: Housing Problems – 91.205 (b)(2)

Assess the need of any racial or ethnic group that has disproportionately greater need in comparison to the needs of that category of need as a whole.

Introduction

This section compares the existence of housing problems amongst racial groups against that of the jurisdiction as a whole in an effort to determine if any group(s) share a disproportionate burden of the area's housing problems. For this purpose, HUD guidelines deem a disproportionately greater need exists when persons of a particular racial or ethnic group experiences housing problems at a rate of at least 10 percentage points higher than the jurisdiction as a whole.

The following series of tables looks at the existence of housing problems amongst different racial and ethnic groups across the 0%-30%, 30%-50%, 50%-80%, and 80%-100% AMI cohorts.

0%-30% of Area Median Income

Housing Problems	Has one or more of four housing problems	Has none of the four housing problems	Household has no/negative income, but none of the other housing problems
Jurisdiction as a whole	2,980	465	260
White	1,445	240	95
Black / African American	345	25	45
Asian	0	0	0
American Indian, Alaska Native	0	0	0
Pacific Islander	0	0	0
Hispanic	1,115	195	125
0	0	0	0

Table 13 - Disproportionally Greater Need 0 - 30% AMI

Alternate Data Source Name:

2012-2016 CHAS

Data Source Comments:

1. Lacks complete kitchen facilities, 2. Lacks complete plumbing facilities, 3. More than one person per room, 4.Cost Burden greater than 30%

^{*}The four housing problems are:

30%-50% of Area Median Income

Housing Problems	Has one or more of four housing problems	Has none of the four housing problems	Household has no/negative income, but none of the other housing problems
Jurisdiction as a whole	3,180	1,005	0
White	1,640	540	0
Black / African American	510	85	0
Asian	45	0	0
American Indian, Alaska Native	0	4	0
Pacific Islander	0	0	0
Hispanic	895	380	0
0	0	0	0

Table 14 - Disproportionally Greater Need 30 - 50% AMI

Alternate Data Source Name:

2012-2016 CHAS

Data Source Comments:

1. Lacks complete kitchen facilities, 2. Lacks complete plumbing facilities, 3. More than one person per room, 4.Cost Burden greater than 30%

50%-80% of Area Median Income

Housing Problems	Has one or more of four housing problems	Has none of the four housing problems	Household has no/negative income, but none of the other housing problems
Jurisdiction as a whole	1,885	2,750	0
White	1,380	1,815	0
Black / African American	80	120	0
Asian	45	74	0
American Indian, Alaska Native	0	0	0
Pacific Islander	0	0	0
Hispanic	340	710	0
0	0	0	0

Table 15 - Disproportionally Greater Need 50 - 80% AMI

Alternate Data Source Name:

2012-2016 CHAS

Data Source Comments:

^{*}The four housing problems are:

^{*}The four housing problems are:

1. Lacks complete kitchen facilities, 2. Lacks complete plumbing facilities, 3. More than one person per room, 4.Cost Burden greater than 30%

80%-100% of Area Median Income

Housing Problems	Has one or more of four housing problems	Has none of the four housing problems	Household has no/negative income, but none of the other housing problems
Jurisdiction as a whole	710	2,210	0
White	510	1,445	0
Black / African American	49	315	0
Asian	0	10	0
American Indian, Alaska Native	0	0	0
Pacific Islander	0	0	0
Hispanic	145	415	0
0	0	0	0

Table 16 - Disproportionally Greater Need 80 - 100% AMI

Alternate Data Source Name:

2012-2016 CHAS

Data Source Comments:

1. Lacks complete kitchen facilities, 2. Lacks complete plumbing facilities, 3. More than one person per room, 4.Cost Burden greater than 30%

Discussion

Extremely Low-Income Households

Citywide, approximately 86.5% of residents in this income group have a housing problem. There are no racial or ethnic groups who are disproportionately impacted by housing problems.

Very Low-Income Households

Very low-income households are less likely to have a housing problem with 76%. However, there is one group who is disproportionately impacted. According to CHAS data 100% of Asian households in this group have a housing problem. However, this group is very small, only 45 households.

Low Income Households

Approximately 40.7% of households in this group have a housing problem. Again, there are no racial or ethnic groups disproportionately impacted.

^{*}The four housing problems are:

<u>Moderate Income Households</u>

Within the City only 24.3% of households in this group have a housing problem. There are no racial or ethnic groups disproportionately impacted.

NA-20 Disproportionately Greater Need: Severe Housing Problems – 91.205 (b)(2)

Assess the need of any racial or ethnic group that has disproportionately greater need in comparison to the needs of that category of need as a whole.

Introduction

This section compares the existence of severe housing problems amongst racial groups against that of the jurisdiction as a whole in an effort to determine if any group(s) share a disproportionate burden of the area's housing problems. For this purpose, HUD guidelines deem a disproportionately greater need exists when persons of a particular racial or ethnic group experiences housing problems at a rate of at least 10 percentage points higher than the jurisdiction as a whole.

The following series of tables looks at the existence of housing problems amongst different racial and ethnic groups across the 0%-30%, 30%-50%, 50%-80%, and 80%-100% AMI cohorts.

0%-30% of Area Median Income

Severe Housing Problems*	Has one or more of four housing problems	Has none of the four housing problems	Household has no/negative income, but none of the other housing problems
Jurisdiction as a whole	2,405	1,035	260
White	1,155	535	95
Black / African American	260	110	45
Asian	0	0	0
American Indian, Alaska Native	0	0	0
Pacific Islander	0	0	0
Hispanic	940	370	125
0	0	0	0

Table 17 - Severe Housing Problems 0 - 30% AMI

Alternate Data Source Name:

2012-2016 CHAS

Data Source Comments:

^{*}The four severe housing problems are:

^{1.} Lacks complete kitchen facilities, 2. Lacks complete plumbing facilities, 3. More than 1.5 persons per room, 4.Cost Burden over 50%

30%-50% of Area Median Income

Severe Housing Problems*	Has one or more of four housing problems	Has none of the four housing problems	Household has no/negative income, but none of the other housing problems
Jurisdiction as a whole	1,115	3,070	0
White	585	1,585	0
Black / African American	195	400	0
Asian	20	25	0
American Indian, Alaska Native	0	4	0
Pacific Islander	0	0	0
Hispanic	320	955	0
Other	0	0	0

Table 18 – Severe Housing Problems 30 - 50% AMI

Alternate Data Source Name:

2012-2016 CHAS

Data Source Comments:

50%-80% of Area Median Income

Severe Housing Problems*	Has one or more of four housing problems	Has none of the four housing problems	Household has no/negative income, but none of the other housing problems
Jurisdiction as a whole	315	4,315	0
White	275	2,920	0
Black / African American	10	195	0
Asian	10	110	0
American Indian, Alaska Native	0	0	0
Pacific Islander	0	0	0
Hispanic	14	1,035	0
Other	0	0	0

Table 19 – Severe Housing Problems 50 - 80% AMI

Alternate Data Source Name:

2012-2016 CHAS

Data Source Comments:

^{*}The four severe housing problems are:

^{1.} Lacks complete kitchen facilities, 2. Lacks complete plumbing facilities, 3. More than 1.5 persons per room, 4.Cost Burden over 50%

^{*}The four severe housing problems are:

1. Lacks complete kitchen facilities, 2. Lacks complete plumbing facilities, 3. More than 1.5 persons per room, 4.Cost Burden over 50%

80%-100% of Area Median Income

Severe Housing Problems*	Has one or more of four housing problems	Has none of the four housing problems	Household has no/negative income, but none of the other housing problems
Jurisdiction as a whole	145	2,775	0
White	115	1,845	0
Black / African American	4	355	0
Asian	0	10	0
American Indian, Alaska Native	0	0	0
Pacific Islander	0	0	0
Hispanic	25	535	0
Other	0	0	0

Table 20 – Severe Housing Problems 80 - 100% AMI

Alternate Data Source Name:

2012-2016 CHAS

Data Source Comments:

1. Lacks complete kitchen facilities, 2. Lacks complete plumbing facilities, 3. More than 1.5 persons per room, 4.Cost Burden over 50%

Discussion

Extremely Low-Income Households

Approximately 69.9% of households in this income group have a severe housing problem. There are no racial or ethnic groups disproportionately impacted.

Very Low-Income Households

Residents in this income group are significantly less likely to have a severe housing problem, only 26.6%. One racial group, Asian households, report severe housing problems at a disproportionate rate, 44.4%.

Low Income Households

Only 6.8% of low income households report a severe housing problem. There are no racial or ethnic groups disproportionately impacted by severe housing problems.

^{*}The four severe housing problems are:

<u>Moderate Income Households</u>

Only 5.0% of households in this category have a severe housing problem. No racial or ethnic groups are disproportionately impacted.

NA-25 Disproportionately Greater Need: Housing Cost Burdens – 91.205 (b)(2)

Assess the need of any racial or ethnic group that has disproportionately greater need in comparison to the needs of that category of need as a whole.

Introduction:

HUD defines a disproportionately greater need - housing cost burden when the members of a racial or ethnic group at a given income level experience a housing cost burdens at a greater rate (10% or more) than the income level as a whole. Households who pay more than 30% of their income for housing are considered cost burdened. Households paying more than 50% of their income are considered severely cost burdened.

Housing Cost Burden

Housing Cost Burden	<=30%	30-50%	>50%	No / negative income (not computed)
Jurisdiction as a whole	15,555	5,185	3,655	270
White	11,230	3,150	2,025	95
Black / African American	1,200	560	465	45
Asian	275	80	0	0
American Indian, Alaska				
Native	14	0	0	0
Pacific Islander	0	0	0	0
Hispanic	2,750	1,245	1,120	135

Table 21 - Greater Need: Housing Cost Burdens AMI

Alternate Data Source Name:

2012-2016 CHAS

Data Source Comments:

Discussion:

Within the City, approximately 21.3% of all households are cost burdened and pay between 30% and 50% of their income to housing expenses. There are no racial or ethnic groups reporting a disproportionate cost burden rate.

Extreme cost burden is less common with 15.0% of households in the jurisdiction reporting it. Again, there are no groups disproportionately impacted.

NA-30 Disproportionately Greater Need: Discussion – 91.205(b)(2)

Are there any Income categories in which a racial or ethnic group has disproportionately greater need than the needs of that income category as a whole?

Overall, there are no groups that stand out with disproportionately greater needs. Very low income Asian households report disproportionately greater housing problems and severe housing problems but the population is very small.

If they have needs not identified above, what are those needs?

There were no additional needs identified.

Are any of those racial or ethnic groups located in specific areas or neighborhoods in your community?

The relationship between racial and ethnic groups with specific neighborhoods and low-income areas is discussed in MA-50.

NA-35 Public Housing – 91.205(b)

Introduction

Public housing was established to provide decent and safe rental housing for eligible low- and moderate-income families, the elderly, and persons with disabilities. Public housing includes federally subsidized, affordable housing that is owned and operated by the public housing authorities. In New Haven County, nine of the eleven municipalities operate public housing programs.

Totals in Use

				Program Type					
	Certificate	Mod-	Public	Vouchers					
		Rehab Housing		Total	Project -	Tenant -	Speci	al Purpose Vo	ucher
					based	based	Veterans Affairs Supportive Housing	Family Unification Program	Disabled *
# of units vouchers in use	0	0	339	735	11	713	0	0	0

Table 22 - Public Housing by Program Type

Data Source: PIC (PIH Information Center)

Characteristics of Residents

	Program Type												
	Certificate	Mod-	Public	Vouchers	- · ·	1	Toward Consid Rows						
		Rehab	Housing	Total	Project - based	Tenant - based	Veterans Affairs Supportive Housing	ose Voucher Family Unification Program					
Average Annual Income	0	0	9,807	14,379	16,289	13,989	0	0					

^{*}includes Non-Elderly Disabled, Mainstream One-Year, Mainstream Five-year, and Nursing Home Transition

			Progra	т Туре					
	Certificate	Mod-	Public	Vouchers					
		Rehab	Housing	Total	Project -	Tenant -	Special Purpose Voucher		
					based	based	Veterans Affairs Supportive Housing	Family Unification Program	
Average length of stay	0	0	5	5	0	5	0	0	
Average Household size	0	0	1	2	3	2	0	0	
# Homeless at admission	0	0	0	0	0	0	0	0	
# of Elderly Program Participants									
(>62)	0	0	96	101	0	101	0	0	
# of Disabled Families	0	0	135	199	5	194	0	0	
# of Families requesting accessibility									
features	0	0	339	735	11	713	0	0	
# of HIV/AIDS program participants	0	0	0	0	0	0	0	0	
# of DV victims	0	0	0	0	0	0	0	0	

Table 23 – Characteristics of Public Housing Residents by Program Type

Data Source: PIC (PIH Information Center)

Race of Residents

			ſ	Program Type					
Race	Certificate	Mod-	Public	Vouchers					
		Rehab	Housing	Total	Project -	Tenant -	Speci	al Purpose Vo	ucher
				based		based	Veterans Affairs Supportive Housing	Family Unification Program	Disabled *
White	0	0	300	610	10	591	0	0	0
Black/African American	0	0	39	121	1	118	0	0	0

			ı	Program Type					
Race	Certificate	Mod-	Public	Vouchers					
		Rehab	Housing	Total Project -		Tenant -	Speci	al Purpose Vo	ucher
					based	based	Veterans Affairs Supportive Housing	Family Unification Program	Disabled *
Asian	0	0	0	2	0	2	0	0	0
American Indian/Alaska									
Native	0	0	0	0	0	0	0	0	0
Pacific Islander	0	0	0	2	0	2	0	0	0
Other	0	0	0	0	0	0	0	0	0

*includes Non-Elderly Disabled, Mainstream One-Year, Mainstream Five-year, and Nursing Home Transition

Table 24 – Race of Public Housing Residents by Program Type

Data Source: PIC (PIH Information Center)

Ethnicity of Residents

				Program Type					
Ethnicity Certificate Mod-		Mod-	Public	Vouchers					
		Rehab	Housing	Total Project - Tenant -		Tenant -	Speci	al Purpose Vo	ucher
					based	based	Veterans Affairs Supportive Housing	Family Unification Program	Disabled *
Hispanic	0	0	236	428	5	417	0	0	O
Not Hispanic	0	0	103	307	6	296	0	0	C

*includes Non-Elderly Disabled, Mainstream One-Year, Mainstream Five-year, and Nursing Home Transition

Table 25 – Ethnicity of Public Housing Residents by Program Type

Data Source: PIC (PIH Information Center)

Section 504 Needs Assessment: Describe the needs of public housing tenants and applicants on the waiting list for accessible units:

The Section 8 Rental Voucher Program provides rent subsidies for income-eligible families, funded by HUD. The MHA generally pays the landlord the difference between 30 percent of household income and the MHA determined payment standard – about 80 to 100 percent of the fair market rent (FMR). Waiting lists indicate a strong demand for rental assistance and the Housing Authority continues to maximize its subsidy programs and apply for new vouchers when available. The Housing Authority has utilized 100% of its allocated vouchers to address affordable housing needs.

Most immediate needs of residents of Public Housing and Housing Choice voucher holders

Affordable housing is the most immediate need for residents of public housing and housing choice vouchers. Cost burden continues to be the most prevalent problem for residents of Meriden. Of particular need is affordable owner-occupied housing. Lower income households not only have difficulty paying their current housing costs they generally lack any ability to save up for a down payment on a home of their own.

How do these needs compare to the housing needs of the population at large

These needs are similar for the population at large. Addressing affordable housing is the most important housing issue facing the City's population.

Discussion

N/A

NA-40 Homeless Needs Assessment – 91.205(c)

Introduction:

Homelessness is a particularly troublesome and complex issue that most communities across the United States must address. A major reason that homelessness is difficult to address is that it has many causes with overlapping and interrelated variables. The cause of any single person's homelessness often lies, not in a single factor, but at the convergence of many events and conditions. From one perspective, homelessness is an economic problem caused by unemployment, lack of affordable housing options, or poverty. From another perspective, homelessness is a health issue because many homeless persons struggle with mental illness, physical disabilities, HIV/AIDS, substance abuse, or a combination of those health factors. A third perspective is to view homelessness as a social problem with factors such as domestic violence, educational attainment, and race lying at the root. In reality, homelessness can be caused by all of these issues and they are often interrelated. Due to this complexity, addressing homelessness requires a collaborative and community-based approach.

The Stewart B. McKinney Homeless Assistance Act defines the "homeless" or "homeless individual" or "homeless person" as an individual who lacks a fixed, regular, and adequate night-time residence; and who has a primary night-time residence that is:

- A supervised publicly or privately-operated shelter designed to provide temporary living accommodations (including welfare hotels, congregate shelters, and transitional housing for the mentally ill);
- An institution that provides a temporary residence for individuals intended to be institutionalized; or
- A public or private place not designed for, or ordinarily used as, a regular sleeping accommodation for human beings

The homeless data below is from the Balance of State Continuum of Care 2018 PIT Count.

Homeless Needs Assessment

Population	Estimate the # of persons experiencing homelessness on a given night		Estimate the # experiencing homelessness each year	Estimate the # becoming homeless each year	Estimate the # exiting homelessness each year	Estimate the # of days persons experience homelessness
	Sheltered	Unsheltered				
Persons in Households with Adult(s)						
and Child(ren)	1,387	0	0	0	0	0
Persons in Households with Only						
Children	0	2	0	0	0	0
Persons in Households with Only						
Adults	1,349	497	0	0	0	0
Chronically Homeless Individuals	168	497	0	0	0	0
Chronically Homeless Families	27	0	0	0	0	0
Veterans	147	12	0	0	0	0
Unaccompanied Child	87	47	0	0	0	0
Persons with HIV	22	4	0	0	0	0

Table 26 - Homeless Needs Assessment

Data Source Comments: Balance of State Continuum of Care 2018 PIT Count

Indicate if the homeless population is: Has No Rural Homeless

If data is not available for the categories "number of persons becoming and exiting homelessness each year," and "number of days that persons experience homelessness," describe these categories for each homeless population type (including chronically homeless individuals and families, families with children, veterans and their families, and unaccompanied youth):

Individuals Experiencing Chronic Homelessness: Within the Balance of State Continuum of Care there were 262 individuals who reported dealing with Chronic Homelessness during the 2018 PIT Count. Of these, there were 195 in emergency shelters and 94 unsheltered.

Families Experiencing Chronic Homelessness: There are significantly fewer families experiencing Chronic Homelessness than individuals. Twenty-seven families reported facing chronic homelessness, all of which are in emergency shelters.

Families with Children: Overall, there are 1,387 families facing homelessness that were reported in the 2018 PIT Count. All of these families were sheltered, 1,222 in emergency shelters and 165 in transitional housing.

Veterans: In most of the country veterans have a higher rate of facing homelessness than non-veterans. In the Balance of State Continuum of Care there were 149 individuals who reported being veterans. Most of them (137) are sheltered and 12 are sheltered.

Unaccompanied Youth: There are very few unaccompanied youth reported in the continuum. Only two, both of which were unsheltered.

Nature and Extent of Homelessness: (Optional)

Race:	Sheltered:		Unsheltered (optional)	
White		1,493		321
Black or African American		983		154
Asian		9		4
American Indian or Alaska				
Native		81		6
Pacific Islander		6		9
Ethnicity:	Sheltered:		Unsheltered (optional)	
Hispanic		925		135
Not Hispanic		1,881		364

Data Source Comments:

Balance of State Continuum of Care 2018 PIT Count. Above table does not allow for including individuals who are multi-racial. Those in that population are identified below.

Estimate the number and type of families in need of housing assistance for families with children and the families of veterans.

Table Note: In the Balance of State Continuum of Care there were 169 multi-racial individuals, 5 unsheltered and 164 sheltered.

See question above.

Describe the Nature and Extent of Homelessness by Racial and Ethnic Group.

In the CoC, over 35% of the individuals experiencing homelessness are Black or African American and 33% are Hispanic.

Describe the Nature and Extent of Unsheltered and Sheltered Homelessness.

Overall, approximately 84.6% of residents experiencing homelessness are sheltered. The unsheltered population is primarily made up of households without children, over the age of 24, and white.

Discussion:

N/A

NA-45 Non-Homeless Special Needs Assessment - 91.205 (b,d) Introduction:

There are four primary groups with non-homeless special needs in the jurisdiction. They are the elderly and frail elderly, those with HIV/AIDS and their families, those with alcohol and/or drug addiction, and individuals with mental or physical disabilities. This section will explain who they are, what their needs are, and how the City is accommodating or should accommodate these needs.

Describe the characteristics of special needs populations in your community:

Elderly: The elderly population faces increased challenges and providing decent, affordable housing is incredibly important. It is medically beneficial and emotionally comforting for this population to remain in a familiar setting and, as a result, strong emphasis is placed on the elderly maintaining a lifestyle that is as independent as possible. Unfortunately, the elderly population is often on a limited income and/or has a disability, which puts financial pressure on them that reduces independence. As prices throughout the community inflate, the elderly population generally lacks the ability to increase their income to match.

According to the most recent data available, there are approximately 13,881 residents over the age of 60 in the City, making up 23% of the population. Approximately 2,275 residents over the age of 60 have a disability, or 16.4%, and approximately 707 (5.1%) are below the poverty level. Elderly residents are much more likely to live in owner-occupied residences than renter-occupied residences, 63.9% and 30.7%, respectively. Nearly 40% of elderly residents are cost burdened.

HIV/AIDS: See discussion below.

Alcohol and Drug Addiction: Gathering accurate data about alcohol and drug addiction within a community is difficult. Addiction often goes unrecognized because people don't seek help due to fear of criminal charges and/or the social stigma associated with addiction and other medical issues. Often only when someone overdoses, gets arrested, or seeks treatment are they counted in statistics.

In the last two quarters of 2018 there were 698 cases of suspected opioid overdose in New Haven County. The County had the second highest rate in quarter 3 (43.8) and the third highest in quarter 4 (37.3). Between 2012 and 2018 there were 145 drug related accidental deaths, the majority of which were White, non-Hispanic (78%) and male (65%).

Disability: There are 7,142 people in the City who have a disability, which is 12.0% of the population. Unsurprisingly, disability is correlated with age and older residents are more likely to have one or more disabilities. Approximately 52% of residents over the age of 75 have a disability, which is much higher

than the disability rate of those between 35 and 64 (11.3%). Ambulatory difficulty is the most common disability and independent living difficulty is the second most common disability.

What are the housing and supportive service needs of these populations and how are these needs determined?

Elderly: Providing secure, safe, affordable, and stable housing for the elderly population is vitally important for this population. There are many factors that contribute to a healthy environment for the elderly including, but not limited to, access to health care, shopping, and social networks. A robust public transportation network is incredibly beneficial to assisting the elderly remain active and independent. Additionally, elderly resident's homes may need modifications to assist with any disabilities that may develop as a result of aging.

HIV/AIDS:See discussion below.

Alcohol and Drug Addiction: Individuals with substance abuse problems need a strong network in order to stay healthy and sober. Their housing needs include sober living environments, support for employment, access to health facilities, and easy access to family and friend networks. Additionally, detoxification facilities are necessary when addiction is first recognized.

Disability: Individuals with disabilities encompass a wide range of skill levels and abilities. Therefore, they have many of the same issues as the general population with the added needs that are unique to their capabilities. Individuals with disabilities usually have a fixed income and have limited housing options. The individuals who have more independent skills tend to utilize subsidized housing options. Individuals requiring more support find residences in the public welfare funded community homes either sharing settings or privately-owned personal care settings. Many individuals continue to reside with parents and families throughout adulthood. Regardless of the housing situation, a common thread is the need for continuous support services dependent of the level of capabilities.

Discuss the size and characteristics of the population with HIV/AIDS and their families within the Eligible Metropolitan Statistical Area:

The City of Meriden is located in New Haven County and reports with the County on the Department of Public Health HIV Surveillance Program. In 2017, the most recent year available, there were 32 HIV diagnosis. Nearly 85% of these diagnoses were men and Black or African Americans made up 62.5%. The most common transmission categories is male-to-male sexual contact with 62.5% and heterosexual contact with 25.0%. Overall the diagnosis rate has decreased substantially from 2002 when there were 101 diagnosis.

Discussion:

N/A

NA-50 Non-Housing Community Development Needs – 91.215 (f)

Describe the jurisdiction's need for Public Facilities:

The city identified the need for the expansion and improvement of public facilties. This need is supported in the strategic plan with the goal:

1C Improve Access to Public Facilities

In this goal, the city will expand and improve access to public facilities through development activities for LMI persons and households and for special needs population (elderly, persons with a disability, victims of domestic abuse, etc.). Public facilities may include neighborhood facilities, community centers and parks and recreation facilities.

How were these needs determined?

Through community participation and consultation of local stakeholder partners and organizations the need to Improve Access to Public Facilities was identified. Adequate access to public facilities is essential to addressing the needs of the LMI population, including the homeless, elderly and disabled. Public facility improvements include neighborhood/community centers and parks and rec centers in LMI areas.

Describe the jurisdiction's need for Public Improvements:

The city identified the need for the expansion and improvement of public infrastructure. This need is supported in the strategic plan with the goals:

1A Expand Public Infrastructure

1B Improve Public Infrastructure Capacity

For these goals, the city will expand and improve public infrastructure through development activities for LMI persons and households. Activities can include adding ADA compliance for curb ramps and sidewalks and roadway expansion projects.

How were these needs determined?

Through community participation and consultation of local stakeholder partners and organizations the need to Expand & Improve Public Infrastructure was identified. Adequate public facilities and infrastructure improvements are essential to addressing the needs of the LMI population, including the homeless, elderly and disabled. Public Infrastructure improvements include improved road infrastructure and the installation of ADA curb cuts and sidewalks for safety in LMI areas.

Describe the jurisdiction's need for Public Services:

The city identified the need for vital public services that help assist LMI households and the special needs population. This need is supported in the strategic plan with the goals:

3A Provide Supportive Services for Special Needs Populations

3B Provide Vital Services for Low-to-Mod Income Households

For these goals, the city will provide supportive services for low income and special needs populations. Public services will target LMI citizens and may include services to address homelessness, persons with physical and mental health disabilities, the elderly, and the youth. Services may also include recreational programs for special needs populations, and education and health programs for special needs households.

How were these needs determined?

Through community participation and consultation of local stakeholder partners and organizations the need for Public Services for LMI and Special Needs was identified. Public Services offered by the city and partner non-profit organizations provide for vital and essential services for LMI households and families throughout the jurisdiction. Public services will also help to enhance education and improve living situations of LMI individuals and households in the jurisdiction.

Housing Market Analysis

MA-05 Overview

Housing Market Analysis Overview:

The previous section provided the demographic information that is necessary to complete a comprehensive Market Analysis. Using the previously gathered data this section will begin looking closely at the housing market. A number of important indicators including trends in available types of housing, prices, age, and tenure will be analyzed to help determine the best use of grant funds by the City of Meriden.

Additionally, this section includes factors that are not directly related to the supply and demand for housing in the City. These factors include:

- Public Housing
- Homeless Services
- Special Needs Facilities
- Community Development
- Employment

Finally, this section will conclude with a discussion of the overall needs for the community and transition into the 5-Year Strategic Plan.

MA-10 Number of Housing Units - 91.210(a)&(b)(2)

Introduction

This section examines the composition of the City's housing stock in terms of housing type and tenure. As noted in the Needs Assessment, simply having enough units for each household is not sufficient to meet demand. A variety of housing units must be available in a range of sizes and prices, for both homeowners and renters, in order to provide housing for all the City's residents.

All residential properties by number of units

Property Type	Number	%
1-unit detached structure	14,989	49%
1-unit, attached structure	1,184	4%
2-4 units	7,372	24%
5-19 units	3,350	11%
20 or more units	3,430	11%
Mobile Home, boat, RV, van, etc	86	0%
Total	30,411	100%

Table 27 - Residential Properties by Unit Number

Alternate Data Source Name: 2013-2017 ACS 5-Yr Estimates Data Source Comments:

Residential Properties by Number of Units

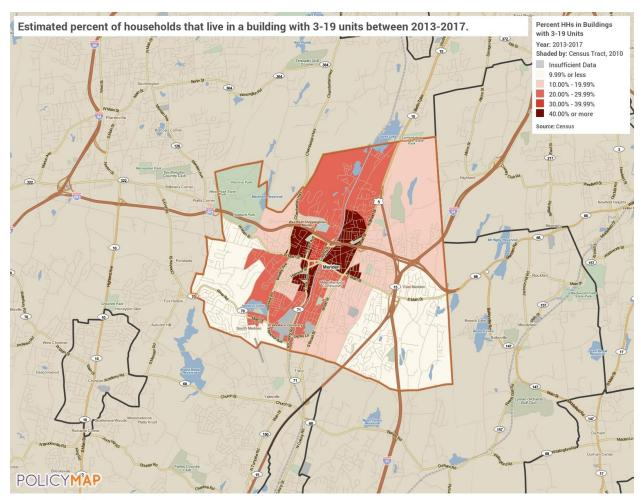
The table above breaks down the City's housing stock by the number of units in each structure and by structure type. Traditional single-family, detached homes are the most common, accounting for nearly 50% of all housing units. Locations with a few units (2-4 units) account for 24.3% of all housing units in the City and multifamily developments (5 or more) account for 22.6%.

Source: 2013-2017 American Community Survey 5-Year Estimates

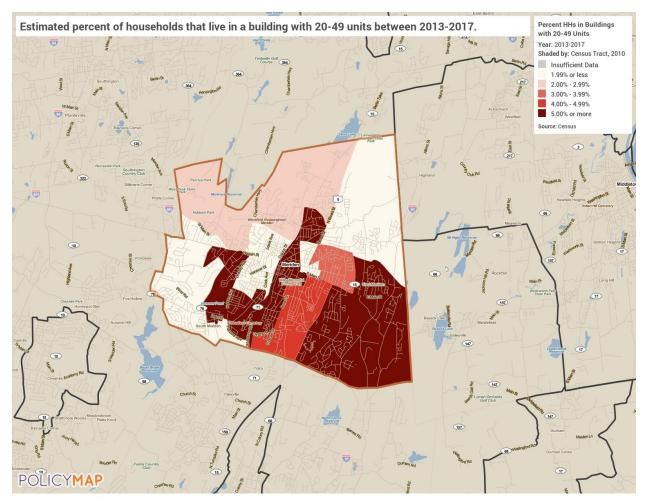
Multifamily Development Distribution

The maps below display the distribution of small, medium and large multifamily developments in the jurisdiction. Small multifamily units are buildings with 3-19 units and are most common in the downtown areas. Medium and large multifamily buildings, are less concentrated downtown, but represent a relatively small portion of the housing supply.

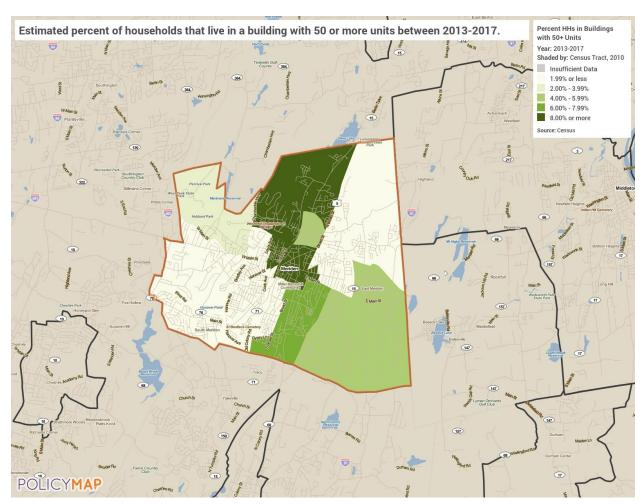
Source: 2013-2017 American Community Survey 5-Year Estimates



Small Multifamily Developments



Medium Multifamily Developments



Large Multifamily Developments

Unit Size by Tenure

	Own	Owners		ters
	Number	%	Number	%
No bedroom	87	0%	936	9%
1 bedroom	605	4%	7,627	75%
2 bedrooms	8,423	55%	8,153	80%
3 or more bedrooms	21,246	140%	3,692	36%
Total	30,361	199%	20,408	200%

Table 28 - Unit Size by Tenure

Alternate Data Source Name: 2013-2017 ACS 5-Yr Estimates Data Source Comments:

Unit Size by Tenure

The size of available units in the City differs considerably for owners and renters. Renter occupied units are much more likely to be smaller, over 80% of the units have 2 bedrooms or less. Owner-occupied units, on the other hand, are considerably larger. Nearly 70% of the units have 3 or more bedrooms.

Source: 2013-2017 American Community Survey 5-Year Estimates

Describe the number and targeting (income level/type of family served) of units assisted with federal, state, and local programs.

In the next 5 years of the Consolidated Plan, the City estimates it will assist LMI families with these housing activities:

CDBG:

Homeowner Housing Rehabilitated: 25 Household Housing Unit

Homeowner Housing Added: 20 Household Housing Unit

Direct Financial Assistance to Homebuyers: 40 Households Assisted

Provide an assessment of units expected to be lost from the affordable housing inventory for any reason, such as expiration of Section 8 contracts.

There are currently 10 properties with Section 8 contracts in the City of Meriden. Prior to the end of the time period covered by this plan there are two contracts that may expire. These two developments include 224 units. The units are all relatively small, there are 198 1-bedroom units and 26 2-bedroom units at risk of being lost due to expiring contracts.

Does the availability of housing units meet the needs of the population?

No, there is a lack of decent affordable units throughout the jurisdiction. From a quantitative standpoint, there may be ample units in to house the population. However, high home values and rents result in much of the housing stock being out of the affordable range for large portions of the population. Nearly 9,000 households are cost burdened, meaning they lack affordable housing. There is also a lack of small owner-occupied units that would be more affordable for new homeowners, nearly 70% of owner households have 3 bedrooms or more. Rental households have the opposite problem, there is a lack of large rental households, only 15.4% of rental units have more than two bedrooms.

Describe the need for specific types of housing:

Currently, the City has a need for affordable housing options and housing variety within the owner-occupied and renter-occupied market. In particular, there is a lack of smaller units available for residents who may not need 3 or more bedrooms in a starter home and renters who may need larger units with more than 2 bedrooms.

Discussion

N/A

MA-15 Housing Market Analysis: Cost of Housing - 91.210(a)

Introduction

The following section examines the cost of housing for both homeowners and renters within the City of Meriden. A review is made of current home values and rents as well as the recent changes in home values and rents. Finally, a closer look is given to the affordability of the existing housing stock for the residents of the jurisdiction.

Cost of Housing

	Base Year: 2000	Most Recent Year: 2017	% Change
Median Home Value	119,000	173,000	45%
Median Contract Rent	618	978	58%

Table 29 - Cost of Housing

Alternate Data Source Name: 2000 Census, 2013-2017 ACS Data Source Comments:

Rent Paid	Number	%
Less than \$500	841	18.1%
\$500-999	4,345	62.6%
\$1,000-1,499	3,776	15.9%
\$1,500-1,999	693	2.4%
\$2,000 or more	101	0.9%
Total	9,756	100.0%

Table 30 - Rent Paid

Alternate Data Source Name: 2013-2017 ACS 5-Yr Estimates Data Source Comments:

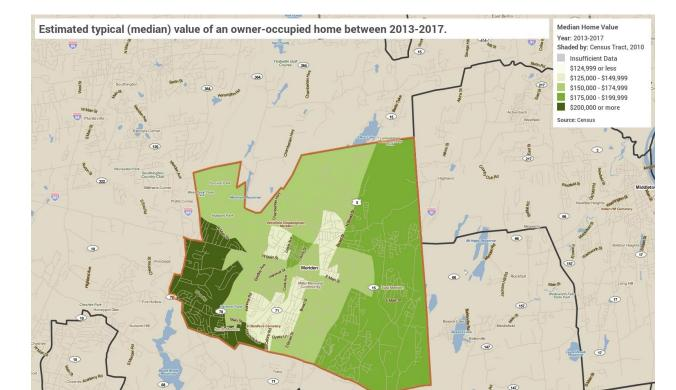
Housing Costs

Housing value and rents have increased substantially in the City since 2000. The reported average home value has increased by over 45%. This is substantial growth but when inflation is taken into account the home value has remained relatively stable. According to the Bureau of Labor Statistics, a home valued at \$119,000 in 2000 has the same value as a \$171,196 home in 2017. However, this is not necessarily representative of what a potential homeowner in the City would actually pay for the property. In Meriden, the median sales price was \$134,900 in 2017. This shows that the value of homes in the City may be greater than what new home owners are capable of paying.

Rents have increased in the City by nearly 60%. When inflation is taken into account, the growth in median rent is only 10% but low income households continue to face significant cost burdens. As noted in NA-10, changes in the median household income has lead to a decrease in purchasing power. The

table above breaks out the rent paid by price cohorts in the City. Later in this section, the report examines rental rates as a percentage of household income to determine the affordability of rental housing.

The map below shows the median home value by census tract throughout the City. In general, home values appear to be higher outside of the downtown area. The tract in the southwest has the highest Median Home Value at over \$200,000. This tract directly borders one of the lowest value tracts where the median home is less than \$125,000.



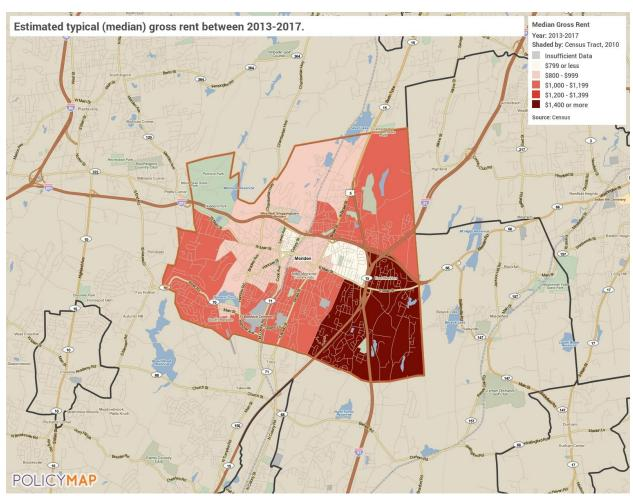
Source: 2013-2017 American Community Survey 5-Year Estimates

Median Home Value Median Rent

POLICYMAP

The map below displays the median rent by census tract. The highest median rents are found in the southeast tract of the City where the rent is, on average, more than \$1,400. The tracts with the lowest median rent report less than \$800 per unit.

Source: 2013-2017 American Community Survey 5-Year Estimates



Median Rent

Housing Affordability

% Units affordable to Households	Renter	Owner
earning		
30% HAMFI	980	No Data
50% HAMFI	4,490	1,320
80% HAMFI	8,195	4,490
100% HAMFI	No Data	6,775
Total	13,665	12,585

Table 31 - Housing Affordability

Data Source: 2011-2015 CHAS

Housing Affordability

In general, there are less units available to lower income households than higher income households, particularly for homeowner households. There are less than 5,500 units affordable for renter households and 1,320 units affordable for homeowners at 50% HAMFI or lower.

Monthly Rent

Monthly Rent (\$)	Efficiency (no bedroom)	1 Bedroom	2 Bedroom	3 Bedroom	4 Bedroom
Fair Market Rent	1,042	1,162	1,407	1,775	2,008
High HOME Rent	1,049	1,163	1,403	1,672	1,845
Low HOME Rent	883	946	1,136	1,311	1,463

Table 32 – Monthly Rent

Alternate Data Source Name: HUD 2019 FMR and HOME Rents Data Source Comments:

HUD FMR and HOME Rent Limit

Fair Market Rents (FMRs) are set by HUD and used to determine payment standard amounts for HUD Programs. HUD annually estimates FMRs for the Office of Management and Budget (OMB) defined metropolitan areas, some HUD defined subdivisions of OMB metropolitan areas and each nonmetropolitan county.

HOME Rents Limits are based on FMRs published by HUD. HOME Rent Limits are the maximum amount that may be charged for rent in HOME-assisted rental units and are applicable to new HOME leases.

Median Household Income	Number of Households	Affordable Rent Rate	Rental Units Available	Affordable Home Value	Owner Units Available	Total Units	Difference
Less than \$25,000	3,943	Less than \$625	1,675	Less than \$75,000	900	2,575	-1,368
\$25,000 to \$49,999	7,206	\$625 to \$1,250	6,248	\$75,000 to \$150,000	3,765	10,013	2,807
\$50,000 to \$74,999	5,718	\$1,250 to \$1,875	1,559	\$150,000 to \$225,000	6,593	8,152	2,434
\$75,000 to \$99,999	3,446	\$1,875 to \$2,500	202	\$225,000 to \$300,000	3,181	3,383	-63
\$100,000 or More	5,848	\$2,500 or More	72	\$300,000 or More	1,146	1,218	-4,630

Units Affordable

Is there sufficient housing for households at all income levels?

No, there is not. In the City of Meriden, the FMR for a two-bedroom apartment is \$1,407. In order to afford this level of rent and utilities without paying more than 30% of income on housing, a household must earn approximately \$4,700 monthly or \$56,400 annually. Assuming a 40-hour work week, 52

weeks per year, this translates into a minimum "Affordable Housing Wage" of \$27.11/hour. There are approximately 11,000 households that cannot afford the FMR.

Residents who make less than \$25,000 annually have the greatest difficulty finding affordable housing. According to the data there are 1,368 fewer units available than needed. However, the situation is worse than that. When possible, households will work to minimize their costs and those with higher incomes can acquire units that are below their maximum affordability.

See table Units Affordable above.

How is affordability of housing likely to change considering changes to home values and/or rents?

As noted in the above analysis, from 2000 to 2017, median home values and rents both increased. The continued high price of both owner-occupied and rental housing reduces the ability of low-income households to find affordable housing. In addition, there are a high number of owner-occupied and renter-occupied households that are cost burdened. If housing unit construction and rehabilitation cannot keep up with those that go off the market, then the affordable housing issue will continue to worsen.

How do HOME rents / Fair Market Rent compare to Area Median Rent? How might this impact your strategy to produce or preserve affordable housing?

The median contract rent in Meriden is \$978. That level of rent is below the Fair Market Rent and High HOME Rent for an efficiency unit and between the Low HOME Rent for 1-bedroom and 2-bedroom units. Being aware of the fair market rents and available housing will help inform which projects are supported by grant funds.

Discussion

N/A

MA-20 Housing Market Analysis: Condition of Housing – 91.210(a) Introduction

The tables and maps in this section provide details on the condition of housing units throughout the region by looking at factors such as age, vacancy, and the prevalence of housing problems.

As defined by HUD, the four housing problems are:

- 1) a home which lacks complete or adequate kitchen facilities
- 2) a home which lacks complete or adequate plumbing facilities
- 3) a home which is overcrowded (having more than one person per room)
- 4) a household that is cost burdened (paying 30% or more of their income towards housing costs)

Definitions

For the purposes of this plan, units are considered to be in "standard condition" when the unit is in compliance with the local building code, which is based on the International Building Code.

The definition of substandard housing is a housing unit with one or more serious code violations. For the purposes of this analysis the lack of a complete plumbing or a complete kitchen will also serve as an indicator of substandard housing.

Units are considered to be in "substandard condition but suitable for rehabilitation" when the unit is out of compliance with one or more code violations and it is both financially and structurally feasible to rehabilitate the unit.

Per the 159-3 of the Meriden City Code, a building is considered dilapidated if any of the following conditions exist:

- The structure is unable to provide shelter or to serve the purpose for which it was constructed due to poor conditions.
- Any walls, supports, floors or foundations appear to be poorly maintained or in disrepair to the
 extent that presents a safety concern.
- Damage exists from fire, wind, or other causes so that the building is unsightly and no longer provides shelter from the elements and has become dangerous to the life, safety, or general health and welfare of the occupants or the residents of the City.
- There are missing, broken, or improperly boarded windows or doors.
- Stairs, porches, railings, handrails, and/or basement hatchways are unsafe or unsightly.
- Conditions exist that are likely to cause sickness or disease or injury to the health, safety or general welfare of the persons living therein or of the people at large.

Condition of Units

Condition of Units	Owner-	Occupied	Renter	-Occupied
	Number	%	Number	%
With one selected Condition	3,462	22%	3,622	34%
With two selected Conditions	45	0%	368	3%
With three selected Conditions	0	0%	36	0%
With four selected Conditions	0	0%	0	0%
No selected Conditions	12,079	77%	6,497	62%
Total	15,586	99%	10,523	99%

Table 33 - Condition of Units

Alternate Data Source Name: 2013-2017 ACS 5-Yr Estimates Data Source Comments:

Housing Conditions

The table above details the number of owner and renter households that have at least one housing condition. As stated previously, HUD describes four housing conditions as being problems: 1) the home lacks complete or adequate kitchen facilities, 2) the home lacks complete or adequate plumbing facilities 3) the home is overcrowded - defined as more than one person per room, 4) the household is cost burdened by paying more than 30% of their income towards housing costs.

Over 22% percent of all owner-occupied housing units face at least one housing condition while 34% of all renters have at least one housing condition. Generally speaking, there are relatively few households with multiple housing problems and when compared to the affordability statistics provided earlier in this section, it is clear that the overwhelming majority of housing problems are housing cost burden.

Year Unit Built

Year Unit Built	Owner-Occupied		Renter	-Occupied
	Number	%	Number	%
2000 or later	905	6%	404	4%
1980-1999	2,604	17%	1,050	10%
1950-1979	7,311	47%	4,191	40%
Before 1950	4,766	31%	4,878	46%
Total	15,586	101%	10,523	100%

Table 34 - Year Unit Built

Alternate Data Source Name: 2013-2017 ACS 5-Yr Estimates Data Source Comments:

Year Unit Built

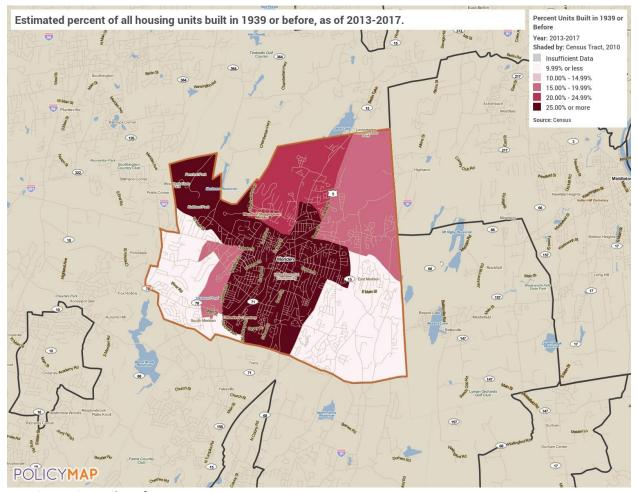
Only a relatively small percentage of the housing stock was built since 1980, less than 19%. There are currently over 21,000 housing units that were built before 1980 making up 81%. These homes are at an increased risk of Lead-Based Paint Hazard and may need significant remediation during any rehabilitation that may occur as they age.

Source: 2013-2017 American Community Survey 5-Year Estimates

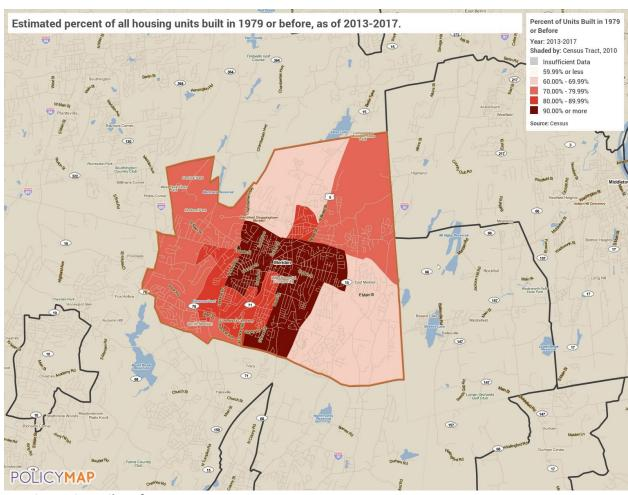
Age of Housing

The maps below depict the prevalence of older housing units in the City. The first map identifies the percentage of units built prior to 1940 while the second map depicts units built prior to 1980. The darker shaded areas have higher concentrations of the older housing stock. The overall trend is that older homes are in the center part of the City.

Source: 2013-2017 American Community Survey 5-Year Estimates



Housing Units Built Before 1940



Housing Units Built Before 1980

Risk of Lead-Based Paint Hazard

Risk of Lead-Based Paint Hazard	Owner-Occupied		Renter-Occupied	
	Number %		Number	%
Total Number of Units Built Before 1980	12,077	77%	9,069	86%
Housing Units build before 1980 with children present	750	5%	460	4%

Table 35 - Risk of Lead-Based Paint

Data Source: 2011-2015 ACS (Total Units) 2011-2015 CHAS (Units with Children present)

Lead-Based Paint Hazard

As mentioned previously, any housing unit built prior to 1980 may contain lead-based paint in portions of the home. The most common locations are window and door frames, walls, and ceilings, and in some cases throughout the entire home. Thus, it is generally accepted that these homes at least have a risk of lead-based paint hazards and should be tested in accordance with HUD standards. The greatest potential for lead-based paint and other environmental and safety hazards is in homes built before 1980. Within the City there are over 21,000 housing units built before 1980, over 1,200 of which have children present.

Vacant Units

	Suitable for	Not Suitable for	Total
	Rehabilitation	Rehabilitation	
Vacant Units	0	0	0
Abandoned Vacant Units	0	0	0
REO Properties	0	0	0
Abandoned REO Properties	0	0	0

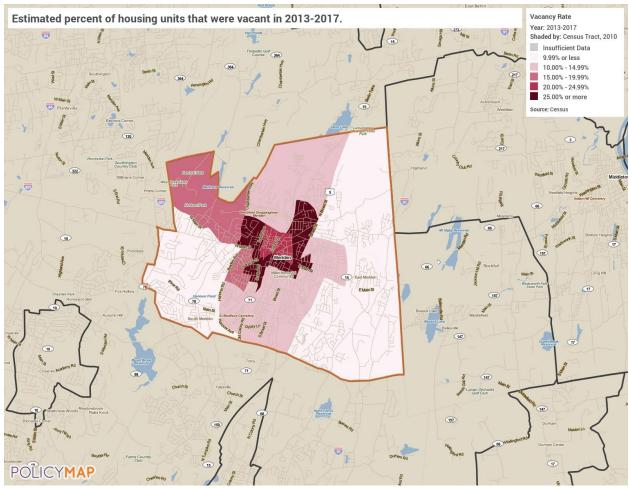
Table 36 - Vacant Units

Data Source: 2005-2009 CHAS

Vacancy Rate

The map below shows the average housing vacancy rates throughout the County. The darker shaded areas have higher vacancy rates, while the lighter shaded areas have lower vacancy rates. Vacancy is relatively uncommon in the tracts on the outside of town but significantly prevalent in the downtown areas.

Source: 2013-2017 American Community Survey 5-Year Estimates



Vacancy Rate

Need for Owner and Rental Rehabilitation

Based on the analysis of data, the City's need for owner and rental rehabilitation are based on the older age of a significant portion of both the rental and owner housing stock, the high number of owner and renter units at risk for lead exposure and occupied by families with children, and the high number of renter and owner units identified as having one or more substandard conditions.

Estimated Number of Housing Units Occupied by Low or Moderate Income Families with LBP Hazards

To estimate the number of housing units in the City by low- or moderate-income families that may contain lead-based paint hazards, this report assumes that homes by year built are distributed evenly across income categories, as no local data exists to describe otherwise. However, considering LMI families are more likely to live in older homes than higher income families, it is a reasonable estimate that approximately 65% of the 21,179 homes built before 1980 are occupied by LMI families. That means an estimated 13,766 LMI families may live in a home with LBP hazards.

Discussion

N/A

MA-25 Public and Assisted Housing – 91.210(b)

Introduction

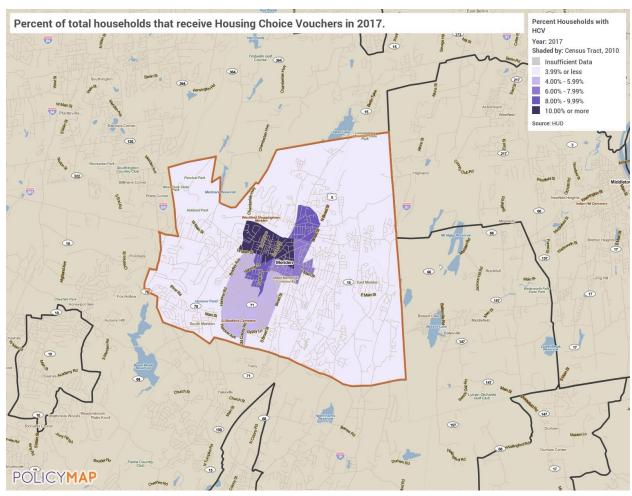
Public housing in the City of Meriden is overseen by the Meriden Housing Authority (MHA). The MHA's mission is "to provide safe, decent, healthy and responsive environment for its tenants while maintaining the fiscal integrity of the Authority." The MHA manages four properties: Chamberlain Heights, Community Towers, Johnson Farms, and Yale Acres. They also manage the Housing Choice Voucher program. The MHA has several future projects, including improvements and expansion of Yale Acres, the construction of Meriden Commons II, Hanover Place, and 143 West Main.

Totals Number of Units

Program Type									
	Certificate	Mod-Rehab	Public		Vouchers				
			Housing	Total	Project -based	Tenant -based	Specia	al Purpose Vouch	er
							Veterans	Family	Disabled
							Affairs	Unification	*
							Supportive	Program	1
							Housing		
# of units vouchers									
available			360	723			0	0	0
# of accessible units									
*includes Non-Elderly Disable	*includes Non-Elderly Disabled, Mainstream One-Year, Mainstream Five-year, and Nursing Home Transition								

Table 37 – Total Number of Units by Program Type

Data Source: PIC (PIH Information Center)



Distribution of Housing Choice Vouchers

Distribution of Housing Choice Vouchers

The above map shows the percent of households in a tract that receive a housing choice voucher. Central tracts have a population of over 10% with vouchers while outer tracts are much lower, less than 4%.

Describe the supply of public housing developments:

Describe the number and physical condition of public housing units in the jurisdiction, including those that are participating in an approved Public Housing Agency Plan:

Within the City there are ten Section 8 developments.

- 1. Village Apartments 22 units
- 2. Harbor Towers 202 units
- 3. Oakland Gardens 23 units
- 4. Bradley Estates II 42 units
- 5. Maple Hill Apartments 32 units
- 6. Hanover Towers 100 units
- 7. Bradley Estates I 74 units
- 8. Crestwood Park 55 units
- 9. Hillside Gardens 33 units
- 10. Parkside Apartments 51 units

The available units come in a variety of sizes.

- 0 Bedroom 1 unit \$1,049
- 1 Bedroom 354 units \$1,163
- 2 Bedrooms 247 units \$1,403
- 3 Bedrooms 31 units \$1,788
- 4 Bedrooms 1 unit \$2,070

The quality of the public housing units in Meriden is mostly high. A score of 55 or below means that the property is in poor condition, of which there is only one development. Ten properties have a score of 90 or above, making them in excellent condition.

See table below.

Public Housing Condition

Public Housing Development	Average Inspection Score
Community Towers	54
Parkside Apartments	89
Hillside Gardens	83
Oakland Gardens	86
Harbor Towers	95
Bradley Estates II	93
Brookside Gardens	96
Crestwood Park II	95
Westfield Glen	95
Cedar Ridge	95
Village Apartments	99
Bradley Estates I	89
Maple Hill Apartments	96
Hanover Towers	93
Crestwood Park I	96

Table 38 - Public Housing Condition

Describe the restoration and revitalization needs of public housing units in the jurisdiction:

Only one public housing development is in need of restoration and revitalization to bring it up to standard. Community Towers has a score of 54, which means the property is in poor condition.

Describe the public housing agency's strategy for improving the living environment of lowand moderate-income families residing in public housing:

In the MHA's 2019 Annual Plan there were two goals and objectives identified to address the needs of the organization.

Goal and Objective 1: Maximize the number of affordable units available to the MHA within its current resources by:

- Reduce turnover time for vacated public housing units
- Seek replacement of public housing units lost to its inventory through mixed finance development
- Maintain or increase Section 8 lease-up rates by establishing payment standards that will enable families to rent throughout the jurisdiction
- Undertake measures to ensure access to affordable housing among families assisted by the PHA, regardless of unit size required

- Maintain or increase Section 8 lease-up rates by marketing the program to owners, particularly those outside of areas of minority and poverty concentration
- Participate in the Consolidated Plan development process to ensure coordination with broader community strategies

Goal and Objective 2: Increase the number of affordable housing units by:

- Apply for additional Section 8 units should they become available
- Leverage affordable housing resources other than public housing or Section 8 tenant-based assistance
- Implement Project Based Section 8 Voucher Program consistent with revised statutes
- Amend Section 8 Admin Plan to allow and promote use of project-based vouchers in neighborhoods that are under a comprehensive revitalization and at other mixed-finance developments

Discussion:

N/A

MA-30 Homeless Facilities and Services – 91.210(c)

Introduction

The City of Meriden is included in the Connecticut Balance of State Continuum of Care (CTBOS), a coalition of private agencies, public agencies, and individuals working to prevent homelessness in the State. CTBOS oversees approximately \$30,000,000 annually in funding for more than 100 housing projects across seven counties (Harford, Litchfield, New Haven, New London, Windham, Tolland, and Middlesex)

Facilities and Housing Targeted to Homeless Households

	Emergency Shelter Beds		Transitional Housing Beds	Permanent Supportive Housing Beds	
	Year Round Beds (Current & New)	Voucher / Seasonal / Overflow Beds	Current & New	Current & New	Under Development
Households with Adult(s) and					
Child(ren)	1,283	347	166	1,526	0
Households with Only Adults	993	0	210	5,871	0
Chronically Homeless Households	0	0	0	3,427	0
Veterans	22	0	116	1,148	0
Unaccompanied Youth	28	0	16	22	0

Table 39 - Facilities and Housing Targeted to Homeless Households

Alternate Data Source Name:

2018 Housing Inventory Count

Data Source Comments: Data from the HIC report was provided by the Connecticut Balance of State Continuum of Care.

Describe mainstream services, such as health, mental health, and employment services to the extent those services are use to complement services targeted to homeless persons

The Department of Health and Human Services has many programs that provide assistance to residents, and which low-income and homeless people are eligible for. Information provided below is from the Health and Human Services Department Annual Report for 2018-2019.

- Juvenile Assistance and Diversion: Offers youth in the program group and individual counseling, education, and support groups.
- WIC Program: Served approximately 1,755 people in Meriden.
- Hepatitis A Initiative: Over 200 Hepatitis A vaccines, 50 Hepatitis B vaccines, and over 100
 Twinkie vaccines were provided to individuals experiencing homelessness and/or drug users to prevent disease transmission.
- Social Work Services: Provides a variety of services including referrals to agencies for food
 assistance, energy and fuel assistance, protective services for the elderly, legal aide, assistance
 with health insurance applications, Medicare enrollment and housing applications.

Casa Boricua serves as Meriden's cultural Spanish center. Services are free for people who fall under 150% of the poverty level, and include:

- Benefit coordination
- An Employment Center with services in English and Spanish. Programs include computer literacy and a summer English as a Second Language class.
- Hosts the Hispanic Senior Center five days a week, which includes a lunch program and case management.

List and describe services and facilities that meet the needs of homeless persons, particularly chronically homeless individuals and families, families with children, veterans and their families, and unaccompanied youth. If the services and facilities are listed on screen SP-40 Institutional Delivery Structure or screen MA-35 Special Needs Facilities and Services, describe how these facilities and services specifically address the needs of these populations.

Shelter NOW provides services and facilities to address the needs of people facing homelessness in the community. They offer emergency shelter on site. There are 26 beds for single males, a dormitory-style facility for ten single females, eight family rooms, and eight transitional living single rooms for women.

MA-35 Special Needs Facilities and Services – 91.210(d)

Introduction

There are four primary groups with non-homeless special needs in the jurisdiction. They are the elderly and frail elderly, those with HIV/AIDS and their families, those with alcohol and/or drug addiction, and the mentally or physically disabled. This section will explain who they are, what their needs are, and how the jurisdiction is accommodating (or should accommodate) those needs.

Including the elderly, frail elderly, persons with disabilities (mental, physical, developmental), persons with alcohol or other drug addictions, persons with HIV/AIDS and their families, public housing residents and any other categories the jurisdiction may specify, and describe their supportive housing needs

Elderly:The supportive housing needs for this population can vary widely depending on the health and fitness of the individuals. In general, with aging disabilities and other health issues become more common. Because of this, supportive housing must include access to health professionals and housing modifications to assist the resident. It is important to help residents stay independent and in their own homes for as long as possible if they prefer that.

HIV/AIDS:Medical and social support is important for residents living with HIV/AIDS. While there have been great advances in the medical treatment of HIV/AIDS, it is still important to provide specialized support. Family and friends must be accessible and medical facilities should be nearby.

Alcohol and/or Drug Addiction: Individuals dealing with addiction often require housing options that will provide a safe, sober place for recovery. A strong network is necessary to maximize the chance they will stay healthy and sober. It is important that these persons have access to health services, support groups, employment assistance, and access to family and friends. Additionally, detoxification facilities are necessary when addiction is first recognized.

Mental and Physical Disabilities: Individuals with disabilities encompass a wide range of skill levels and abilities. Therefore, the have many of the same issues as the general population with the added needs that are unique to their situation. Often times, individuals with disabilities have a fixed income and limited housing options. Individuals with more independent skills can utilize subsidized housing but individuals that need more support or specialized housing have fewer options. Many individuals continue to reside with parents and families throughout adulthood, which can put additional financial burden on the family. Regardless of the housing situation, a common thread is the need to continuous support services dependent on the level of capabilities.

The specific needs of local special needs subpopulations are described in NA-45, Non-Homeless Special Needs Assessment.

Describe programs for ensuring that persons returning from mental and physical health institutions receive appropriate supportive housing

In the context of current mental health services, there continues to be a need to assist persons with psychological and emotional difficulties to reintegrate into the community. The two primary issues in this effort are finding affordable housing and provisions for mental health counseling and support services. Supportive housing venues were identified as a need, along with meaningful employment opportunities and training, to obtain those jobs. Overall, there is a consensus that the local behavioral health service providers such as Rushford and the Child Guidance clinic are at service capacity. Kuhn Employment Opportunities is a non-profit agency that offers employment training services to assist people with developmental, intellectual, and psychiatric disabilities find and retain employment.

Specify the activities that the jurisdiction plans to undertake during the next year to address the housing and supportive services needs identified in accordance with 91.215(e) with respect to persons who are not homeless but have other special needs. Link to one-year goals. 91.315(e)

The City has provided a goal in the Consolidated Plan and Annual Action Plan:

3A Provide Supportive Services for Special Needs Populations

This goal will be supported by the CDBG: Public Services project which will work with services and programs that assist the special needs population (elderly, persons with a disability, victims of domestic violence and homeless).

For entitlement/consortia grantees: Specify the activities that the jurisdiction plans to undertake during the next year to address the housing and supportive services needs identified in accordance with 91.215(e) with respect to persons who are not homeless but have other special needs. Link to one-year goals. (91.220(2))

See above.

MA-40 Barriers to Affordable Housing – 91.210(e)

Negative Effects of Public Policies on Affordable Housing and Residential Investment

Though public policies are meant to address the overall needs of citizens in Meriden, there are times where they may have a negative effect on certain aspects of the community, which in this case, are affordable housing and residential investment. Affordable housing and public and private residential investments are key components in furthering fair housing in any community. In part, to identify these negative effects and further the purposes of the Fair Housing Act, the U.S. Department of Housing and Urban Development (HUD) made it a legal requirement that entitlement grantees, such as the City of Meriden, to affirmatively further fair housing. The primary tool communities have for identifying contributing factors for these barriers to fair housing is the Analysis of Impediments to Fair Housing Choice (AI). The overall goal of the AI is to review and assess impediments to fair housing within Meriden. HUD recently proposed an updated definition of "fair housing choice" as allowing individuals and families to have the opportunity and options to live where they choose, within their means, without unlawful discrimination related to race, color, religion, sex, familial status, national origin, or disability." Fair housing choice would consist of three components:

- Protected Choice (Absence of discrimination)
- Actual Choice (Affordable housing options exist; information and resources available)
- Quality Choice (Available and affordable housing is decent, safe, and sanitary, and, accessible)

In the 2020, an AI report was developed in conjunction with this Consolidated Plan. It evaluates Meriden's current fair housing legal status, and its and public and private fair housing programs and activities and provides recommendations for fair housing initiatives critical to ensuring equal housing opportunity within the City. The following impediments to fair housing related were identified:

- Concentration of Sub-Standard Housing
- Shortage of Public Housing Funds
- High Number of Cost Burdened Renter Households
- Lack of Vacant Developable Land
- Older Housing Stock
- Shortage of Affordable Housing
- The City Faces a Growing Aging Population

MA-45 Non-Housing Community Development Assets – 91.215 (f)

Introduction

Meriden's local economy, like many Connecticut cities, once relied on just one or two industries. New Departure, International Silver, and other similar companies employed thousands of people from the city in the 1950's, but by the 1970's many of these employers drastically reduced their local workforce. The Connecticut Economic Research Center (CERC) released a town profile in 2019 which looked at the economic layout of the City. It found that the major employers included Midstate medical Center, Hunters Ambulance, RFS Cable, Carabetta management and 3m Purification.

Economic Development Market Analysis

Business Activity

Business by Sector	Number of Workers	Number of Jobs	Share of Workers %	Share of Jobs %	Jobs less workers %
Agriculture, Mining, Oil & Gas Extraction	49	76	0	0	0
Arts, Entertainment, Accommodations	2,454	1,612	8	6	-2
Construction	2,127	826	7	3	-4
Education and Health Care Services	7,746	7,238	25	29	4
Finance, Insurance, and Real Estate	2,225	1,348	7	5	-2
Information	526	978	2	4	2
Manufacturing	3,228	2,139	11	9	-2
Other Services	1,923	1,120	6	4	-2
Professional, Scientific, Management Services	2,077	3,740	7	15	8
Public Administration	1,690	1,219	6	5	-1
Retail Trade	3,987	3,190	13	13	0
Transportation and Warehousing	1,275	818	4	3	-1
Wholesale Trade	1,213	729	4	3	-1
Total	30,520	25,033			

Table 40 - Business Activity

Alternate Data Source Name: 2013-2017 ACS (Workers), 2017 LEHD (Jobs)

Data Source Comments:

Labor Force

Total Population in the Civilian Labor Force	32,612
Civilian Employed Population 16 years and over	29,636
Unemployment Rate	5.70
Unemployment Rate for Ages 16-24	16.60
Unemployment Rate for Ages 25-65	6.30

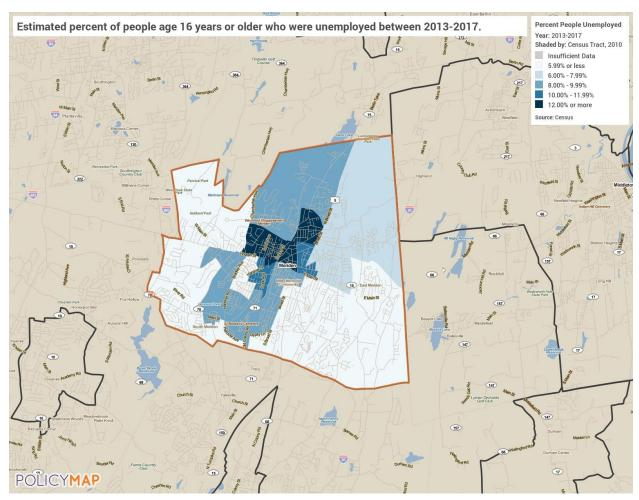
Table 41 - Labor Force

Alternate Data Source Name: 2013-2017 ACS 5-Yr Estimates Data Source Comments:

Unemployment

Citywide, the unemployment rate is 5.7% for all persons in the civilian workforce. Approximately 16.6% of persons between the ages of 16 and 24 are unemployed. The City's total overall unemployment rate is less than the 7.4% national unemployment rate. The map below shows the distribution of unemployed persons throughout the City. Tracts at the center of the City have an unemployment rate of 12% or more.

Source: 2013-2017 American Community Survey 5-Year Estimates



Unemployment Rate

Occupations by Sector	Number of People
Management, business and financial	4,565
Farming, fisheries and forestry occupations	0
Service	4,981
Sales and office	7,888
Construction, extraction, maintenance and	
repair	2,856
Production, transportation and material moving	3,491

Table 42 – Occupations by Sector

Alternate Data Source Name: 2013-2017 ACS 5-Yr Estimates Data Source Comments:

Occupations by Sector

The largest employment sector is the sales and office sector, employing 7,888 persons throughout the County. This sector is followed by Service sector with 4,981 persons employed and the Management sector with 4,565.

Travel Time

Travel Time	Number	Percentage
< 30 Minutes	20,222	70%
30-59 Minutes	7,735	27%
60 or More Minutes	1,014	4%
Total	28,971	100%

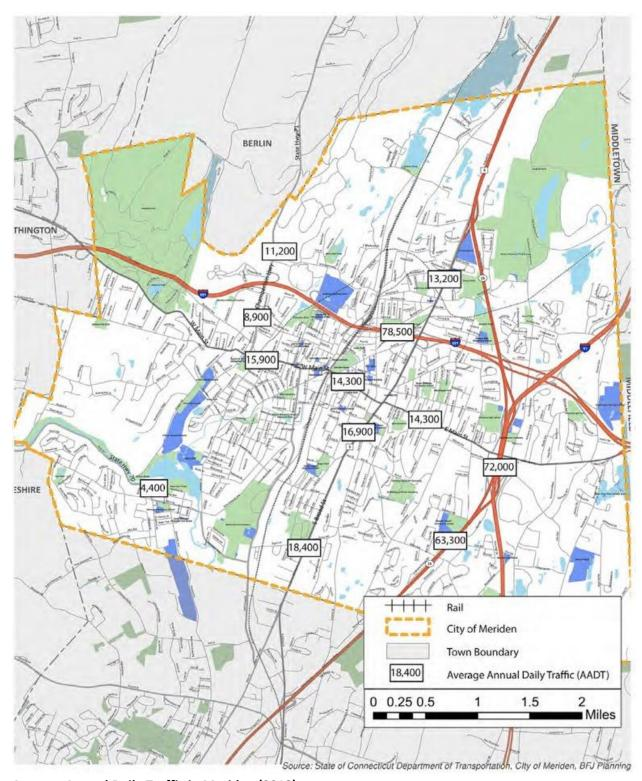
Table 43 - Travel Time

Alternate Data Source Name: 2013-2017 ACS 5-Yr Estimates Data Source Comments:

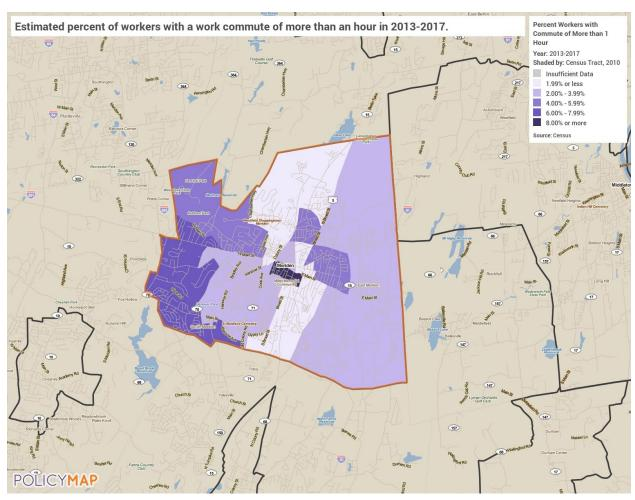
Commute Travel Time

Long commutes are not a significant issue for most residents of Meriden. Nearly 70% of all persons commuting to work have a commute of less than 30 minutes each way. Only 3.5% have a commute that is an hour or longer. The mean travel time to work for Meriden residents was 22.8 minutes in 2017, slightly shorter than New Haven County's mean travel time of 24.9 minutes.

Source: 2013-2017 American Community Survey 5-Year Estimates



Average Annual Daily Traffic in Meriden (2018)



Commute Travel Time Greater Than One Hour

Education:

Educational Attainment by Employment Status (Population 16 and Older)

Educational Attainment	In Labor Force		
	Civilian Employed	Unemployed	Not in Labor Force
Less than high school graduate	1,482	471	1,551
High school graduate (includes			
equivalency)	9,101	1,245	3,668
Some college or Associate's degree	7,546	489	1,620
Bachelor's degree or higher	8,763	202	797

Table 44 - Educational Attainment by Employment Status

Alternate Data Source Name: 2013-2017 ACS 5-Yr Estimates Data Source Comments:

Educational Attainment by Age

	Age				
	18-24 yrs	25-34 yrs	35-44 yrs	45-65 yrs	65+ yrs
Less than 9th grade	1	140	126	315	441
9th to 12th grade, no diploma	168	110	368	608	522
High school graduate, GED, or					
alternative	744	1,136	2,219	3,760	1,620
Some college, no degree	801	809	509	1,435	751
Associate's degree	63	221	170	685	285
Bachelor's degree	245	1,062	630	1,288	385
Graduate or professional degree	68	216	261	492	417

Table 45 - Educational Attainment by Age

Alternate Data Source Name: 2013-2017 ACS 5-Yr Estimates Data Source Comments:

The table above details educational attainment by age for persons 18 years of age and older within the City.

Educational Attainment – Median Earnings in the Past 12 Months

Educational Attainment	Median Earnings in the Past 12 Months
Less than high school graduate	31,757
High school graduate (includes equivalency)	38,096
Some college or Associate's degree	41,638
Bachelor's degree	52,747
Graduate or professional degree	67,040

Table 46 - Median Earnings in the Past 12 Months

Alternate Data Source Name: 2013-2017 ACS 5-Yr Estimates Data Source Comments:

Median Earnings by Educational Attainment

The median earnings of individuals in the City are closely tied to educational attainment. Median earnings increase as individuals attain higher education. A person with a Bachelor's degree generally earns \$20,000 more than of a person without a high school degree. A person with a graduate or professional degree can expect to earn nearly \$30,000 more than somebody with only a high school degree.

Based on the Business Activity table above, what are the major employment sectors within your jurisdiction?

The largest employment sector in the City is the "Education and Health Care Services" business sector with 7,746 total workers in the City (25.4%). This is followed by the "Retail Trade" business sector with 3,987 workers (13.1%) and then the "Manufacturing" business sector with 3,228 workers (10.6%).

Describe the workforce and infrastructure needs of the business community:

There is a need to expand public infrastructure through development activities for LMI areas in the City, in particular the Central Downtown Area. Public infrastructure activities include improvements to infrastructure in the jurisdiction such as roadway resurfacing and improvements to curbs and ramps on sidewalks for ADA compliance.

There is a need to provide economic development support using funds to assist small businesses in the jurisdiction. CDBG funds will go towards the façade improvement program.

Describe any major changes that may have an economic impact, such as planned local or regional public or private sector investments or initiatives that have affected or may affect job and business growth opportunities during the planning period. Describe any needs for workforce development, business support or infrastructure these changes may create.

The City of Meriden and other members of the South Central Connecticut CEDS have developed a number of goals that include activities, investments, and initiatives that have the potential to impact economic development.

Goal 1: Business Development and Recruitment – Foster efficient business development, recruitment, access to jobs, wealth creation, and entrepreneurial activity throughout the region.

Goal 2: Workforce and Housing – Identify, stimulate and coordinate programs and services, ensuring that the region's residents have affordable access to high quality training, education and housing opportunities they need to be productive members of emerging industry clusters in the regional economy.

Goal 3: Infrastructure – Develop, maintain and effectively utilize a robust, integrated, multi-modal transportation, communications and information system that facilitates the efficient and convenient movement of people, goods and data intra-regionally, inter-regionally, and internationally.

Goal 4: Real Estate, Land Use and Sustainability – Developable land is an extremely limited resource for the region. It is critical that the region continue to embrace and adopt strategies that focus on cleaning-up contaminated sites, support effective and efficient development plans, and protect resources that add to region's overall sustainability.

Goal 5: Marketing, Communications and Stakeholder Education – harness collaborative and resourceful marketing and communications opportunities and partnerships that support economic success while raising the awareness of stakeholders in, and outside of, South Central Connecticut.

How do the skills and education of the current workforce correspond to employment opportunities in the jurisdiction?

Higher education is a key economic driver in the region, and it is important to develop new programs that align education with job growth. Currently, there is a need to coordinate between municipalities, businesses, educational institutions and Workforce Alliance to utilize exiting and establish new programs for the work force. There are immediate workforce needs, as well as the needs that come from future retirements and overall growth.

Describe any current workforce training initiatives, including those supported by Workforce Investment Boards, community colleges and other organizations. Describe how these efforts will support the jurisdiction's Consolidated Plan.

Meriden has a CT Works Career Center, a branch office of the Workforce Alliance. The Career Centers provide services for job seekers and employers within the South Central Connecticut region. Along with a "one stop services orientation," the Meriden office also provides basic skills workshops in: resume writing, cover letters, interviews, job search techniques, computer basics such as keyboarding and Excel. The Career Center also has workshops in different industries such as health care and life sciences, green manufacturing, and other growing business sectors. Those kinds of workshops and continuing education help provide skills and training for those looking for work, which can contribute to increased incomes and fewer housing problems in the future.

According to the Choice Neighborhoods Needs Assessment, 60% of respondents expressed an interest in on the job and classroom training, English as a Second Language services, and career counseling. As these programs are being offered, service providers need to further investigate why residents are not using offered services, and how the services can be better advertised to the target population.

Does your jurisdiction participate in a Comprehensive Economic Development Strategy (CEDS)?

Yes

If so, what economic development initiatives are you undertaking that may be coordinated with the Consolidated Plan? If not, describe other local/regional plans or initiatives that impact economic growth.

Goal 1: Business Development and Recruitment

- Objective 1: Actively engage our stakeholder network to support the targeted development and recruitment of high-value businesses in the region
- Objective 2: Collaborate with regional partners to provide access to and actively disseminate complete and accurate information on available resources and incentives
- Objective 3: Advocate for business-friendly initiatives at the federal, state and local level that will encourage economic growth and vitality
- Objective 4: Expand global opportunities by forging economic and cultural ties in conjunction with our community partners.

Goal 2: Workforce and Housing

- Objective 1: Create a broad spectrum of career pathways within our key industry clusters to provide the opportunity for all to earn a livable wage.
- Objective 2: Enhance opportunities for attainable and affordable housing for all income and demographic levels.

Goal 3: Infrastructure

- Objective 1: Enhance multi-modal transportation network.
- Objective 2: Expand freight capacity of the region.
- Objective 3: Support continued investments in roadways and bridges.
- Objective 4: Optimize water infrastructure and partnerships for maximum economic impact.
- Objective 5: Ensure the entire region has adequate telecommunications infrastructure to support modern communication and information systems.
- Objective 6: Support the expansion of natural gas mains and explore green energy options

Goal 4: Real Estate, Land Use and Sustainability

- Objective 1: Support brownfield redevelopment.
- Objective 2: Define and encourage next generation mixed-use and transit-oriented development
- Objective 3: Develop regional resource use and awareness.

Goal 5: Marketing, Communications and Stakeholder Education

- Objective 1: Encourage local economic activity by educating stakeholders about resources and funding opportunities.
- Objective 2: Market the region to attract and retain businesses at the local, state, national and international level.
- Objective 3: Grow tourism marketing in conjunction with the State of Connecticut Office of Tourism.

Discussion

N/A

MA-50 Needs and Market Analysis Discussion

Are there areas where households with multiple housing problems are concentrated? (include a definition of "concentration")

HUD identifies four specific data points that constitute "housing problems": cost burden, overcrowding, lack of complete plumbing facilities, and lack of complete kitchen facilities. Within the City, 0.4% of occupied units lack complete plumbing, 1.0% occupied units lack complete kitchen facilities, 1.7% are overcrowded, and 30.1% are cost burdened.

Areas of concentration are census tracts that have two or more housing problems that are substantially higher than the County average. For this analysis, "substantially higher" means a lack of complete plumbing over 10.4%, a lack of complete kitchen facilities over 11.0%, overcrowding over 11.7%, or cost burden over 40.1%.

There are no areas in the City of Meriden with concentrated housing problems.

Are there any areas in the jurisdiction where racial or ethnic minorities or low-income families are concentrated? (include a definition of "concentration")

Yes, there are several areas with a concentration of racial minorities, ethnic minorities, or low-income families. For the purposes of this analysis a "concentration" is any census tract where the minority population makes up 10% more than the citywide average or is low-income. Maps of these concentrations follow this section.

Black Households: In Meriden, 10.35% of the population is Black. There are two tracts (1715 and 1702) with a concentration (greater than 20.35%) of Black households.

Hispanic:Hispanic residents make up 24.13% of the population in Meriden. Four tracts have a concentration of Hispanic households (1715, 1714, 1701, 1709, and 1703)

Low-Income Households: The Median Household Income in the City is \$57,350. Any household making 80% or less (\$45,880) is considered "low-income" concentration. Many of the tracts with a high Black or Hispanic population also have a low median household income (1703, 1702, 1701, 1710, 1714, and 1715). When looking at the metro area as a whole, even more of the City would be considered an LMI area. The New Haven-Milford metro area MHI is \$67,128.

See maps below: Concentration of Black Population, Concentration of Hispanic Population & Concentration of LMI Households.

What are the characteristics of the market in these areas/neighborhoods?

The neighborhoods with a high concentration of minority or low-income residents often has a number of sub-optimal characteristics. These areas tend to have higher poverty rates and fewer job opportunities. The available housing units also have a higher likelihood of being built prior to 1980, thus an increased risk of lead-based paint hazards.

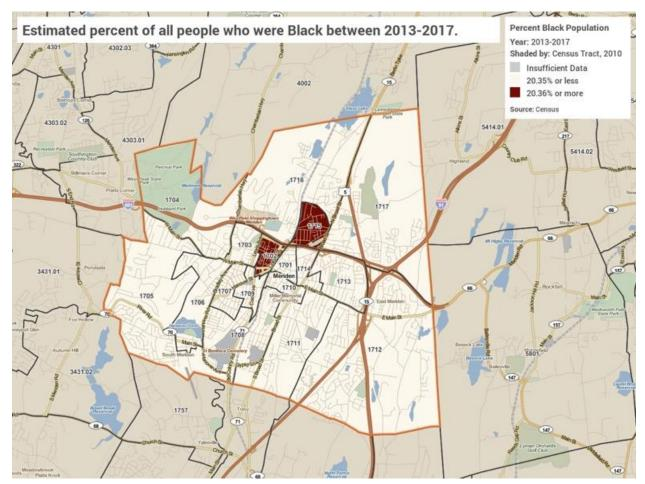
Are there any community assets in these areas/neighborhoods?

The Meriden Choice Neighborhood program has extensively mapped and catalogued community assets in the Meriden downtown area. These include schools, early care and education, government buildings, and various community resources.

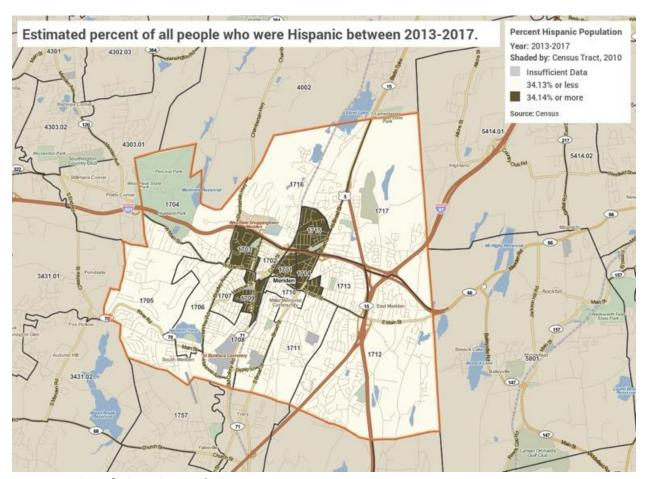
Community resources include: Casa Boricua, Girls Inc, Girls and Boys Club, Catholic Family Service, CT Works, YMCA, Literacy Volunteers, United Way, Beat the Street Community Center, and the Meriden Public Library.

Are there other strategic opportunities in any of these areas?

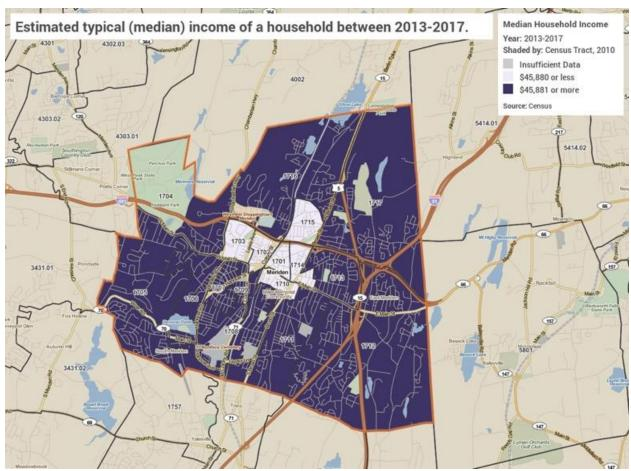
The City works closely with the Meriden Housing Authority (MHA), local nonprofits and other City departments to help very low-, low- and moderate-income individuals and families in these target areas to avoid homelessness. The Meriden Housing Authority directly benefits very-low and extremely-low households in need of housing through its Housing Choice Voucher Program (HCV). The Rushford Center provides outreach services with the purpose of enrolling homeless individuals in service programs through the PATH grant. The PATH program focuses on individuals with a serious mental illness. Also, Meriden's Department of Mental Health and Addiction Services (DMHAS) directly benefits the homeless through its Shelter Plus Care program.



Concentration of Black Population



Concentration of Hispanic Population



Concentration of LMI Households

MA-60 Broadband Needs of Housing occupied by Low- and Moderate-Income Households - 91.210(a)(4), 91.310(a)(2)

Describe the need for broadband wiring and connections for households, including low- and moderate-income households and neighborhoods.

Internet is an essential communications and information platform that allows users to take advantage of the increased interconnectedness of business, education, commerce, and day to day utility. Reliable access to the internet is becoming a necessity to thrive in the modern economic environment. Communities that lack broadband access struggle to keep pace with the country. Locations without broadband access impedes its population's ability to take advantage of the educational and entrepreneurial opportunities available online. This is particularly problematic for LMI areas where economic opportunities are already often lacking. Studies suggest a strong correlation between increased high-speed internet access and increased education and employment opportunities, especially in small cities and rural areas.

Meriden does not have significant gaps in broadband coverage. Most of the city has multiple options of internet providers, to include LMI areas. The average Meriden household has two (2) options for broadband-quality Internet service; however, an estimated five percent (5%) of locals still don't have access to more than one provider and may have to rely on low-grade wireless.

The following map shows broadband access throughout the City. Broadband access is defined as advertised internet speeds of 768 kilobits per second or higher. FCC data shows two major infrastructure options within Meriden: cable and DSL.

See map below: Broadband Access

Describe the need for increased competition by having more than one broadband Internet service provider serve the jurisdiction.

Once broadband access has been obtained, it is important to ensure there is competition among service providers. Any resource that has a de facto monopoly on an area may not be incentivized to provide standard and consistent services. Meriden has a total of two (2) internet providers offering residential service. Cox Communications and Frontier Communications are the strongest providers in Meriden so far as coverage. The average Meriden household has two (2) options for broadband-quality Internet service. These providers frequently overlap around the city:

Cox Communications (Cable)

Frontier Communications (DSL)

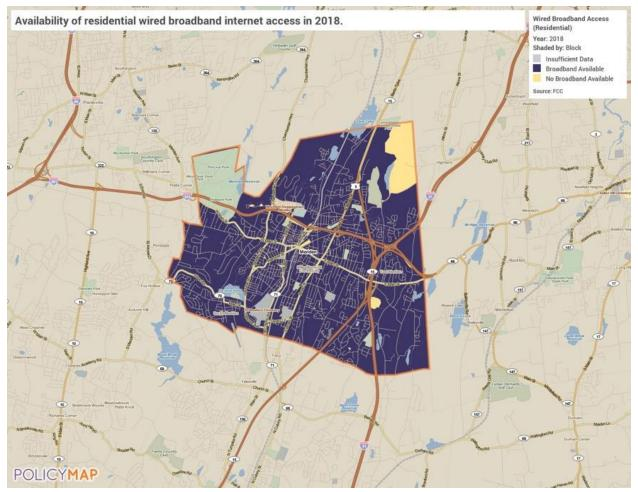
Xfinity (Cable)

Viasat Internet (formerly Exede)(Satellite)

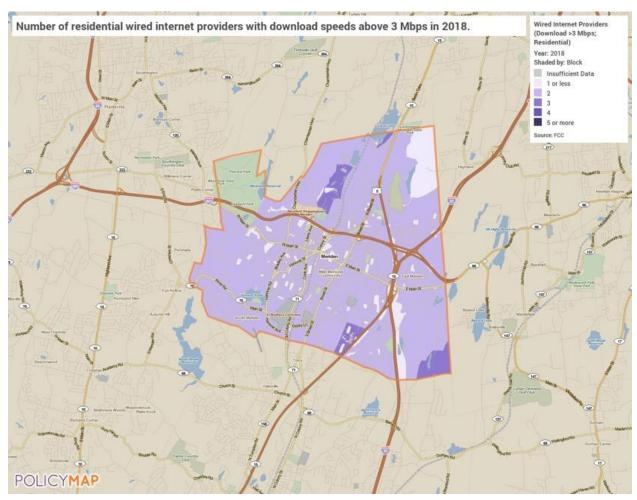
HughesNet (Satellite)

The following map shows the number of broadband service providers by census tract. Most of the city has at least two options of high-speed internet with competitive providers, though there are some tracts with lower populations that only have access to one provider.

See map below: Highspeed Internet Providers



Broadband Access



Highspeed Internet Providers

MA-65 Hazard Mitigation - 91.210(a)(5), 91.310(a)(3)

Describe the jurisdiction's increased natural hazard risks associated with climate change.

Meriden has not historically been as vulnerable to various natural hazard events as other locations in the state. However, the City has experienced flooding, hail, heavy snow, thunderstorm and strong winds, some heat extremes, and other natural hazard events. The potential impacts of climate change—including an increase in prolonged periods of excessively high temperatures and more heavy precipitation—are often most significant for vulnerable communities. While the state is located on the east coastline, the City is inland, and may experience secondary effects from the coast. By the middle of the century the average summer temperature is expected to rise four degrees. This rise in temperature could lead to altered weather and precipitation patterns, a rise in severe storms, an increased risk of catastrophic floods, increased electricity costs, and ruined crops. Additionally, any increase in the ocean levels or increased storm activity will lead to people moving from the coast. An increase of people could come into the City which may drive up housing costs, reduce the availability of jobs, and tax resources.

Describe the vulnerability to these risks of housing occupied by low- and moderate-income households based on an analysis of data, findings, and methods.

Fourth National Climate Assessment Low- and moderate-income residents are at particular risk due to having less available resources to combat the impacts of natural disasters. A dramatic rise in electricity or housing costs could put them at imminent risk of homelessness or living in substandard conditions. Residents in rural communities will have less access to public support in case of emergencies and will have fewer resources to repair or prevent damage to their homes.

The City of Meriden strives to inform and prepare the general public for multi-hazard mitigation. There are online venues (including city website, Connecticut State Division of Emergency Management and Homeland Security website, Meriden Police Department Facebook page, and Connecticut VOAD website and Facebook page) that disseminate numerous informational guidebooks, videos, and emergency resources to build disaster resiliency in the community.

Strategic Plan

SP-05 Overview

Strategic Plan Overview

The City of Meriden's Strategic Plan outlines the City's overall vision for housing and community development and addresses the community's response to identified priority needs and target location areas over the next 5 years. The Strategic Plan specifically addresses how Meriden intends to use CDBG funds toward furthering HUD's statutory goals of providing safe, decent and affordable housing and providing for suitable living environments for the residents of the City of Meriden. The Strategic Plan also details the institutional delivery system as well as other strategies that will improve the quality of life of residents in the City.

SP-10 Geographic Priorities – 91.215 (a)(1)

Geographic Area

Table 47 - Geographic Priority Areas

1	Area Name:	Central Downtown Area
	Агеа Туре:	Local Target area
	Other Target Area Description:	
	HUD Approval Date:	
	% of Low/ Mod:	
	Revital Type:	Comprehensive
	Other Revital Description:	
	Identify the neighborhood boundaries for this target area.	Central downtown area.
	Include specific housing and commercial characteristics of this target area.	Thedowntown area residents experience higher cost burdened, and homeowners are in need of housing rehab. The City's Public Housing Developments, with the exception of one in South Meriden, and most of the City's social service providers and religious institutions are located in the downtown.
	How did your consultation and citizen participation process help you to identify this neighborhood as a target area?	Through consultation of community stakeholders and the citizen participation process, the City was able to identify this area as a target location. Further, the central downtown area has historically been in need of attention.
	Identify the needs in this target area.	There is a need for economic development, infrastructure improvements, affordable housing development.
	What are the opportunities for improvement in this target area?	Addressing the priority needs in this target location will improve the quality of lives of residents in the Central Downtown Area. Economic development activities and vital public services will help to eliminate poverty in the area and benefit LMI households.
	Are there barriers to improvement in this target area?	Limited funds is a barrier to improvement in the Central Downtown Area.

General Allocation Priorities

Describe the basis for allocating investments geographically within the jurisdiction (or within the EMSA for HOPWA)

Central Downtown Area

Meriden's downtown neighborhoods contain its housing stock most in need of attention, its neediest residents, under-utilized properties with economic development potential, and numerous institutions that provide social services. Meriden's downtown area contains high concentrations of low and moderate income and minority households, a high percentage of renters, and much of the City's older multi-family housing stock. The downtown neighborhoods, which were most severely affected by the recession and housing market collapse of the early 1990s, have experienced the City's highest levels of disinvestment and decline in owner occupancy. These are also the most densely populated areas of the City that historically exhibit the City's highest unemployment levels. Many downtown residents frequently are cost burdened, and homeowners struggle to maintain their properties. Further, most Public Housing Developments, with the exception of one in South Meriden, and most of the City's social service providers and religious institutions are located in the downtown. These same areas contain the City's State Enterprise Zone area, numerous brownfield sites, the former VMMC hospital, the Lewis Avenue Corridor, Colony Street, and West Main Street. These areas have been identified as needing economic development and revitalization efforts to foster economic growth. Flooding of Harbor Brook has adversely impacted the downtown; periodic and seasonal flooding over the years has driven businesses out of the area. The City of Meriden is considered a "distressed" community under Section 32-9J of the Connecticut General Statutes.

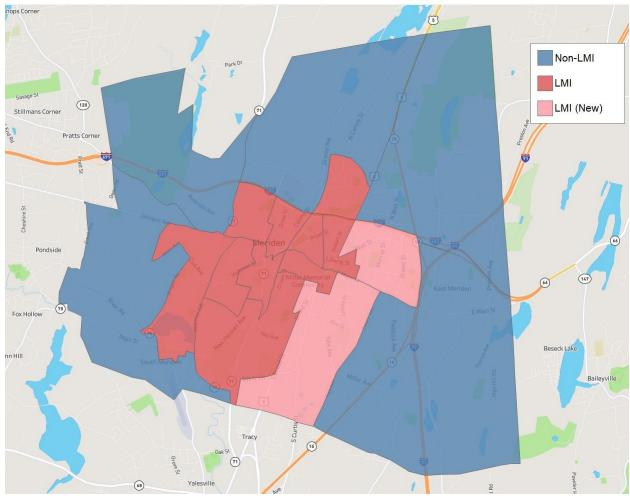
Low/Mod Block Group Tracts

Much of theLow/Mod Block Group Tracts is located in the Central Downtown Area, however CDBG allocations also provide support for activities that benefit low- to moderate-income households across the City. See below for a map of the City's Low/Mod Block Group Tracts.

Low/Mod Block Group Tracts:

15000US090091701001, 15000US090091701002, 15000US090091702002, 15000US090091702003, 15000US090091703001, 15000US090091703002, 15000US090091706001, 15000US090091708001, 15000US090091708003, 15000US090091708004, 15000US090091708005, 15000US090091709001, 15000US090091710001, 15000US090091711002, 15000US090091711004, 15000US090091713002, 15000US090091713004, 15000US090091714001, 15000US090091714002, 15000US090091715002, 15000US090091715003, 15000US090091716003.

Meriden LMI Census Tracts



Meriden LMI Map (HUD 2020 LMISD)

SP-25 Priority Needs - 91.215(a)(2)

Priority Needs

Table 48 - Priority Needs Summary

1	Priority Need	Expand/Improve Public Infrastructure & Facilities						
	Name							
	Priority Level	High						
	Population	Extremely Low Low Moderate						
		Non-housing Community Development						
	Geographic Areas Affected	Central Downtown Area						
	Associated Goals	1A. Expand Public Infrastructure 1B. Improve Public Infrastructure Capacity 1C. Improve Access to Public Facilities						
	Description	Expand and improve public infrastructure through activities for LMI persons and households. Improve access to public facilities that will benefit LMI persons and households. Funds will be used to improve public facilities such as recreational parks and community centers.						
	Basis for Relative Priority	Through community participation and consultation of local stakeholder partners and organizations the need to Expand/Improve Public Infrastructure & Facilities was identified. Adequate public facilities and infrastructure improvements are essential to addressing the needs of the LMI population, including the homeless, elderly and disabled. Facilities and improvements include neighborhood/community centers, improved road infrastructure and the installation of ADA curb cuts and sidewalks for safety in LMI areas.						
2	Priority Need Name	Preserve & Expand Affordable Housing						
	Priority Level	High						
	Population	Extremely Low Low Moderate						
	Geographic Areas Affected	Central Downtown Area						

	Associated	2A. Preserve Existing Homeowner & Rental Hsg Units						
	Goals	2B. Provide Code Enforcement in LMI Neighborhoods						
		2C. Provide for Homeownership Assistance						
	Description	Preserving and expanding the existing housing stock with homeowner housing rehabilitation remains one of the highest priorities in the jurisdiction.						
Basis for Through community participation and consultation of local stakeholder and organizations the need to preserve the existing housing stock was								
	Priority	identified. Through the needs assessment housing cost burden is by far the largest housing problem in the jurisdiction. Housing rehab helps LMI households maintain their investment and keep home affordable.						
3	Priority Need Name	Public Services & Quality of Life Improvements						
	Priority Level	High						
	Population	Extremely Low						
		Low						
		Moderate						
		Families with Children						
		Elderly						
		Frail Elderly						
		Persons with Mental Disabilities						
		Persons with Physical Disabilities						
		Persons with Developmental Disabilities						
		Persons with Alcohol or Other Addictions						
		Victims of Domestic Violence						
		Non-housing Community Development						
	Geographic Areas Affected	Central Downtown Area						
	Associated	3A. Provide Supportive Services for Special Needs						
Goals 3B. Provide Vital Services for LMI Households								
	Description	Provide supportive services for LMI households and also the special needs populations in the jurisdiction. Public services will target LMI citizens and may include services to address homelessness, persons with physical and mental health, seniors, and youth.						

	Basis for Relative Priority	Through community participation and consultation of local stakeholder partners and organizations the need for Public Services for LMI and Special Needs was identified. Public Services offered by the city and partner non-profit organizations provide for vital and essential services for LMI households and families throughout the jurisdiction. Public services will also help to enhance education and improve living situations of LMI individuals and households in the jurisdiction.					
4	Priority Need Economic Development Name						
	Priority Level High						
	Extremely Low Low Moderate Non-housing Community Development						
	Geographic Areas Affected	Central Downtown Area					
	Associated Goals	4A. Provide for Small Business Assistance 4B. Planned Repayment of Section 108 Loan					
	Description	Provide for economic development opportunities that will help assist small businesses. Economic development initiatives that provide assistance for local businesses will include help for small businesses (micro-enterprises and, minority and women owned business enterprises.					
	Basis for Relative Priority	Through community participation and consultation of local stakeholder partners and organizations the need for economic development opportunities was identified. Unemployment and economic opportunities vary throughout the jurisdiction and the city will work to assist LMI areas with economic development opportunities.					

Narrative (Optional)

SP-30 Influence of Market Conditions – 91.215 (b)

Influence of Market Conditions

Affordable Housing	Market Characteristics that will influence
Туре	the use of funds available for housing type
Tenant Based Rental	Reductions in grants to the extremely poor, including individuals, seniors and
Assistance (TBRA)	families, along with the potential reductions in Section 8 rental assistance, are
	expected to increase the number of homeless.
TBRA for Non-	There is limited financial assistance for the elderly, low-income, or disabled.
Homeless Special	
Needs	
New Unit Production	There is a lack of available vacant land in Meriden to build affordable housing.
Rehabilitation	Using a portion of its CDBG funds and other public subsidies, the City provides
	below market interest rate loans to low to moderate income property owners
	(living within designated "Neighborhood Strategy Areas") for housing
	rehabilitation.
Acquisition,	Due to high costs of acquisition, this has not been a priority for the City of
including	Meriden.
preservation	

Table 49 - Influence of Market Conditions

Residents

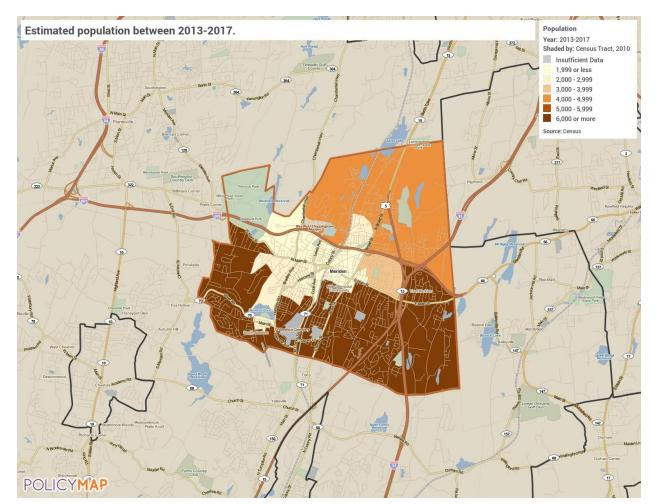
Since 2010, the population of Meriden has declined slightly by 0.4%, or 250 individuals. During that same time period, the number of households increased by 9.4%. This unequal growth rate between population and number of households' points to an overall decrease in the number of households. In New Hanover County the population grew by 0.6% and the households declined by 1.0%. In Connecticut, the population grew by 1.4% and households grew by 0.2%.

The median household income in Meriden grew by 6.5%. Unfortunately, due to inflation the actual purchasing power of residents has declined since 2010. According, to the Bureau of Labor Statistics, a household earning \$53,873 in 2010 has the same purchasing power as someone earning \$60,375 in 2017, a decrease in purchasing power of 5%. Statewide, the MHI increased from \$67,740 to \$73,781 but with inflation the purchasing power decreased by 2.8%. In New Hanover County, the MHI grew from \$61,114 to \$64,872 and purchasing power decreased by 6.3%.

Population

The following map shows the population of the city by census tract. Each year, the US Census Bureau adjusts the nation's census tracts and attempts to put approximately 4,000 people in each tract. This map does not display population density but it does show the way the population has changed since the

last census. Growth appears to be more common in the southern tracts while central tracts have a smaller population.



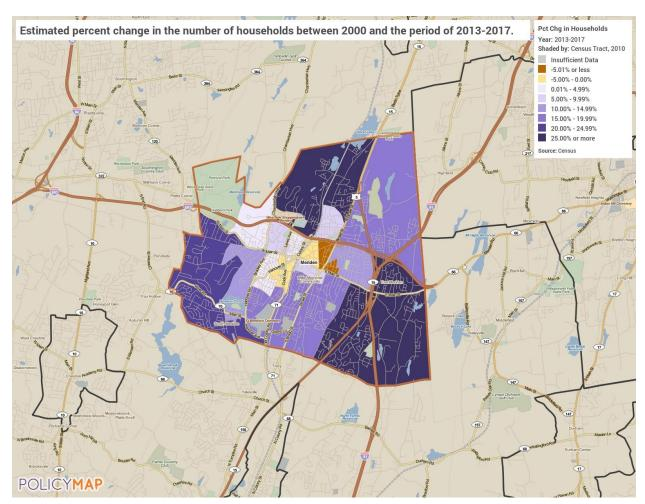
Source: 2013-2017 American Community Survey 5-Year Estimates

Population

Change in Population

As noted above, the City's population grew by 3.4% during this time period. That growth was not uniform throughout the City. The outer tracts saw significantly faster growth than most other areas, often 20% or more. Central tracts saw lower levels of growth and, in some cases, saw the population decrease. The fastest growing tracts, primarily tracts in the north central and southeastern corner, increased by over 25%.

Source: 2013-2017 American Community Survey 5-Year Estimates

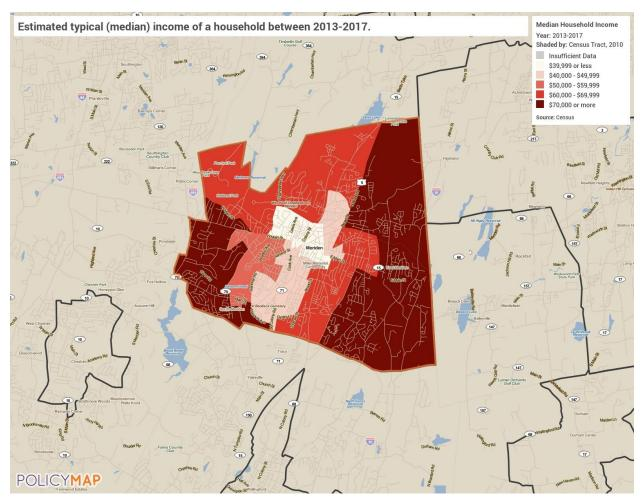


Population Change

Median Household Income

In the City of Meriden, a household's income appears to be linked to where that person lives. Tracts along the outside of the City, particularly in the east and southwest, have a significantly higher median household income than nearby tracts in the center of the City.

Source: 2013-2017 American Community Survey 5-Year Estimates

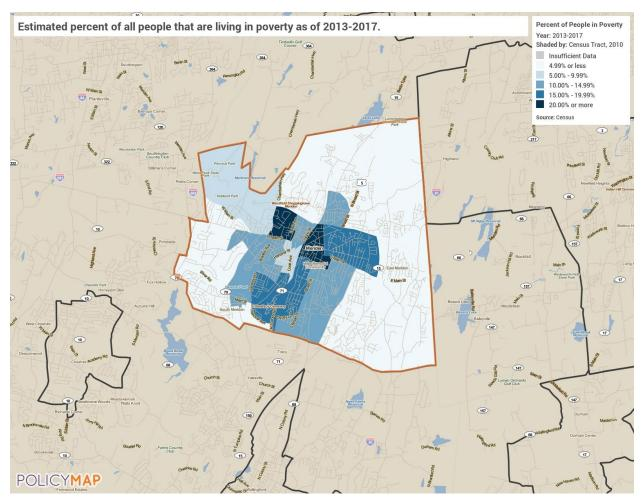


Median Household Income

Poverty

The following map shows that the areas with high poverty are also those that were identified above as having a low median household income. The poverty rate in several central tracts is over 20%, which is significantly higher than the outer tracts where the poverty rate is generally less than 5%. High poverty areas are of particular concern to the City, especially if those areas also have high concentrations of minority residents.

Source: 2013-2017 American Community Survey 5-Year Estimates



Poverty Level

SP-35 Anticipated Resources - 91.215(a)(4), 91.220(c)(1,2)

Introduction

The expected annual CDBG allocation for Program Year 46 (2020) is \$1,101,577 and has been confirmed as HUD made available municipal entitlement award amounts on the HUD Exchange.

Anticipated Resources

Program	Source of	Uses of Funds	Expe	cted Amour	nt Available Ye	ear 1	Expected	Narrative Description
	Funds		Annual Allocation: \$	Program Income: \$	Prior Year Resources: \$	Total: \$	Amount Available Remainder of ConPlan \$	
CDBG	public - federal	Acquisition Admin and Planning Economic Development Housing Public Improvements Public Services	1,101,577	0	66,585	1,168,162	4,406,308	Expected amount available for the remainder of the ConPlan is estimated to be four more years of the Citys current Five-Year Consolidated Plan.

Table 50 - Anticipated Resources

Explain how federal funds will leverage those additional resources (private, state and local funds), including a description of how matching requirements will be satisfied

The City makes efforts to leverage federal and state agency resources to meet the needs identified in its Consolidated Plan. The City has secured a Section 108 Loan of \$1,500,000 to leverage a \$300,000 DECD Brownfields Pilot grant and \$400,000 in U.S. EPA Brownfields funds to complete

demolition and environmental remediation of the former Insilco Factory H building at 77 Cooper and 104 Butler Streets. Redevelopment of the Meriden Green, Meriden Transit Center, and Factory H areas are projects that are being or were facilitated with HUD Challenge Grant funding as well as significant investment by the State of Connecticut. Additionally, the City has received a \$2,000,000 grant and \$2,000,000 loan from the Connecticut Department of Economic and Community Development, and a \$200,000 EPA Brownfields Grant for the remediation of the vacant Meriden Wallingford Hospital at 1 King Place. This structure is slated to be turned into mixed-use market rate development, with funds for the conceptual site reuse plan coming from a \$100,000 DECD Brownfield Area-wide Revitalization Planning Grant. The City also received a \$2,000,000 grant from the Connecticut Department of Economic and Community Development for demolition of the Mills Public Housing Project in downtown Meriden so that it can be turned into an extension of the Meriden Green. The relocation of Mills residents, as part of the overall housing and development plans for the TOD district in Meriden, has also resulted in millions of dollars of private investment in mixed use projects such as 24 Colony Street, Meriden Commons 1 & 2, and 11 Crown Street.

Several activities, including the Rental Assistance/Security Deposit Program run by New Opportunities, have also been able to leverage additional grant funds as a result of the CDBG funds allocated to them in the past.

The City leverages other sources of funding when possible to supplement CDBG projects and provide maximum assistance in meeting community needs.

If appropriate, describe publically owned land or property located within the jurisdiction that may be used to address the needs identified in the plan

The City has limited developable land, thus greatly affecting the ability to construct new affordable housing units. The City is actively involved in redevelopment efforts in its downtown that will provide new affordable housing as part of mixed-use development centered on an updated transit hub. Brownfield sites and vacant buildings – including 116 Cook Avenue, 1 King Place, 69 East Main Street, 11 Crown Street, and 121 Colony Street Rear – are being or have been assessed for environmental contaminants, remediated, repurposed and transferred to private partner organizations to be developed into usable, mixed-used developments with housing and economic development opportunities. The City is also assisting in completing site re-use planning projects by working with landowners of vacant or underutilized parcels in the downtown area.

Discussion

The "other funding source" is our Neighborhood Preservation Program (NPP) Revolving Loan Fund (RLF). The amount listed is the amount that is in the RLF as of submission of this annual plan. It is funding that is used solely for NPP, which provides low-interest, forbearance loans for owner

occupied rehabilitation projects. This fund is administered by the Rehabilitation Administration activity, as well as the general CDBG administration activity. The amount in the account is subject to change unexpectedly based on when new applications for loans are approved or when properties that received loans are transferred, hence triggering repayment. The RLF was initially capitalized with CDBG funds. All accomplishments are reported under IDIS Activity 622, NPP Loans 2011.

SP-40 Institutional Delivery Structure – 91.215(k)

Explain the institutional structure through which the jurisdiction will carry out its consolidated plan including private industry, non-profit organizations, and public institutions.

Responsible Entity	Responsible Entity Type	Role	Geographic Area Served
Community	Departments and	Economic	Jurisdiction
Development	agencies	Development	
		Non-homeless special	
		needs	
		neighborhood	
		improvements	
		public facilities	
		public services	
Meriden City Council	Government	Economic	Jurisdiction
		Development	
		Non-homeless special	
		needs	
		neighborhood	
		improvements	
		public facilities	
		public services	
Meriden Housing	PHA	Public Housing	Jurisdiction
Authority			
United Way of Meriden	Non-profit	Homelessness	Jurisdiction
& Wallingford	organizations	Non-homeless special	
		needs	
Rushford	Non-profit	Non-homeless special	Jurisdiction
	organizations	needs	
		public services	

Table 51 - Institutional Delivery Structure

Assess of Strengths and Gaps in the Institutional Delivery System

The City of Meriden's institutional structure is designed so that the City Manager, appointed by City Council, is responsible for the daily operations of the City. The Office of Community Development is located within the City Manager's Office and serves as the lead entity in carrying out Consolidated Plan objectives.

The Grants Administrator is responsible for the coordination, oversight and general monitoring of all Community Development activities. As administrator of the CDBG funds, the Grants Administrator ensures compliance with federal regulations through its review of grant application funding requests,

recipient contracts, quarterly performance reports, and sub-grantee monitoring. All financial and purchasing transactions are conducted through the City's Finance Department. All financial transactions are subject to the annual audit.

Each year, the City seeks proposals from city departments and non-profit organizations that provide community development related services. The Community Development Department coordinated with various public, private, and non-profit agencies in carrying out its activities. Collaboration between local, county, and state agencies is important in successfully carrying out the goals and objectives identified in the Consolidated Plan and addressing community needs. It is essential that the City foster and maintain partnerships with other public and private agencies for the successful delivery of its housing and community development programs.

Sub-recipients administer and implement programs funded through the City's CDBG program and play a key role in delivering services to the public and providing programs essential to the community such as homeless services, youth programs, domestic violence assistance, and special needs services.

Private entities effectively support the delivery of programs and services by offering additional resources that can be leveraged to supplement existing services or fill in the service and funding gaps. The City of Meriden continued to seek additional funding sources for housing and community development activities when possible.

Several steps were taken to ensure coordination between public and private housing, health, and social service agencies during the program year. Each of these steps helped facilitate information exchange between the City and those providing public services. The following steps were taken to enhance coordination amongst agencies:

- Community Development proposals are reviewed by the Human Services Committee.
- The Grants Administrator met with sub-recipients, as needed, in person during the program year. Sub- recipients are required to attend a Human Services Committee Hearing, which is held at the beginning of theannual planning process. Quarterly Reports are monitored on an on-going basis.

The Grants Administrator participated in and monitored several ongoing activities resulting in enhanced cooperation and coordination between the City and private and non-profit entities working to promote and develop affordable and special needs housing.

Availability of services targeted to homeless persons and persons with HIV and mainstream services

Homelessness Prevention	Available in the	Targeted to	Targeted to People					
Services	Community	Homeless	with HIV					
Homelessness Prevention Services								
Counseling/Advocacy	X	X						
Legal Assistance	X	Χ						
Mortgage Assistance	Х	Х						
Rental Assistance	X	Х						
Utilities Assistance	Х							
	Street Outreach Se	ervices						
Law Enforcement	Х							
Mobile Clinics								
Other Street Outreach Services								
	Supportive Serv	rices						
Alcohol & Drug Abuse								
Child Care	X							
Education	Х	Х						
Employment and Employment								
Training	X	Χ						
Healthcare								
HIV/AIDS			X					
Life Skills								
Mental Health Counseling								
Transportation	Х	Х						
	Other							
= 11	C. Hamalass Dravantian C							

Table 52 - Homeless Prevention Services Summary

Describe how the service delivery system including, but not limited to, the services listed above meet the needs of homeless persons (particularly chronically homeless individuals and families, families with children, veterans and their families, and unaccompanied youth)

The City does not receive HOME or ESG grants but supports efforts to address the needs of homeless persons and persons with special needs by funding various public service programs through its CDBG program. The City provides assistance to several private non-profit organizations whose missions are to provide temporary and transitional housing for homeless persons, persons at risk or being homeless, or persons with special needs. Grant funding from the City to these organizations also assists in the provision of necessary services, including counseling and referral services for achieving self-sufficiency.

Describe the strengths and gaps of the service delivery system for special needs population and persons experiencing homelessness, including, but not limited to, the services listed above

The Meriden Housing Authority (MHA) utilized various resources in addressing continuum of care needs. The Housing Authority has found that providing rental subsidies to households below 80% of median income is the most cost effective and practical means to address homelessness.

In addition to public service activities funded through CDBG, the State Department of Health and Human Services directly benefits the homeless through its Shelter Plus Care program and The Rushford Center also provides outreach services with the purpose of enrolling homeless individuals in service programs. The Rushford Center provides outreach services through a DMHAS PATH grant. The PATH program focuses on individuals with a serious mental illness.

The Meriden Housing Authority directly benefits very-low and extremely-low households in need of housing through its Housing Choice Voucher Program (HCV). HCVs also address the needs of individuals and households who are at-risk of homelessness or have special needs.

Meriden recognizes that supportive services are critical in making the transition into permanent housing and independent living. Funding organizations that provide related services to the homeless and special needs population continued to be a high priority.

Provide a summary of the strategy for overcoming gaps in the institutional structure and service delivery system for carrying out a strategy to address priority needs

In order to overcome gaps in institutional structure and enhance coordination, the City continues to forge and maintain successful partnerships with a broad spectrum of local, regional, state, national, and federal agencies.

The Grants Administrator and the Economic Development Director will continue to improve coordination with other City Departments by meeting regularly with division and Department heads to review progress on activities related to revitalization of Meriden. The Grants Administrator will also improve communications with the public by posting key documents on the City website and by distributing news and items of interest to CDBG sub-recipients via email.

SP-45 Goals Summary – 91.215(a)(4)

Goals Summary Information

Sort Order	Goal Name	Start Year	End Year	Category	Geographic Area	Needs Addressed	Funding	Goal Outcome Indicator
1	1A. Expand Public	2020	2024	Non-Housing	Central	Expand/Improve	CDBG:	Public Facility or Infrastructure
	Infrastructure			Community	Downtown	Public Infrastructure	\$670,754	Activities other than
				Development	Area	& Facilities		Low/Moderate Income Housing
								Benefit:
								25000 Persons Assisted
2	1B. Improve Public	2020	2024	Non-Housing	Central	Expand/Improve	CDBG:	Public Facility or Infrastructure
	Infrastructure			Community	Downtown	Public Infrastructure	\$670,754	Activities other than
	Capacity			Development	Area	& Facilities		Low/Moderate Income Housing
								Benefit:
								25000 Persons Assisted
3	1C. Improve Access	2020	2024	Non-Housing	Central	Expand/Improve	CDBG:	Public Facility or Infrastructure
	to Public Facilities			Community	Downtown	Public Infrastructure	\$670,754	Activities other than
				Development	Area	& Facilities		Low/Moderate Income Housing
								Benefit:
								25000 Persons Assisted
4	2A. Preserve Existing	2020	2024	Affordable	Central	Preserve & Expand	CDBG:	Homeowner Housing
	Homeowner &			Housing	Downtown	Affordable Housing	\$717,585	Rehabilitated:
	Rental Hsg Units				Area			25 Household Housing Unit
5	2B. Provide Code	2020	2024	Affordable	Central	Preserve & Expand	CDBG:	Housing Code
	Enforcement in LMI			Housing	Downtown	Affordable Housing	\$717,585	Enforcement/Foreclosed
	Neighborhoods				Area			Property Care:
								25000 Household Housing Unit

Sort Order	Goal Name	Start Year	End Year	Category	Geographic Area	Needs Addressed	Funding	Goal Outcome Indicator
6	2C. Provide for	2020	2024	Affordable	Central	Preserve & Expand	CDBG:	Homeowner Housing Added:
	Homeownership			Housing	Downtown	Affordable Housing	\$400,000	20 Household Housing Unit
	Assistance				Area			
								Direct Financial Assistance to
								Homebuyers:
								40 Households Assisted
7	3A. Provide	2020	2024	Non-Homeless	Central	Public Services &	CDBG:	Public service activities other
	Supportive Services			Special Needs	Downtown	Quality of Life	\$590,458	than Low/Moderate Income
	for Special Needs				Area	Improvements		Housing Benefit:
								110000 Persons Assisted
8	3B. Provide Vital	2020	2024	Non-Housing	Central	Public Services &	CDBG:	Public service activities other
	Services for LMI			Community	Downtown	Quality of Life	\$590,458	than Low/Moderate Income
	Households			Development	Area	Improvements		Housing Benefit:
								110000 Persons Assisted
9	4A. Provide for Small	2020	2024	Non-Housing	Central	Economic	CDBG:	Businesses assisted:
	Business Assistance			Community	Downtown	Development	\$100,000	50 Businesses Assisted
				Development	Area			
10	4B. Planned	2020	2024	Non-Housing	Central	Economic	CDBG:	Other:
	Repayment of			Community	Downtown	Development	\$446,122	1 Other
	Section 108 Loan			Development	Area			

Table 53 – Goals Summary

Goal Descriptions

1	Goal Name	1A. Expand Public Infrastructure								
	Goal	Expand public infrastructure through development activities for LMI persons and households. Activities can include adding								
	Description	ADA compliance for curb ramps and sidewalks and roadway expansion projects.								
2										
	Goal	Improve access to public infrastructure through development activities for LMI persons and households. Public								
	Description	infrastructure activities include improvements to infrastructure in the jurisdiction such as roadway resurfacing an								
		improvements to curbs and ramps on sidewalks for ADA compliance.								
3	Goal Name	1C. Improve Access to Public Facilities								
	Goal	Expand and improve access to public facilities through development activities for LMI persons and households and for								
	Description	special needs population (elderly, persons with a disability, victims of domestic abuse, etc.). Public facilities may include								
		neighborhood facilities, community centers and parks and recreation facilities.								
4	Goal Name	2A. Preserve Existing Homeowner & Rental Hsg Units								
	Goal	Provide for owner occupied housing rehabilitation in target areas of the jurisdiction. These activities will benefit LMI								
	Description	households.								
5	Goal Name	2B. Provide Code Enforcement in LMI Neighborhoods								
	Goal	Provide for residential code enforcement activities in the jurisdiction for LMI households. These activities will help to								
	Description	maintain the housing in the community and assist them to avoid code violations that help to keep homes safe.								
6	Goal Name	2C. Provide for Homeownership Assistance								
	Goal	Provide for new affordable homeownership assistance such as the construction of new housing units for homebuyers or								
	Description	direct financial assistance.								
7	Goal Name	3A. Provide Supportive Services for Special Needs								
	Goal	Provide supportive services for low income and special needs populations in the jurisdiction. Public services will target LMI								
	Description	citizens and may include services to address homelessness, persons with physical and mental health disabilities, the elderly,								
		and the youth. Services may also include recreational programs for special needs populations, and education and health								
		programs for special needs households.								

8	Goal Name	3B. Provide Vital Services for LMI Households
	Goal Description	Provide supportive services for low- to moderate-income households in the jurisdiction. Public services will include: fair housing awareness, crime prevention programs, case management for emergency assistance, employment programs, and health programs.
9	Goal Name	4A. Provide for Small Business Assistance
	Goal Description	Provide economic development support using funds to assist small businesses in the jurisdiction.
10	Goal Name	4B. Planned Repayment of Section 108 Loan
	Goal Description	Provide funds for the repayment of the Section 108 loan in connection with demolition and environmental remediation of the former Insilco Factory H building site.

Estimate the number of extremely low-income, low-income, and moderate-income families to whom the jurisdiction will provide affordable housing as defined by HOME 91.315(b)(2)

Over the course of the 5-Year Consolidated Planning period, the City estimates it will assist low- and moderate-income households with these housing efforts:

Homeowner Housing Rehabilitated: 25 Household Housing Unit

Homeowner Housing Added: 20 Household Housing Unit

Direct Financial Assistance to Homebuyers: 40 Households Assisted

SP-50 Public Housing Accessibility and Involvement – 91.215(c)

Need to Increase the Number of Accessible Units (if Required by a Section 504 Voluntary Compliance Agreement)

Need: Shortage of affordable housing for all eligible populations.

Strategy #1: Maximize the number of affordable units available to the MHA within its current resources by:

- Reducing turnover time for vacated public housing units;
- Seeking replacement of public housing units lost to the inventory through mixed-finance development;
- Maintaining or increasing Section 8 lease-up rates by establishing payment standards that will
 enable families to rent throughout the jurisdiction;
- Undertaking measures to ensure access to affordable housing among families assisted by MHA, regardless of unit size required;
- Maintaining or increasing Section 8 lease-up rates by marketing the program to owners, particularly those outside of areas of minority and poverty concentration; and
- Participating in the Consolidated Plan development process to ensure coordination with broader community development strategies.

Strategy #2: Increase the number of affordable housing units by:

- Applying for additional Section 8 units should they become available;
- Leveraging affordable housing resources in the community through the creation of mixed finance housing;
- Pursuing housing resources other than public housing or Section 8 tenant-based assistance;
- Implementing project-based Section 8 voucher program consistent with revised statutes; and
- Amending Section 8 Administrative Plan to allow and promote use of project-based vouchers in neighborhoods that are under a comprehensive revitalization and at other mixed-finance developments.

Need: Specific Family Types: Families at or below 50% of Median Area Income

Adopt rent policies to support and encourage work

Other Housing Needs & Strategies:

The MHA will continue to implement a project-based Section 8 Program (PBV) track designed to work in tandem with other sources of affordable housing finance.

Given the historic under-funding of modernization, the MHA will be looking at ways to leverage resources to redevelop its public housing portfolio. Re-establishing a stable and viable housing portfolio is a major priority for the MHA over the development of incremental units but will not preclude supporting opportunities to assist other entities in the expansion of affordable housing in Meriden.

Activities to Increase Resident Involvements

MHA conducted a series of meetings with residents and management staff. These meetings brought up two main areas of concern voiced by residents: safety and security, and major repairs or replacement. With a list of specific resident concerns, the MHA can continue to work with residents to address concerns.

Is the public housing agency designated as troubled under 24 CFR part 902?

No

Plan to remove the 'troubled' designation

Not applicable as the PHA is not designated as troubled.

SP-55 Barriers to affordable housing - 91.215(h)

Barriers to Affordable Housing

Though public policies are meant to address the overall needs of citizens in Meriden, there are times where they may have a negative effect on certain aspects of the community, which in this case, are affordable housing and residential investment. Affordable housing and public and private residential investments are key components in furthering fair housing in any community. In part, to identify these negative effects and further the purposes of the Fair Housing Act, the U.S. Department of Housing and Urban Development (HUD) made it a legal requirement that entitlement grantees, such as the City of Meriden, to affirmatively further fair housing. The primary tool communities have for identifying contributing factors for these barriers to fair housing is the Analysis of Impediments to Fair Housing Choice (AI). The overall goal of the AI is to review and assess impediments to fair housing within Meriden. HUD recently proposed an updated definition of "fair housing choice" as allowing individuals and families to have the opportunity and options to live where they choose, within their means, without unlawful discrimination related to race, color, religion, sex, familial status, national origin, or disability." Fair housing choice would consist of three components:

- Protected Choice (Absence of discrimination)
- Actual Choice (Affordable housing options exist; information and resources available)
- Quality Choice (Available and affordable housing is decent, safe, and sanitary, and, accessible)

In the 2020, an AI report was developed in conjunction with this Consolidated Plan. It evaluates Meriden's current fair housing legal status, and its and public and private fair housing programs and activities and provides recommendations for fair housing initiatives critical to ensuring equal housing opportunity within the City. The following impediments to fair housing related were identified:

- Concentration of Sub-Standard Housing
- Shortage of Public Housing Funds
- High Number of Cost Burdened Renter Households
- Lack of Vacant Developable Land
- Older Housing Stock
- Shortage of Affordable Housing
- The City Faces a Growing Aging Population

Strategy to Remove or Ameliorate the Barriers to Affordable Housing

The City must be diligent in working with the private and non-for-profit housing sectors to offer up solutions with an increased emphasis on public/private partnerships that meet a range of changing housing needs. These efforts include intensifying residential density near transit hubs;

accommodating working from home as that becomes more common; and employer housing supported programs.

The City of Meriden has identified the following as strategic actions to address barriers to affordable housing:

- Expand the Boundaries of Active Adult Cluster Development Zone.
- Continue the NPP Program offering Low Interest Loans.
- Expand the Meriden Match Boundaries and Uses to Include Affordable Housing.
- Increase the Supply of Decent and Affordable Housing.
- Continue Strong Support for Homeless and Related Housing Need Activities.
- Incentivize New Affordable Housing and Renovation Permit Fees.
- Support Rehabilitation Projects Within the Target Area.
- Facilitate Approval Process for Affordable Housing Projects.
- Reform Development, Zoning and Regulatory Policies to Facilitate Increased Housing.
- Expand Public Incentives for Development that Offer Above Median Wages.

SP-60 Homelessness Strategy – 91.215(d)

Reaching out to homeless persons (especially unsheltered persons) and assessing their individual needs

To address its homelessness objectives, the City will allocate resources towards the provision of housing and counseling services to individuals who are either homeless or are at risk of becoming homeless. The Women and Families Center's "Project Reach" directly benefits runaway, homeless and at-risk youth ages 12-24 by seeking out youth where they congregate and providing supportive services to build self-sufficiency and identify stable, long-term housing. The program also provides transitional housing services to young adults, economic training, and independence through job readiness programs and education. Also, the Shelter Now activity provides shelter to homeless persons while also supporting a portion of the full-time case management position. This position provides support and coordinates service assistance for Shelter residents. Services including implementing individual evaluations, working with participants to develop activities to reach their goals, providing necessary intervention and cultivating and maintaining program links with area social service agencies, medical providers and appropriate support programs, helping to get residents into treatment, securing a job and enrolling in school.

Addressing the emergency and transitional housing needs of homeless persons

The following organizations specifically address the homeless needs identified in the Consolidated Plan:

- Joy Unlimited Outreach Ministries Breaking of Bread
- Meriden-Wallingford Chrysalis, Inc. Self Sufficiency Program
- New Opportunities Security Deposit Program
- New Opportunities Shelter Now Program
- Meriden Soup Kitchen
- Child Guidance Clinic
- Women and Families Center Project Reach
- The Salvation Army Comprehensive Emergency Assistance Program

The Meriden Housing Authority (MHA) also works to address homelessness in the City of Meriden. MHA is responsible for providing decent, safe and sanitary housing for individuals residing in Meriden with low and moderate incomes. The Meriden Housing Authority has the following goals to address homeless needs and to prevent homelessness:

- "Expand the supply of assisted housing"
- "Increase assisted housing choices"
- "Promote self-sufficiency and asset development of families and individuals"
- "Ensure equal opportunity in housing for all Americans"

The Meriden Housing Authority will address homelessness by providing Section 8 vouchers and to provide first time homeowner loan assistance aimed at transitioning residents from public housing into the private housing market. The Meriden Housing Authority will apply if funds are available for new Section 8 Certificates or vouchers for households experience severe cost burden.

Helping homeless persons (especially chronically homeless individuals and families, families with children, veterans and their families, and unaccompanied youth) make the transition to permanent housing and independent living, including shortening the period of time that individuals and families experience homelessness, facilitating access for homeless individuals and families to affordable housing units, and preventing individuals and families who were recently homeless from becoming homeless again.

To end chronic homelessness, the City intends to support public service projects that provide counseling and support services to the homeless. These programs include the Meriden-Wallingford Chrysalis, Inc. Self Sufficiency Program, Shelter NOW, and Women and Family Center - Project Reach. In addition, the City will support the Child Guidance Clinic and Project Reach, which provide counseling to at-risk youth in order to alleviate future behavioral and other developmental problems that could lead to chronic homelessness.

Help low-income individuals and families avoid becoming homeless, especially extremely low-income individuals and families who are likely to become homeless after being discharged from a publicly funded institution or system of care, or who are receiving assistance from public and private agencies that address housing, health, social services, employment, education or youth needs

The Meriden Housing Authority has found that providing rental subsidies to households below 80% of the median income level for the area is the most cost effective and practical means to address pending homelessness. The Meriden Housing Authority will secure additional Section 8 Housing Assistance vouchers as they become available so that more individuals can be served. Project Reach will also play a critical role in identifying youth who are in unstable living environments and are at risk of becoming homeless in order to divert them from the shelter system. Advocacy Academy will also receive support for its programming to provide necessary services to Spanish-speaking families, with a focus on families and children with mental health disabilities. The Salvation Army Emergency Assistance Program and the New Opportunities Rental Assistance/Security Deposit Program can also provide payments directly to landlords or utility companies to assist renters in jeopardy of becoming homeless due to a financial emergency.

SP-65 Lead based paint Hazards – 91.215(i)

Actions to address LBP hazards and increase access to housing without LBP hazards

Funding provided to City staff through the Housing category will in part cover housing inspections throughout targeted geographic areas in Meriden, and will address lead paint hazards as needed. Homes issued CDBG-backed loans through the Neighborhood Preservation Program with children younger than six years old residing in them will be tested for lead based paint hazards if any work is to be performed that would pose a potential hazard to occupants.

How are the actions listed above related to the extent of lead poisoning and hazards?

Only a relatively small percentage of the housing stock was built since 1980, less than 19%. There are currently over 21,000 housing units that were built before 1980 making up 81%. These homes are at an increased risk of Lead-Based Paint Hazard and may need significant remediation during any rehabilitation that may occur as they age.

Discussion with a representative from the Meriden Department of Health and Human Services, indicates that Meriden may have a high level of reported cases in part because lead screening is required for Kindergarten entry.

How are the actions listed above integrated into housing policies and procedures?

The City works collaboratively with the LAMPP project to reduce residential lead hazards for low-income children under six years old. LAMPP has access to several federal funding programs that will be used to conduct risk assessments and inspections of housing units within targeted communities, provide lead hazard control education to families and property owners within targeted communities and provide property owners with financial assistance to rehabilitate housing units in targeted communities with identified lead hazards. Meriden is one of the target communities for the LAMPP activities. The City maintains programs in lead poisoning prevention and regulation enforcement through its Health Department. Meriden supports housing preservation and improvement through enforcement of a housing code and a Certificate of Apartment Occupancy program.

SP-70 Anti-Poverty Strategy - 91.215(j)

Jurisdiction Goals, Programs and Policies for reducing the number of Poverty-Level Families

Provide those in need of temporary housing and counseling services, including adults and children who are victims of domestic violence and sexual abuse, access to needed services in Meriden. Projects will provide a suitable living environment by making services accessible to needy individuals. Further, employment training, entrepreneurship programming, literacy training for both children and non-English speakers are all designed to provide residents with the skills and knowledge to improve the quality of their life as well as their families.

How are the Jurisdiction poverty reducing goals, programs, and policies coordinated with this affordable housing plan

The City recognizes the interrelationship between housing and economic opportunities and the need to pursue both in order to assist households in attaining self-sufficiency. While the City has defined four priority needs, they are not separate or isolated strategies. The City believes these strategies are interrelated and impact, reinforce and contribute to each other to achieve the common goal of a viable, vibrant City. The health of the downtown, its special needs populations, and the community at large cannot be artificially separated, as they are an integral part of the whole. The betterment and improvement of any part inevitably contributes to the betterment of the other segments of the community. The City believes the implementation of the affordable housing, neighborhood revitalization through public facilities and infrastructure improvement, economic development activities and vital public services to LMI households and special needs populations outlined in this Plan will help reduce the number of households in poverty. This is due to the interrelationship of suitable, decent housing and an individual's employability.

SP-80 Monitoring – 91.230

Describe the standards and procedures that the jurisdiction will use to monitor activities carried out in furtherance of the plan and will use to ensure long-term compliance with requirements of the programs involved, including minority business outreach and the comprehensive planning requirements

The City of Meriden Community Development Office is responsible for the overall administration and implementation of the City's CDBG Program. The City maintains records of program accomplishments, funding spent, population served, housing units rehabilitated, and other information in the HUD-provided IDIS reporting system.

Per the requirements of 24 CFR Part 91.230, the City monitors all CDBG subrecipients and City Departments to ensure that all Plan activities are carried out in compliance with program requirements. The City evaluates the performance of each sub-grantee and City Department based on the specific milestones outlined in each project proposal. Progress towards those goals is reported on a quarterly and on an annual basis. The Grants Administrator also conducts annual on-site visits to CDBG funded Public Service Agency to ensure compliance with applicable regulations and to review progress toward goals outlined in their application for funding. The Grants Administrator works in cooperation with other city staff, Council, and the Mayorto ensure the success of the program. The group assists, for example, by identifying needs, advising on program guidelines, and overseeing activities funded by the CDBG program.

Expected Resources

AP-15 Expected Resources – 91.220(c)(1,2)

Introduction

The expected annual CDBG allocation for Program Year 46 (2020) is \$1,101,577 and has been confirmed as HUD made available municipal entitlement award amounts on the HUD Exchange.

Anticipated Resources

Program	Source of	Uses of Funds	Expe	cted Amour	nt Available Ye	ear 1	Expected	Narrative Description
	Funds		Annual Allocation: \$	Program Income: \$	Prior Year Resources: \$	Total: \$	Amount Available Remainder of ConPlan \$	
CDBG	public - federal	Acquisition Admin and Planning Economic Development Housing Public Improvements Public Services	1 101 577	0	66 585	1 168 162	4 406 308	Expected amount available for the remainder of the ConPlan is estimated to be four more years of the Citys current Five-Year Consolidated Plan.
		Public Services	1,101,577	0	66,585	1,168,162	4,406,308	

Table 54 - Expected Resources - Priority Table

Explain how federal funds will leverage those additional resources (private, state and local funds), including a description of how matching requirements will be satisfied

The City makes efforts to leverage federal and state agency resources to meet the needs identified in its Consolidated Plan. The City has secured a Section 108 Loan of \$1,500,000 to leverage a \$300,000 DECD Brownfields Pilot grant and \$400,000 in U.S. EPA Brownfields funds to complete demolition and environmental remediation of the former Insilco Factory H building at 77 Cooper and 104 Butler Streets. Redevelopment of the Meriden Green, Meriden Transit Center, and Factory H areas are projects that are being or were facilitated with HUD Challenge Grant funding as well as significant investment by the State of Connecticut. Additionally, the City has received a \$2,000,000 grant and \$2,000,000 loan from the Connecticut Department of Economic and Community Development, and a \$200,000 EPA Brownfields Grant for the remediation of the vacant Meriden Wallingford Hospital at 1 King Place. This structure is slated to be turned into mixed-use market rate development, with funds for the conceptual site reuse plan coming from a \$100,000 DECD Brownfield Area-wide Revitalization Planning Grant. The City also received a \$2,000,000 grant from the Connecticut Department of Economic and Community Development for demolition of the Mills Public Housing Project in downtown Meriden so that it can be turned into an extension of the Meriden Green. The relocation of Mills residents, as part of the overall housing and development plans for the TOD district in Meriden, has also resulted in millions of dollars of private investment in mixed use projects such as 24 Colony Street, Meriden Commons 1 & 2, and 11 Crown Street.

Several activities, including the Rental Assistance/Security Deposit Program run by New Opportunities, have also been able to leverage additional grant funds as a result of the CDBG funds allocated to them in the past.

The City leverages other sources of funding when possible to supplement CDBG projects and provide maximum assistance in meeting community needs.

If appropriate, describe publically owned land or property located within the jurisdiction that may be used to address the needs identified in the plan

The City has limited developable land, thus greatly affecting the ability to construct new affordable housing units. The City is actively involved in redevelopment efforts in its downtown that will provide new affordable housing as part of mixed-use development centered on an updated transit hub. Brownfield sites and vacant buildings – including 116 Cook Avenue, 1 King Place, 69 East Main Street, 11 Crown Street, and 121 Colony Street Rear – are being or have been assessed for environmental contaminants, remediated, repurposed and transferred to private partner organizations to be developed into usable, mixed-used developments with housing and economic development opportunities. The City is also assisting in completing site re-use planning projects by working with landowners of vacant or underutilized parcels in the downtown area.

Discussion

The "other funding source" is our Neighborhood Preservation Program (NPP) Revolving Loan Fund (RLF). The amount listed is the amount that is in the RLF as of submission of this annual plan. It is funding that is used solely for NPP, which provides low-interest, forbearance loans for owner occupied rehabilitation projects. This fund is administered by the Rehabilitation Administration activity, as well as the general CDBG administration activity. The amount in the account is subject to change unexpectedly based on when new applications for loans are approved or when properties that received loans are transferred, hence triggering repayment. The RLF was initially capitalized with CDBG funds. All accomplishments are reported under IDIS Activity 622, NPP Loans 2011.

Annual Goals and Objectives

AP-20 Annual Goals and Objectives

Goals Summary Information

Sort	Goal Name	Start	End	Category	Geographic	Needs Addressed	Funding	Goal Outcome Indicator
Order		Year	Year		Area			
1	1A. Expand Public	2020	2024	Non-Housing	Central	Expand/Improve	CDBG:	Public Facility or Infrastructure
	Infrastructure			Community	Downtown	Public Infrastructure	\$140,809	Activities other than Low/Moderate
				Development	Area	& Facilities		Income Housing Benefit: 5000
								Persons Assisted
2	1B. Improve Public	2020	2024	Non-Housing	Central	Expand/Improve	CDBG:	Public Facility or Infrastructure
	Infrastructure			Community	Downtown	Public Infrastructure	\$140,809	Activities other than Low/Moderate
	Capacity			Development	Area	& Facilities		Income Housing Benefit: 5000
								Persons Assisted
3	1C. Improve Access	2020	2024	Non-Housing	Central	Expand/Improve	CDBG:	Public Facility or Infrastructure
	to Public Facilities			Community	Downtown	Public Infrastructure	\$140,809	Activities other than Low/Moderate
				Development	Area	& Facilities		Income Housing Benefit: 5000
								Persons Assisted
4	2A. Preserve	2020	2024	Affordable	Central	Preserve & Expand	CDBG:	Homeowner Housing Rehabilitated:
	Existing			Housing	Downtown	Affordable Housing	\$190,176	5 Household Housing Unit
	Homeowner &				Area			
	Rental Hsg Units							
5	2B. Provide Code	2020	2024	Affordable	Central	Preserve & Expand	CDBG:	Housing Code
	Enforcement in LMI			Housing	Downtown	Affordable Housing	\$190,176	Enforcement/Foreclosed Property
	Neighborhoods				Area			Care: 5000 Household Housing Unit

Sort	Goal Name	Start	End	Category	Geographic	Needs Addressed	Funding	Goal Outcome Indicator
Order		Year	Year		Area			
7	3A. Provide	2020	2024	Non-Homeless	Central	Public Services &	CDBG:	Public service activities other than
	Supportive Services			Special Needs	Downtown	Quality of Life	\$124,750	Low/Moderate Income Housing
	for Special Needs				Area	Improvements		Benefit: 22000 Persons Assisted
8	3B. Provide Vital	2020	2024	Non-Housing	Central	Public Services &	CDBG:	Public service activities other than
	Services for LMI			Community	Downtown	Quality of Life	\$124,750	Low/Moderate Income Housing
	Households			Development	Area	Improvements		Benefit: 22000 Persons Assisted
10	4B. Planned	2020	2024	Non-Housing	Central	Economic	CDBG:	Other: 1 Other
	Repayment of			Community	Downtown	Development	\$105,000	
	Section 108 Loan			Development	Area			

Table 55 – Goals Summary

Goal Descriptions

1	Goal Name	1A. Expand Public Infrastructure				
	Goal Description	Expand public infrastructure through development activities for LMI persons and households. Activities can include adding ADA compliance for curb ramps and sidewalks and roadway expansion projects.				
2	Goal Name	1B. Improve Public Infrastructure Capacity				
	Goal Description	Improve access to public infrastructure through development activities for LMI persons and households. Public infrastructure activities include improvements to infrastructure in the jurisdiction such as roadway resurfacing and improvements to curbs and ramps on sidewalks for ADA compliance.				
3	Goal Name	1C. Improve Access to Public Facilities				
	Goal Description	Expand and improve access to public facilities through development activities for LMI persons and households and for special needs population (elderly, persons with a disability, victims of domestic abuse, etc.). Public facilities may include				
		neighborhood facilities, community centers and parks and recreation facilities.				

4	Goal Name	2A. Preserve Existing Homeowner & Rental Hsg Units						
	Goal Description	Provide for owner occupied housing rehabilitation in target areas of the jurisdiction. These activities will benefit LMI households.						
5	Goal Name	2B. Provide Code Enforcement in LMI Neighborhoods						
	Goal Description	Provide for residential code enforcement activities in the jurisdiction for LMI households. These activities will help to maintain the housing in the community and assist them to avoid code violations that help to keep homes safe.						
7	Goal Name	3A. Provide Supportive Services for Special Needs						
	Goal Description	Provide supportive services for low income and special needs populations in the jurisdiction. Public services will target LMI citizens and may include services to address homelessness, persons with physical and mental health disabilities, the elderly, and the youth. Services may also include recreational programs for special needs populations, and education and health programs for special needs households.						
8	Goal Name	3B. Provide Vital Services for LMI Households						
	Goal Description	Provide supportive services for low- to moderate-income households in the jurisdiction. Public services will include: fair housing awareness, crime prevention programs, case management for emergency assistance, employment programs, and health programs.						
10	Goal Name	4B. Planned Repayment of Section 108 Loan						
	Goal Description	Provide funds for the repayment of the Section 108 loan in connection with demolition and environmental remediation of the former Insilco Factory H building site.						

Projects

AP-35 Projects - 91.220(d)

Introduction

Projects to be carried out in Program Year 46 (PY 2020) are listed below.

Projects

#	Project Name
1	CDBG: Administration
2	CDBG: Public Facilities & Infrastructure
3	CDBG: Public Services
4	CDBG: Housing Programs
5	CDBG: Economic Development

Table 56 - Project Information

Describe the reasons for allocation priorities and any obstacles to addressing underserved needs

All funding allocations have been made consistent with priority needs in the City of Meriden pursuant to the Consolidated Plan, Citizen Participation Plan, Annual Plan Allocation Process, and the Allocation Contingency Plan. The Citizen Participation Plan and the Allocation Contingency Plan can be found in the Appendices. Every effort was made to ensure that the most vulnerable residents of Meriden (youth, elderly, disabled, homeless/at-risk of homelessness, non-English speakers, individuals and families battling substance abuse, individuals/families experiencing domestic abuse) are the beneficiaries of Program Year 46 CDBG funding. Unfortunately, the amount of funds requested for activities significantly exceeds the amount of funds available.

AP-38 Project Summary

Project Summary Information

1	Project Name	CDBG: Administration	
	Target Area	Central Downtown Area	
1B. Improve Public Into 1C. Improve Access to 2A. Preserve Existing 2B. Provide Code Enfo 3A. Provide Supportiv 3B. Provide Vital Serv		1A. Expand Public Infrastructure 1B. Improve Public Infrastructure Capacity 1C. Improve Access to Public Facilities 2A. Preserve Existing Homeowner & Rental Hsg Units 2B. Provide Code Enforcement in LMI Neighborhoods 3A. Provide Supportive Services for Special Needs 3B. Provide Vital Services for LMI Households 4B. Planned Repayment of Section 108 Loan	
Preserve & Expand Affordable Housing		Public Services & Quality of Life Improvements	
	Funding	CDBG: \$118,000	
Description Citywide administration of the		Citywide administration of the CDBG program in the 2020 PY.	
Target Date 6/30/2021		6/30/2021	
	Estimate the number and type of families that will benefit from the proposed activities	N/A	
		Central Downtown Area& Citywide LMI Areas	
	Planned Activities	Staff salaries, planning, general admin of the CDBG program in PY 2020.	
2	Project Name	CDBG: Public Facilities & Infrastructure	
	Target Area	Central Downtown Area	
	Goals Supported	1A. Expand Public Infrastructure 1B. Improve Public Infrastructure Capacity 1C. Improve Access to Public Facilities	
Needs Addressed Expand/Improve Public Infrastructure & Fac		Expand/Improve Public Infrastructure & Facilities	
Funding CDBG: \$378,178		CDBG: \$378,178	
	Description	The city will work to expand and improve access to public infrastructure through development activities for LMI persons and households. The city will also expand and improve access to public facilities through development activities for LMI persons and households and for special needs population (elderly, persons with a disability, victims of domestic abuse, etc.).	

	Target Date	6/30/2021	
	Estimate the number and type of families that will benefit from the proposed activities	Public Facility or Infrastructure Activities Benefit: 15,000 LMI Persons Assisted	
	Location Description	Central Downtown Area & Citywide LMI Areas	
	Planned Activities	Planned activities include: Department of Public Works, Replacement of Deteriorated Sidewalks	
		Meriden Raiders, Building Roof & Interior Renovations	
3	Project Name	CDBG: Public Services	
	Target Area	Central Downtown Area	
	Goals Supported	3A. Provide Supportive Services for Special Needs 3B. Provide Vital Services for LMI Households	
	Needs Addressed	Public Services & Quality of Life Improvements	
	Funding	CDBG: \$220,000	
	Description	The city will work to provide supportive services for low income and special needs populations in the jurisdiction. Public services will target LMI citizens and also includes services to address homelessness, persons with physical and mental health disabilities, the elderly, and the youth.	
	Target Date	6/30/2021	
	Estimate the number and type of families that will benefit from the proposed activities	Public service activities Benefit: 44,000 LMI Persons Assisted	
	Location Description	Central Downtown Area & Citywide LMI Areas	

Consolidated Plan MERIDEN 146

Planned Activities

Planned activities for public services include:

Advocacy Academy - Center for Students w/ Disabilities: \$6,000

Ball Headz Inc. - Summer Camp: \$3,000

Beat the Street Community Center, Inc. - Beat the Street After School

Program: \$11,500

Boys & Girls Club of Meriden - Club Kids Membership Assistance: \$10,000

Boys & Girls Club of Meriden - Summer Basketball League: \$3,500

Casa Boricua de Meriden, Inc. - Program Services: \$2,500

Catholic Charities Archdiocese of Hartford - Meriden Family Center:

\$5,000

Change the Play - Summer Meals: \$13,000

Change the Play - Clubhouse: \$5,000

Child Guidance Clinic for Central CT Inc. - Child/Adolescent Psychiatric

Access Coordination & Resource Guide: \$10,000

Coalition on Housing & Homelessness - Meriden Warming Center:

\$6,000

Franciscan Home Care & Hospice Care - Mental Health Social Services:

\$10,000

Gallery 53 - Mosaic for TOD: \$3,000

Girls, Inc of Meriden - National Identity Programming for Girls: \$9,000

Joy Unlimited Outreach Ministries - Breaking of Bread: \$3,000

Kuhn Employment Opportunities - City Parks Litter Patrol: \$8,000

Literacy Volunteers - Empowering Meriden Adults w/ Basic Literacy &

ESOL: \$4,000

Meriden Children First - Family Zone Parent Engagement: \$8,500

Meriden Children First - Summer Discovery Program: \$11,500

Meriden Farmers Market - Doubling Dollars Program: \$4,000

Meriden Soup Kitchen, Inc. - Feed the Hungry: \$6,000

Meriden-Wallingford Chrysalis DV Self-Sufficiency Program: \$7,800

Middlesex Community College - Academic Success & Job Readiness

Initiative: \$4,000

MVP ORG - MVP Buddy Connection: \$4,000

Neighborhood Housing Services of New Britain - Financial & Housing

Classes for Housing Authority Tenants: \$4,000

MERIDEN New Opportunities, Inc - Rental Assistance/ Security Deposit Program:

⁰¹⁸⁾\$10,000

OMB Control No: 2506-0117 (exp. 06/30/2

Consolidated Plan

New Opportunities, Inc. - Shelter NOW: \$14,000

4	Project Name	CDBG: Housing Programs	
	Target Area	Central Downtown Area	
	Goals Supported	2A. Preserve Existing Homeowner & Rental Hsg Units 2B. Provide Code Enforcement in LMI Neighborhoods	
	Needs Addressed	Preserve & Expand Affordable Housing	
	Funding	CDBG: \$350,851	
areas of the junction for the city will also jurisdiction for housing in the		The city will provide for owner occupied housing rehabilitation in target areas of the jurisdiction. These activities will benefit LMI households. The city will also provide for residential code enforcement activities in the jurisdiction for LMI households. These activities will help to maintain the housing in the community and assist them to avoid code violations that help to keep homes safe.	
	Target Date	6/30/2021	
	Estimate the number and type of families that will benefit from the proposed activities	Homeowner Housing Rehabilitated: 5 Household Housing Unit Housing Code Enforcement: 5,000 Household Housing Unit	
Location Description Central Downto		Central Downtown Area & Citywide LMI Areas	
	Planned Activities	Planned activities include:	
		Code enforcement, Department of Development & Enforcement: \$301,851	
		Housing rehab, Department of Economic Development: \$49,000	
5	Project Name	CDBG: Economic Development	
	Target Area	Central Downtown Area	
	Goals Supported	4B. Planned Repayment of Section 108 Loan	
Needs Addressed Economic Development		Economic Development	
Funding CDBG: \$101,133		CDBG: \$101,133	
	Description	The city will work to provide economic development support using funds to assist small businesses in the jurisdiction. Funds will go towards the Section 108 Loan Repayment.	
	Target Date	6/30/2021	

 Estimate the number and type of families that will benefit from the proposed activities	Other: 1 (Section 108 Loan Repayment)
Location Description	Central Downtown Area & Citywide LMI Areas
Planned Activities	Section 108 Loan Repayment (\$101,133)

AP-50 Geographic Distribution – 91.220(f)

Description of the geographic areas of the entitlement (including areas of low-income and minority concentration) where assistance will be directed

CDBG investment in Meriden is targeted primarily in its downtown neighborhoods, which contain low-to moderate-income households, sub-standard housing conditions, and a concentration of vacant or underutilized properties. The City recognizes that the revitalization of its downtown neighborhoods is linked to the revitalization of its economy as a whole. This is also the area of focus for the Meriden Choice Neighborhood Plan, the Connecticut Main Street Center "Come Home to Downtown, Act II" program, portions of the Meriden Plan of Conservation and Development, and the cooperative efforts of the Meriden Economic Development Corporation, the Midstate Chamber of Commerce, City Staff, and other local funders as expressed through the "Making Meriden Business Center". This joint venture provides a visible presence in the downtown and seeks to link prospective businesses to available business development programs and potential properties. This Annual Plan supports these goals to revitalize the downtown neighborhoods and the local economy while also allowing for services to be provided to income-eligible recipients in other parts of the City as needed.

CDBG allocations provide support for activities that benefit low- to moderate-income households, concentrated in the following census block group tracts:

15000US090091701001, 15000US090091701002, 15000US090091702002, 15000US090091702003, 15000US090091703001, 15000US090091703002, 15000US090091706001, 15000US090091708001, 15000US090091708003, 15000US090091708004, 15000US090091708005, 15000US090091709001, 15000US090091710001, 15000US090091711002, 15000US090091711004, 15000US090091713002, 15000US090091713004, 15000US090091714001, 15000US090091714002, 15000US090091715002, 15000US090091715003, 15000US090091716003.

These areas comprise a large portion of the central downtown area. Eligible census tracts have been determined as those having greater than 51% of households with an income less than 80% of HAMFI. This data is based on the 2013-2017 American Community Survey information compiled by HUD on the HUD exchange website as part of CPD Notice 19-02.

Geographic Distribution

Target Area	Percentage of Funds
Central Downtown Area	100

Table 57 - Geographic Distribution

Rationale for the priorities for allocating investments geographically

The City has several mechanisms in place to ensure that funds go to the needlest individuals. First, City

Code Enforcement activities funded by CDBG are limited to the low-income census tracts outlined above. Moreover, the Rehabilitation Administration activity administers the NPP program which provides low-interest loans to qualifying low income individuals/households, with funding targeted at the central downtown area & low-income census tracts. Additionally, all sub-grantees under the Public Services category must document that the service being provided benefits low- and moderate-income families. Finally, geographic investment in the downtown area helps to leverage much need public and private funding as Meriden revitalizes this critical target area. Such CDBG funded investment includes the Inner-City Sidewalks activity. Additionally, the City has been able to obtain millions of dollars in grants/loans from the CT Department of Economic & Community Development and the US Environmental Protection Agency for brownfield remediation projects that encourage future economic development and quality of life in central downtown area.

Discussion

Percentage of funds shown in the geographic distribution table is an approximation. Included in the Central Downtown area funds are the Public Facilities, Housing, and the Section 108 repayment projects. Also included are several Public service activities that are specifically located in the downtown, or predominantly serve the residents of downtown.

Affordable Housing

AP-55 Affordable Housing - 91.220(g)

Introduction

Applications supporting affordable housing include housing rehabilitation administration and City code enforcement staff. Housing rehabilitation for low- to moderate-income homeowners will be targeted in the Central Downtown Area and citywide in low/mod block group areas.

One Year Goals for the Number of Households to be Supported	
Homeless	0
Non-Homeless	5
Special-Needs	0
Total	5

Table 58 - One Year Goals for Affordable Housing by Support Requirement

One Year Goals for the Number of Households Supported Through	
Rental Assistance	0
The Production of New Units	0
Rehab of Existing Units	5
Acquisition of Existing Units	0
Total	5

Table 59 - One Year Goals for Affordable Housing by Support Type **Discussion**

CDBG: Homeowner Housing Rehabilitated: 5 Household Housing Unit

AP-60 Public Housing – 91.220(h)

Introduction

The Housing Authority of the City of Meriden (MHA) is responsible for providing decent, safe and sanitary housing for individuals residing in Meriden who have low- and moderate-incomes. MHA is an autonomous corporation which is allowed to act as a municipal entity and participate in municipal benefits. The City's Economic Development Department and the MHA operate independently, and therefore the Economic Development Department's direct role in providing public housing is very limited.

Actions planned during the next year to address the needs to public housing

Need: Shortage of affordable housing for all eligible populations

Strategy #1: Maximize the number of affordable units available to the MHA within its current resources by:

- Reducing turnover time for vacated public housing units;
- Seeking replacement of public housing units lost to the inventory through mixed-finance development;
- Maintaining or increasing Section 8 lease-up rates by establishing payment standards that will
 enable families to rent throughout the jurisdiction;
- Undertaking measures to ensure access to affordable housing among families assisted by MHA, regardless of unit size required;
- Maintaining or increasing Section 8 lease-up rates by marketing the program to owners, particularly those outside of areas of minority and poverty concentration; and
- Participating in the Consolidated Plan development process to ensure coordination with broader community development strategies.

Strategy #2: Increase the number of affordable housing units by:

- Applying for additional Section 8 units should they become available;
- Leveraging affordable housing resources in the community through the creation of mixed finance housing;
- Pursuing housing resources other than public housing or Section 8 tenant-based assistance;
- Implementing project-based Section 8 voucher program consistent with revised statutes; and
- Amending Section 8 Administrative Plan to allow and promote use of project-based vouchers in neighborhoods that are under a comprehensive revitalization and at other mixed-finance developments.

Need: Specific Family Types: Families at or below 50% of Median Area Income

Adopt rent policies to support and encourage work

Other Housing Needs & Strategies:

The MHA will continue to implement a project-based Section 8 Program (PBV) track designed to work in tandem with other sources of affordable housing finance.

Given the historic under-funding of modernization, the MHA will be looking at ways to leverage resources to redevelop its public housing portfolio. Re-establishing a stable and viable housing portfolio is a major priority for the MHA over the development of incremental units but will not preclude supporting opportunities to assist other entities in the expansion of affordable housing in Meriden.

Actions to encourage public housing residents to become more involved in management and participate in homeownership

MHA conducted a series of meetings with residents and management staff. These meetings brought up two main areas of concern voiced by residents: safety and security, and major repairs or replacement. With a list of specific resident concerns, the MHA can continue to work with residents to address concerns.

If the PHA is designated as troubled, describe the manner in which financial assistance will be provided or other assistance

Not applicable as the PHA is not designated as troubled.

Discussion

N/A

AP-65 Homeless and Other Special Needs Activities – 91.220(i) Introduction

The City intends to allocate CDBG funds in Program Year 46 funds to two separate organizations (New Opportunities and the Women and Families Center) that provide services to homeless individuals and families, as well as youth that are at risk of homelessness. Through its public services grants, the City supports the operations of several private non-profit organizations whose mission is to provide temporary housing and other related counseling services for the homeless in Meriden. During the 2020 program year the City of Meriden will implement projects that impact homelessness and relieve the cost burden on special needs populations. The City also intends to allocate CDBG fundsfor security deposit and rent assistance that is intended to keep families and individuals who cannot afford to make an initial security deposit or who run into temporary difficulty making a rent payment from falling into homelessness.

Describe the jurisdictions one-year goals and actions for reducing and ending homelessness including

Reaching out to homeless persons (especially unsheltered persons) and assessing their individual needs

To address its homelessness objectives, the City will allocate resources towards the provision of housing and counseling services to individuals who are either homeless or are at risk of becoming homeless. The Women and Families Center's "Project Reach" directly benefits runaway, homeless and at-risk youth ages 12-24 by seeking out youth where they congregate and providing supportive services to build self-sufficiency and identify stable, long-term housing. The program also provides transitional housing services to young adults, economic training, and independence through job readiness programs and education. Also, the Shelter Now activity provides shelter to homeless persons while also supporting a portion of the full-time case management position. This position provides support and coordinates service assistance for Shelter residents. Services including implementing individual evaluations, working with participants to develop activities to reach their goals, providing necessary intervention and cultivating and maintaining program links with area social service agencies, medical providers and appropriate support programs, helping to get residents into treatment, securing a job and enrolling in school

Addressing the emergency shelter and transitional housing needs of homeless persons

The following organizations specifically address the homeless needs identified in the Consolidated Plan:

- Joy Unlimited Outreach Ministries Breaking of Bread
- Meriden-Wallingford Chrysalis, Inc. Self Sufficiency Program
- New Opportunities Security Deposit Program
- New Opportunities Shelter Now Program

- Meriden Soup Kitchen
- Child Guidance Clinic
- Women and Families Center Project Reach
- The Salvation Army Comprehensive Emergency Assistance Program

The Meriden Housing Authority (MHA) also works to address homelessness in the City of Meriden. MHA is responsible for providing decent, safe and sanitary housing for individuals residing in Meriden with low and moderate incomes. The Meriden Housing Authority has the following goals to address homeless needs and to prevent homelessness:

- "Expand the supply of assisted housing"
- "Increase assisted housing choices"
- "Promote self-sufficiency and asset development of families and individuals"
- "Ensure equal opportunity in housing for all Americans"

The Meriden Housing Authority will address homelessness by providing Section 8 vouchers and to provide first time homeowner loan assistance aimed at transitioning residents from public housing into the private housing market. The Meriden Housing Authority will apply if funds are available for new Section 8 Certificates or vouchers for households experience severe cost burden.

Helping homeless persons (especially chronically homeless individuals and families, families with children, veterans and their families, and unaccompanied youth) make the transition to permanent housing and independent living, including shortening the period of time that individuals and families experience homelessness, facilitating access for homeless individuals and families to affordable housing units, and preventing individuals and families who were recently homeless from becoming homeless again

To end chronic homelessness, the City intends to support public service projects that provide counseling and support services to the homeless. These programs include the Meriden-Wallingford Chrysalis, Inc. Self Sufficiency Program, Shelter NOW, and Women and Family Center - Project Reach. In addition, the City will support the Child Guidance Clinic and Project Reach, which provide counseling to at-risk youth in order to alleviate future behavioral and other developmental problems that could lead to chronic homelessness.

Helping low-income individuals and families avoid becoming homeless, especially extremely low-income individuals and families and those who are: being discharged from publicly funded institutions and systems of care (such as health care facilities, mental health facilities, foster care and other youth facilities, and corrections programs and institutions); or, receiving assistance from public or private agencies that address housing, health, social services, employment, education, or youth needs

The Meriden Housing Authority has found that providing rental subsidies to households below 80% of the median income level for the area is the most cost effective and practical means to address pending homelessness. The Meriden Housing Authority will secure additional Section 8 Housing Assistance vouchers as they become available so that more individuals can be served. Project Reach will also play a critical role in identifying youth who are in unstable living environments and are at risk of becoming homeless in order to divert them from the shelter system. Advocacy Academy will also receive support for its programming to provide necessary services to Spanish-speaking families, with a focus on families and children with mental health disabilities. The Salvation Army Emergency Assistance Program and the New Opportunities Rental Assistance/Security Deposit Program can also provide payments directly to landlords or utility companies to assist renters in jeopardy of becoming homeless due to a financial emergency.

Discussion

N/A

AP-75 Barriers to affordable housing - 91.220(j)

Introduction:

Though public policies are meant to address the overall needs of citizens in Meriden, there are times where they may have a negative effect on certain aspects of the community, which in this case, are affordable housing and residential investment. Affordable housing and public and private residential investments are key components in furthering fair housing in any community. In part, to identify these negative effects and further the purposes of the Fair Housing Act, the U.S. Department of Housing and Urban Development (HUD) made it a legal requirement that entitlement grantees, such as the City of Meriden, to affirmatively further fair housing. The primary tool communities have for identifying contributing factors for these barriers to fair housing is the Analysis of Impediments to Fair Housing Choice (AI). The overall goal of the AI is to review and assess impediments to fair housing within Meriden. HUD recently proposed an updated definition of "fair housing choice" as allowing individuals and families to have the opportunity and options to live where they choose, within their means, without unlawful discrimination related to race, color, religion, sex, familial status, national origin, or disability." Fair housing choice would consist of three components:

- Protected Choice (Absence of discrimination)
- Actual Choice (Affordable housing options exist; information and resources available)
- Quality Choice (Available and affordable housing is decent, safe, and sanitary, and, accessible)

In 2020, an AI report was developed in conjunction with this Consolidated Plan. It evaluates Meriden's current fair housing legal status, and its and public and private fair housing programs and activities and provides recommendations for fair housing initiatives critical to ensuring equal housing opportunity within the City. The following impediments to fair housing related were identified:

- Concentration of Sub-Standard Housing
- Shortage of Public Housing Funds
- High Number of Cost Burdened Renter Households
- Lack of Vacant Developable Land
- Older Housing Stock
- Shortage of Affordable Housing
- The City Faces a Growing Aging Population

Actions it planned to remove or ameliorate the negative effects of public policies that serve as barriers to affordable housing such as land use controls, tax policies affecting land, zoning ordinances, building codes, fees and charges, growth limitations, and policies affecting the return on residential investment

The City must be diligent in working with the private and non-for-profit housing sectors to offer up solutions with an increased emphasis on public/private partnerships that meet a range of changing housing needs. These efforts include intensifying residential density near transit hubs; accommodating working from home as that becomes more common; and employer housing supported programs.

The City of Meriden has identified the following as strategic actions to address barriers to affordable housing:

- Expand the Boundaries of Active Adult Cluster Development Zone.
- Continue the NPP Program offering Low Interest Loans.
- Expand the Meriden Match Boundaries and Uses to Include Affordable Housing.
- Increase the Supply of Decent and Affordable Housing.
- Continue Strong Support for Homeless and Related Housing Need Activities.
- Incentivize New Affordable Housing and Renovation Permit Fees.
- Support Rehabilitation Projects Within the Target Area.
- Facilitate Approval Process for Affordable Housing Projects.
- Reform Development, Zoning and Regulatory Policies to Facilitate Increased Housing.
- Expand Public Incentives for Development that Offer Above Median Wages.

Discussion:

N/A

AP-85 Other Actions – 91.220(k)

Introduction:

The projects included in the Program Year 2020 Annual Action Plan were chosen for the range and quality of services and programs geared toward the most vulnerable Meriden residents, and for their alignment with the priorities detailed in the City's Consolidated Plan. These projects will address a number of the planning objectives of the City of Meriden to: address obstacles to meeting underserved needs; foster and maintain safe and affordable housing; reduce the number of poverty-level families; develop institutional structure; and enhance coordination between public and private housing and social service agencies.

Actions planned to address obstacles to meeting underserved needs

The allocation of funding in Program Year 2020 aims to provide Meriden's special needs populations, including the elderly, the poor, non-native English speakers, and the handicapped, access to services used by the public at large. Projects will provide a suitable living environment by making services accessible to needy individuals. Examples include:

- Youth sports, arts, after school, and empowerment activities.
- Literacy training and translation services for residents who do not speak English as their first language, including those needing mental health counseling.
- Employment and entrepreneurship training.
- Employment opportunities for mentally disabled adults.
- Homelessness prevention and outreach.
- Emergency shelter and referral services.
- Homecare for the elderly.
- Outreach, education and treatment related to the opioid crisis.

Program Year 2020 will also include funding to continue the City's Inner City Sidewalk program. This project will remove deteriorated sidewalks and provide a safer walking environment for the residents of the targeted inner-city neighborhoods in the qualifying census tracts in Meriden. The City has seen improvements in these neighborhoods where the City has invested in new sidewalks.

Program Year 2020 will also include continued implementation of the Meriden Match Facade Rehabilitation program, which helps create a suitable living environment for underserved populations and the community at large in the targeted downtown area. This activity received CDBG funds in both Program Year 2017 and 2018, with funds remaining to be spent.

Actions planned to foster and maintain affordable housing

The City of Meriden will provide low-interest forbearance loans for single-unit and multi-unit residential rehabilitation projects within the target area. This includes continuation of the Neighborhood

Preservation Program to increase affordable, decent housing in the City center. This program is administered as part of the Rehabilitation Administration Activity, with the loans to be funded by the NPP program's Revolving Loan Fund. The New Opportunities Security Deposit Program will also provide residents who otherwise would not be able to afford an apartment with the assistance needed to gain entry to the rental market. Salvation Army's Emergency Assistance Program will also aid renters who may otherwise have to make the nearly impossible choice of whether to pay rent or buy food/pay bills.

Actions planned to reduce lead-based paint hazards

Funding provided to City staff through the Housing category will in part cover housing inspections throughout targeted geographic areas in Meriden, and will address lead paint hazards as needed. Homes issued CDBG-backed loans through the Neighborhood Preservation Program with children younger than six years old residing in them will be tested for lead based paint hazards if any work is to be performed that would pose a potential hazard to occupants.

Actions planned to reduce the number of poverty-level families

Provide those in need of temporary housing and counseling services, including adults and children who are victims of domestic violence and sexual abuse, access to needed services in Meriden. Projects will provide a suitable living environment by making services accessible to needy individuals. Further, employment training, entrepreneurship programming, literacy training for both children and non-English speakers are all designed to provide residents with the skills and knowledge to improve the quality of their life as well as their families.

Actions planned to develop institutional structure

CDBG administrative funds will contribute to the administration of the CDBG Program and help ensure that the City meets the statutory and regulatory objectives outlined as a condition of participation in the program. The Community Development Manager and Grants Administrator will take the following actions to ensure that needed services are coordinated between the City, subrecipient organizations carrying out CDBG activities, and the public who benefit from the CDBG-funded activities:

- Post CDBG Program materials and announcements, such as the availability of the Annual Plan, CAPER, and RFP documents in the local newspaper and on the City's website www.meridenct.gov
- Distribute copies of all materials to the general public, non-profit organizations, and elected officials when available or requested.
- Hold one-on-one meetings with sub-recipients to discuss quarterly report accomplishments and overall programming, as needed.
- Provide referrals to appropriate City departments and local organizations, such as the Neighborhood Preservation Program and the Meriden Housing Authority.

The Community Development Manager/Grants Administrator started on the required update to the City's 5-year Consolidated Plan in 2019. The new Consolidated Plan with all required citizen participation outreach was completed by the City for Program Year 2020. The PY begins July 1, 2020. An RFP requesting consulting services to assist in the Consolidated Plan update was issued in early summer of 2019, with the Consultant paid out of the Administration activity.

Actions planned to enhance coordination between public and private housing and social service agencies

The Meriden Housing Authority will continue to reduce the barriers to affordable housing by providing Section 8 vouchers and to provide first-time homeowner loan assistance aimed at transitioning residents from public housing into the private housing market. The Economic Development Department will work with developers of new rental housing construction in the targeted TOD area to ensure that historic tax credits and other state and federal programs leverage adequate affordable housing opportunities for residents.

Discussion:

N/A

Consolidated Plan MERIDEN 162

Program Specific Requirements

AP-90 Program Specific Requirements – 91.220(I)(1,2,4)

Introduction:

Projects planned with all CDBG funds expected to be available during the year are identified in the Projects Table. The following identifies program income that is available for use that is included in projects to be carried out.

Community Development Block Grant Program (CDBG) Reference 24 CFR 91.220(I)(1)

Projects planned with all CDBG funds expected to be available during the year are identified in the Projects Table. The following identifies program income that is available for use that is included in projects to be carried out.

1. The total amount of program income that will have been received before the start of the flext	
program year and that has not yet been reprogrammed	0
2. The amount of proceeds from section 108 loan guarantees that will be used during the year to	
address the priority needs and specific objectives identified in the grantee's strategic plan.	0
3. The amount of surplus funds from urban renewal settlements	0
4. The amount of any grant funds returned to the line of credit for which the planned use has not	
been included in a prior statement or plan	0
5. The amount of income from float-funded activities	0
Total Program Income:	0
Other CDBG Requirements	
1. The amount of urgent need activities	0
2. The estimated percentage of CDBG funds that will be used for activities that benefit	
persons of low and moderate income.Overall Benefit - A consecutive period of one,	
two or three years may be used to determine that a minimum overall benefit of 70%	
of CDBG funds is used to benefit persons of low and moderate income. Specify the	
vears covered that include this Annual Action Plan.	0.00%

Consolidated Plan MERIDEN 163

For the purposes of this PY 2020 Annual Action Plan, the Revolving Loan Fund (RLF) for the Neighborhood Preservation Program (NPP) was not entered as program income. The rationale behind this is that since the RLF was set up specifically for the NPP program, and since the funds are held in a separate account, the funds are designated for use in the NPP program only. The RLF and its associated funds were not set up to be used to fund different activities. Thus it does not have the same flexibility of use that traditional program income does. Additionally, the fund doesn't need to be spent entirely prior to spending money on other activities per CDBG regulations. **Attachments**

CDBG 5 Year Consolidated Plan Update City Council Chambers – 142 East Main Street

December 4, 2019 SIGN IN SHEET FOR CDBG Stakeholders

<u>Name</u>	<u>Organization</u>
Krystle Blake Dona Ditkio	Rushford MHYC
Dona Ditrio	NOGM.
Richard Mutte	Meriden Children First
DAVE Cooled Gratcher Cassi Wayn Valcity Julia OPargocha	MAKING MORIDEN RIKINGS CONTEX
Gratchen Dassi	Sancocan Home Caux Hugare C Woner of Family Center Joy Unlimited Outrand Broking of Brond
Wayn Valato	When of Frank Cate
Julia OPargotha	Joy Unlimited Outreach Broken of Brown
	10

1

Legal Notices & Classifieds myrecordjournal.com

Reach over 310,000 readers. Call us today 203-238-1953

TOWN OF SOUTHINGTON, CONNECTICUT FISCAL YEAR 2020 / 2021 BUDGET

The Board of Finance will hold a public meeting to hear all residents who desire to be heard regarding the proposed fiscal year 2020 / 2021 budget. The meeting will be held on Monday, March 2, 2020 at 7:00 pm at the DePacta Middle School Auditorium for both the General Government and Education budgets.

The fiscal year 2020 / 2021 proposed General Fund Budget may be summarized as follows:

		Town Managers/
	Current Year Adopted 2019 / 2020 Budget	Board of Education Proposed 2020 / 2021 Budget
General Gov1 - Operating	\$41,127,030	\$43,074,069
Expenditure - Major Capital (Use FB)	1,865,000	4,490,000
Education - Teachers Retirement Employer Contribution	270.241	0
General Gov't - Debt	4,158,443	3,811,291
Sewer - Debt	1,283,906	1,614,301
Education - Operating	98,553,529	101,628,445
Education - Debt	5,729,122	5,520,291
Total	\$152,987,271	\$160,138,387
The anticipated revenues are as follows:		
Departmental, chages for services, grants etc	\$6,415,186	\$6,384,568
Education Cost Sharing	20,413,973	20,466,417
Prior, prorated and supplemental auto taxes	2,200,000	2,200,000
Current Taxes required to fund budget	122,093,562	126,597,402

Fund Balance Utilized		1,865,000
	Total	\$152,987,721
Sanitary Sewer Fund Budget:		
		rrent Year Adopted
Sewer Office	21	019 / 2020 Budget \$158.875
Sewer Onion		4100,010

Sewer Office		\$158,875
Sewer Plant		4,892,024
Fringes		396,071
Debt		102,630
	Total	\$5,549,600
Animal Control Fund Budget		

and Consult are budget.	Current Year Adopted 2019 / 2020 Budget
perating & Fringes	\$250,400
acital Improvement Plan	

Projects	2	019 / 2020 Budget
Town		\$14,791,128
Waste Pollution Control Dept		19,506,657
Board of Education		240,869
	Total	\$34,538,664
Eunding		
Cash Appropriations		\$1,965,243
Grants		12,671,751
Bond/Note Proceeds (New)		3,800,000
Bond/Note Proceeds (Authorized Prior Yrs)		\$14,236,660
Man of Proof Releases		1.005.000

The proposed General Government budget may be viewed in full on the Town website: www.southington.org Summary copies of the proposed General Government budget are also available in the Town Manager's office and the Finance Department at the Town Hall. The proposed Soard of Education budget may be viewed in full on the BOE website: www.southingtonschools.org

on the Business Department page. Summary copies of the Board of Education budget are available at the School Business Office, 200 North Main Street.

SHEPHERD/BOXER PUPPIES - 3 females, 4 mos., \$350 ea. negotia-ble. Serious inquiries & good homes only. 203-213-3704.



VALENTINE MALTESE PUPPIES 2 females. \$1,000 a piece. (860) 329-5623.



Current Year Adopted

Toyota any condition uning or not, crashe okay. Will take other makes and models. (203) 600-4431.

Classified ads are the best way to find what you need.

They are also the best way to sell your services, goods or items.

Call Monday thru Friday 8:30am - 5pm 283-238-1953

LEGAL NOTICE

CDBG PUBLIC HEARING: 2020-2024 CONSOLIDATED PLAN & PROGRAM YEAR 46 ANNUAL ACTION PLAN

ACTION PLAN

Please note that a public hearing associated with the City of Meriden's 2020-2024 Consolidated Plan and Program Year 46 Annual Action Plan will take place on Wednesday, March 4, 2020 at 6,00 p.m. at the Meriden Senior Certex. 22 West Main Street. Meriden, CI. The purpose of this hearing is toolard the program of the progr

4,490,000 \$160,138,387

2020 / 2021 Budget \$258,843

Town Manager's Proposed

2020 / 2021 Budget \$30,770,500

980,000 308,472 \$32,068,972

\$2,158,972 530,000 24,880,000

Town Manager's Proposed wn Manage 2020 / 2021 Budget \$159,195

Henty of parking. Refs. 347-641-1135.

PROSPECT!!! New 2 BR, 1.5 BAsi \$72,500. www.mhparksinc.com Liberty, (950) 747-6881.

TREE LENGTH FIREWOOD CALL FOR DETAILS 203-236-2149

estions on the CDBG program may be acted to the City of Meriden, Office of mmunity Development, 142 East Main eet, Meriden, CT 06450, (203) 630-4105 msarcione@meridenct.gov. R228088

1,2,3 Items or an Estate \$9\$CA\$H\$\$\$ Todd Shamock 203-494-1695 Estate Sale Service Costume Jewelry, Antiques, peintings, Meriden-made.

1-2 ITEMS: China,

AARON'S BUYING

DEE'S ANTIQUES





WANTED Individual firearms, collections & estates including militar & related items.Federall licensed firearms deale Gunsmith, appraisals, Richard Pleines, (950)

Help Wanted

GEREMIA

ASSISTANT
TO FACILITY
MANAGER
Full-time, 40 hours per
week with occasional
on-call availability right
and weekerds.
Firmany responsibilities
include general maininclude general maininclude general maininclude general mainproper and proper and
to per permitties and corrective
by performing routine
preventive and corrective
maintenance, in-fruidmaintenance, in-fruidmaintenance, pipmg,
per
per per per per per
maintenance, grounds
whicle and boiler
maintenance. Strong
mechanical aptitude is
essential. Experience



nyrecordjournal.

5

Delivery Routes Available **Newspaper Delivery**

\$400-\$600 every 2 weeks+ Tips (Depending on area) Routes available in the following towns:

MERIDEN • WALLINGFORD • SOUTHINGTON CHESHIRE • MIDDLETOWN • DURHAM

delivery instructions. We will demonstrate the rout you. Poutes average 1,5 to 3 hours daily. No c quired: Not Temp Work, Long Term Contracts

Call Vinny @ 860-846-6399 before 11 a.m. and start tomorrow



A classified ad is an easy way to sell your merchandise, and it's easy on your wallet, too.

Call Monday thru Friday 8:30AM - 5PM • 203-238-1953

Special Human Services Committee Meeting CDBG 2020-2024 Consolidated Plan & Program Year 46 Annual Plan Public Hearing

Meriden Senior Center - 22 West Main Street

March 4, 2020 SIGN IN SHEET FOR CDBG APPLICANTS

<u>Name</u>	Organization	<u>Email</u>
Lea Grown + Sure	Heasth Dept / Ciberty	(crown@meridenet. a
Kim Carbone Ross	meriden Children Frist	Kimemendenchildren
Chris Webster	gallery 53	chrovely attent
Lackie Zdeb	Meriden Soup Kitchen	Menden soup Kitchen e qual
See Morgan	Coalition on Howing Hornelsone	smerphys therty bunte co
Jin Maffinia	Child Guidance Clinic	JMaffaid ecscer
Mi chemaBourdeau	Girls Inc.	mi chelled girls nemords
Martha Coloresi	Witeracy Volunteers Normey Big Bros Bigsisks	marthecoloresia /vas
Carter Lemon	Not mey Big Bros Bigsisks	marthecolonesia /vag Carteri Chobbs. org
Bentisher	Kuhn	bfisherekuhnemployment
Ed Peczynski	Moridan Farmers Market	bfishere kuhnemployment. Ed Peczylski @ Yahoo.com
MILT Coop	Borsa Giris CLUB	M COON BEGGINE
Daria Keyes	Neighborkood Housing Services	
Marcia Rosiello	NH 808 New Britain	mrosiello@nhanb.or
toroffe Watson	Meriden Raiders	Meridenvaida so vaha
Larry Pelletier	Beat the Street CC	Lelletin ebisco
Carissa Conway	Numer & Families Ctr.	cconwayouments
	758 Franciscan Home Carr and Hospi	
Marta Persia	Advocacy Academy A.E	advocacy a code my persion
JAMIE HOLLAND	Catholic Charities	inolland e ceash org
Justin Mitchell	, Ball Headz	Jupicel Dyahoo.com
Carton Swith	Chysals DVS	CA HOWERINGHENS XCIS

Consolidated Plan MERIDEN 167

<u>Name</u>	<u>Organization</u>	<u>Email</u>
EN RENATA BELTOM	city - prawing /455	RBERTOMI & HERIJENCI
6 Dona Ditieu 28	new Opp of gst neudu	dditiero enewoppincong for
to DAVID Dudley 29 16	Shelli Now	ddudley@newoppINOQ
TULIA OPAraoda	Breaking & Bread - Unlimi	ted Joy with no Clark By
Cat Del Buono +TeresaV.	Our House Meriden,	(de/buono@yahoo.com
LOU ARATA	Warming Center/1st Clan	
Enile Pienda 36	City-Engineery	epiericle @ merida ct.gov
Jasun Teal & 10	Change Te May	se changethe play ones
Kate Borres 32	The Salvation Army	Kate bornerow we solvathonara
Wayne Valato 311	Woman & familio cate	white winetaling.
Dr. Ordy Operasche)	STAL BISE	Didy 5000 8 9 mail. Com
Amabel Beltran 6	Casa Boricua	abiltranroman a Casa
Muly Walsoning	Jacobs House	aw@Jacdoshovsed47.
*HAISE WOUSEN	MVP Bickylomect	an ASKA-VEILLOGINGA)
Noth Sercione	City - Econ. Dev.	worker to me dendy or
	-	

2

Special Human Services Committee Meeting CDBG 2020-2024 Consolidated Plan & Program Year 46 Annual Plan Public Hearing

Meriden Senior Center - 22 West Main Street

March 4, 2020 SIGN IN SHEET FOR GENERAL PUBLIC

Name .	Organization or Address
- DOAN DITKIO	New Opp of greater Mende
Lovethe Watson	Mendenhaides
17 Indoor Prad	ne Focility

1



Our House Meriden, Inc. 17 North Street Meriden, CT 06451 (203) 424-0101

Our House Meriden is a nonprofit 501c3 organization located at the childhood home of the founder, Catherine Del Buono. We provide free after-school arts classes to Meriden students who are chosen by the schools we participate with. Currently, John Barry Elementary and Roger Sherman Elementary. The majority of our students are from low income families. We also provide a free community garden to the neighborhood.

Our House Meriden is looking for funding to help us through Year Two of our program. We will again cater to children from low-income families who would not normally have access to a quality arts program during after school hours. Due to Covid-19, we will hold online art classes for the students this fall. We made this decision based on the age of some of our teachers and assistants who would be more at risk. We will also ship art supplies directly to the students so they can participate in the projects the teachers choose to do with them. Our last semester moved online mid-semester and parents expressed how important the classes were for their kids.

The online platform will allow us to add more students to our classes. This would mean we need to ship additional art supplies to the additional students. And we are looking to add more classes if we get enough funding to pay our teachers. Creating the online videos takes a little more time and effort, as well as tech support from the Our House team.

This organization fills an important void and provides a creative outlet which is critical during this uncertain and scary time. Studies show that children who have access to art benefit from a boost in academic performance, reduction in risky behaviors, and promotion of better physical health. One parent wrote us to share how her daughter's anxiety was reduced because of our classes. That is important to us.

Our board, teachers, and garden experts believe in the mission and will help improve the community by starting with our kids. This is our purpose and with your help, we hope to continue online this fall.

Catherine Del Buono Founder, Our House Meriden www.ourhousemeriden.com



May 27, 2020

To: City Council – Human Services Committee
From: Meriden Children First – Board of Directors
Sheri Amechi, Board President (sheriamechi@gmail.com)

RE: PY46 CDBG Application

Due to the ongoing COVID-19 pandemic, Meriden Children First (MCF) would like to adjust our proposal submitted to the Human Services Committee for our Summer Discovery Program.

We will be unable to safely hold a traditional 3-week in-person camp with students. Therefore, we are proposing to reach our goal of 100 students and limit summer reading loss by:

- Choosing a theme for the 3 week project; all activities will be based on this theme.
- Providing a minimum of 2 age-appropriate books per week, in English and Spanish, to participants. Pick up will be outside of MCF offices.
- In addition to the book, provide age-appropriate activities related to the book that families can do together. This may include an outside scavenger hunt, craft project, or community service event.
- At each weekly book pick up, a survey will be given to parents to complete to evaluate the program prior to providing the next book/project kit.
- Staff will check in with participants during the week to assess progress in reading and completing the activities. Student progress will also be evaluated during the 2020-21 school year against non-participating students.

Students would need to pre-register for the program.

Revised budget:

•	CDBG PY46	Other Sources (list below)
Program staff salaries/fringes	\$30hr x 10 hrs per week x 8 weeks (includes prep time, promotion, registration, evaluation time) = \$2,400 Fringe at 11% = \$264	\$2,000.00 –Nellie Mae (awarded)

Meriden Children First 165 Miller Street, 2nd Floor Meriden, CT 06450 203-630-3566

Supplies (please describe): Books, crafting supplies, bags	\$12,136	\$1400.00 (Campership, awarded)
Other (please describe): General office supplies	\$200.00	
Facility Improvements (Attach a cost estimate for the proposed scope of work):		
TOTAL	\$15,000.00	\$3400

Meriden Children First 165 Miller Street, 2nd Floor Meriden, CT 06450 203-630-3566 From: Colleen Cyr < colleencyr351@aol.com> Sent: Tuesday, June 30, 2020 7:15 PM

To: Matthew Sarcione <msarcione@meridenct.gov>

Cc: Joseph Feest <jfeest@meridenct.gov>; Timothy Coon <tcoon@meridenct.gov>; Yvette Cortez

<ycortez@meridenct.gov>; Michael Rohde <mrohde@meridenct.gov>

Subject: Re: question on cdbg public meeting

CAUTION: This email originated from outside of the organization. Do not click links or open attachments unless you recognize the sender and know the content is safe.

I think I am missing something here and not understanding at all. Apparently the yearly plan was already up and publicized. I read them every year as they are published in the paper. For some reason, listening today I got the impression that had not happened yet. Please excuse me, perhaps it is the loss of a normal sense of time given the rather extended quarantine I have been living.

Still I am at an absolute loss to understand what 30 day written public comment the virtual meeting referred to that would only give broad allocation categories to comment on rather than specific allocations? Did the plan have to be amended to reflect the additional covid care funds and that allows an additional public written comment period?

Thank you for your patience.

Colleen Cyr

----Original Message---From: Colleen Cyr <colleencyr351@aol.com>
To: msarcione <msarcione@meridenct.gov>
Cc: jfeest <jfeest@meridenct.gov>; tooon <tooon@meridenct.gov>; ycortez <ycortez@meridenct.gov>; mrohde <mroidenct.gov>
Sent: Tue, Jun 30, 2020 6:48 pm
Subject: Re: question on cdbg public meeting

Well, I sure have questions after just listening to the virtual public hearing. Seems as if public comments will only be being made re broad allocations to categories without any detail on who, what, when and where, a decided change in policy and procedure from past practices. It sounded to me like a horrible idea in terms of transparency and when I asked questions attempting to explain, the answers given seemed to indicate I was correct in my analysis.

I will have to wait until I see what is up for public comment. It does not appear to be up on the City web site. Can you tell me when this public comment period will be opening and when the documents will be up for the public to view?

Colleen Cyr 100 Edgehill Road Meriden, CT 06451 From: Colleen Cyr < colleencyr351@aol.com > Sent: Tuesday, July 21, 2020 1:38 PM

To: Matthew Sarcione <msarcione@meridenct.gov>

Subject: enclosed written comments for CDBG-46 annual plan

CAUTION: This email originated from outside of the organization. Do not click links or open attachments unless you recognize the sender and know the content is safe.

Meriden has not done a complete analysis of impediments to fair housing since 2010. The annual action plan for CDBG-46 does include AP-75 Barriers to affordable housing and refers to an AI report developed in conjunction with the recent consolidated plan. Impediments to fair housing were identified and actions to address were included.

In my opinion, issues affecting a limited-english speaking population should have been included as well as predatory lending practices and discriminatory or unethical practices by landlords.

The \$378,178.13 funding for public facilities and infrastructure has completely gone towards sidewalks, as I believe was the same case last year. It was disappointing to see that the Raiders roof and interior received nothing under that same category. Will these sidewalks be funded completely by the City or does the adjoining property owner have to pay half the cost? Low to moderate property owners may not be able to afford half the cost and low income renters might see a rise in rent if the landlord has to assume half the cost of the sidewalks. Even if it is the case that the City would be funding, through CDBG funding, the entire cost of the sidewalks, I think to put all the money towards sidewalks does a disservice in that, for example, the Raiders got nothing.

Housing has allocated, once again, the vast proportion of its monies (\$301,851 of \$350,851) to funding code enforcement by the City of Meriden. Year after year, it appears that the City almost completely funds its code enforcement via CDBG. I would like to see some of the housing allocation money being allocated to address impediments to fair housing. As it stands, the City's Al provides no information regarding what funding is being provided to address impediments to fair housing, at least not in the current format of the Annual Plan or the Consolidated Plan. A more concise format would be appreciated. It is almost as though the A1 is more lip service than a serious consideration.

Colleen Cyr 100 Edgehill Road Meriden, CT 06451

Note: The information contained in this email message is confidential and may contain privileged information and material. Any review or use of the information contained in this email message by persons other than the intended recipient(s) is prohibited.

From: n v <<u>currandera@yahoo.com</u>> Sent: Friday, July 24, 2020 6:36 PM

To: Matthew Sarcione <msarcione@meridenct.gov>

Subject: Literacy Volunteers Program

CAUTION: This email originated from outside of the organization. Do not click links or open attachments unless you recognize the sender and know the content is safe.

Dear Mr. Sarcione,

I am a Meriden resident, and I have worked as a volunteer tutor with Literacy Volunteers of Greater New Haven for over a year now.

This work has been very meaningful to me because I am myself an immigrant, and if I can delight in American literature, I feel that I can help others do it as well. I deeply believe that reading is what enculturates one best in the community they have joined, even more than pronunciation, or getting a job. A recent novel, at times, tells more about the mentality of one's new countrymen than several history treaties. A poem might disclose more about one's neighbors' standpoint than any cultural anthropology study. Reading is what has brought us that far, as species. It's the artificial experience with which we can and should endow each generation.

Over the last year, I have worked with five adults, helping them with their Basic Literacy and English speaking. There's one student who is very special to me because he came into the program ambivalent about its utility. He had graduated from high school, and he proved a very agile mind. And he was right in some respects because his difficulties didn't stem from his high school years. His ability to understand fast had played against him, veiling the basic concepts he didn't acquire in his early years, and giving the impression that he was only making mistakes out of distraction. His pride also didn't allow him to admit when he would just not understand a question. Together with his two other colleagues, we experienced wonderful hours of going back to the foundation bricks that make language a logical and coherent matter. He was hoping to take a certain exam that allowed him to follow the profession of his dreams: helping others. Covid-19 ended our meetings, but I do hope he is by now able to follow his call.

I urge you to continue funding Literacy Volunteers for Greater New Haven.

People in Meriden need to have the skills for good jobs, maintaining their housing, moving up from poverty, supporting their children's education, and keeping good health. The ability to talk and read gives them dignity and helps them both to understand and be understood.

Thank you, Nora Vasilescu

Meriden, CT

Note: The information contained in this email message is confidential and may contain privileged information and material. Any review or use of the information contained in this email message by persons other than the intended recipient(s) is prohibited.



Our House Meriden, Inc. 17 North Street Meriden, CT 06451 (203) 424-0101

I'm writing to ask for the committee to consider a grant closer to our original application amount of \$9200. Our House Meriden is a nonprofit 50103 organization that provides free after-school arts classes to Meriden students the majority of whom are from low income families. Our last semester moved online mid-semester due to Covid-19 and parents expressed how important the classes were for their kids. The upcoming semester will be online, so there are a number of shifts happening as mentioned in our previous letter.

Our House Meriden is looking for funding to help us through Year Two of our program. With the online classes, art supplies will be directly shipped to the students so they can participate in the projects the teachers choose to do with them. The online platform will also allow us to add more students to our classes. This would mean we need to ship additional art supplies to the additional students. And we are looking to add more classes if we get enough funding to pay our teachers. Creating the online videos takes a little more time and effort, as well as tech support from the Our House team.

We will no longer need funds for the taxi service for the students but we do need funds to continue our move to becoming ADA Compliant. We also still need to pay our utilities even if we do not have students in the classrooms as the staff still uses the space intermittently. I am hoping both amounts remain in the funds to Our House Meriden.

This organization fills an important void and provides a creative outlet which is critical during this uncertain and scary time. Studies show that children who have access to art benefit from a boost in academic performance, reduction in risky behaviors, and promotion of better physical health. One parent wrote us to share how her daughter's anxiety was reduced because of our classes. That is important to us.

Our board, teachers, and garden experts will help improve the community by starting with our kids. This is our purpose and with your help, we will continue online this fall.

Catherine Del Buono Founder, Our House Meriden www.ourhousemeriden.com From: cdelbuono

Sent: Sunday, August 02, 2020 4:36 PM

To: Matthew Sarcione <msarcione@meridenct.gov>

Subject: Re: Draft 2020-2024 Consolidated Plan and PY46 Annual Plan

Hi, Can you share this letter to the committee? I'm address the funds that are needed for the Our House program.

Thanks,

Cat Del Buono www.ourhousemeriden.com 917-806-5770

On Tuesday, July 21, 2020, 7:34:13 AM EDT, Matthew Sarcione <msarcione@meridenct.gov>
wrote:

Cat,

You can comment on any aspect of the plan that you wish. Also, please remember that your funding level is not set at this time as these are only draft allocations that will be debated by the Human Services Committee at their 8/4 meeting.

Matt

From: cdelbuono

Sent: Monday, July 20, 2020 5:18 PM

To: Matthew Sarcione <msarcione@meridenct.gov>

Subject: Re: Draft 2020-2024 Consolidated Plan and PY46 Annual Plan

I see now. So can I comment on the amount we're being allocated? Is that up for debate?

Cat Del Buono

917-806-5770

On Monday, July 20, 2020, 4:12:15 PM EDT, Matthew Sarcione <msarcione@meridenct.gov> wrote:

Cat.

There are draft allocations at the end of the document. Council hasn't formally voted to approve them as we are in a required 30 day comment period. They will be acting on them on August 4th at the committee level and then the full council on 8/17.

Matt

From: cdelbuono

Sent: Monday, July 20, 2020 4:03 PM

To: Matthew Sarcione <msarcione@meridenct.gov>
Subject: Re: Draft 2020-2024 Consolidated Plan and PY46 Annual Plan

when do we find out how much goes to our organizations?

Cat Del Buono

Consolidated Plan MERIDEN 178

Grantee SF-424's and Certification(s)

Application for Faderal Assistance SF-424 **If Yellow, Residual Septication Part Septi				CMB Number 454 Expression 39te: 123	
Prespiktation New Description Descri	Application for f	ederal Aaslats	ince SF-424		
**A Date Receive: State Lies Drily:	☐, Prespplkalion ☑ Application		New Dentauation		
State Lake Drily: 6. Date Rowhee by Bace			4. Apa kant idenirier.		
E. Date Rotative by Sixte 7. State Application Identitien 8. APPLICANT INFORMATION: **a. signi Mark** Citizy of Mediciden **b. Employed Javanyer Identification Number (EINTIN) **p. Superpart Information Number (EINTIN) **a. Organizational Addresse **Street **Street **Street **Street **Street **Street **Street **Street **County** Street **County** (Street Information Information Unit: Official Information	Sa. Hederal Emity Ide	π.her.		Sb. Federa Awam Identifies	
8. APPLICANTINFORMATION: **a. agail Vacas** Citay of Meritaden* **b. Employed Javosyer Bernication humbshill(III) *a. Organizational JUNE	Stale Line Only:				_
a. agal Varia (city of Menidea *b. Employed Jaxasyer Serratication Number (ENNIN) #a. Organizational JUNS #a. 59039-0400 #a. 43 1 April Main Connect Street #county Javas Main Connect #county Javas Main Main Main Main Main Main Main Main	E, Dalo Retolec by 8	lwe	7, State Application	or Identifier	
* 5 Employer() axasyer identification Numbon (EIN*IIN) 10-60-00-00-00 d. Addinage: * Storation * Storation * Storation * County	8. APPLICANT INFO	RMATION:			
## Address ## Address ## Street ## Address ## Street ## Address ## Street ## Address ## Addres	ria, legal Name: Ci	ty of Meriden			
*Streat Sueet2. *Chy: back.doa *County*-arish: *Setto: Chy: thou. end in in Previous: *County* Execute *1.1 (Previous) *Zp (Posts Code: 06450-505) *Chy: Observational Unit: *Department Name: *Boardanic David Logical.* *I Name and portact information of person to be contacted on matters involving this applications: *Pello: Max. *Ties Name: Max. *Ties Name: *Last Name: Sunding ** *Ties Name: Max. ** *Ties Name: Sunding ** *Ties Name: Max. ** *Ties Name: Contacted on Max. ** *Ties Name: Max. **		er Identification Nur	ngorjelivi (IN)		
Street2. Only pack sina County arish: Static: Cyr. Commedic in Province: Country (pack sin a rect province) Country (pack sin a rect province) Cyr. Posts Code: 1969 56 - 56 00. Cyr. Posts Code: 1969 56 00. Cyr. Posts Code:	d. Address				
Province: - Country - Country - Country - Country - Congenizational Unit: Department Name: Bearance Diversorment A. Name and comact information of person to be contacted on matters involving this application: Prefix - First Name - Last Name Sendince - Suffix Title Identification Manager Displacement Manager Displacement Name - Congenizational Affiliation Displacement Name - Congenizational Affiliation	Street2.		Street		
* 2p / Poets Gode: 1963-00-0000. c. Organizational Unit: Department Name:	Province:	CV: Convent :	п		
c. Organizational Unit: Department Name: Boardanie Divelopment I. Name and contact information of person to be contacted on matters involving this application: Prefly: Prefly: Hz. * First Name. Male: Name Sanctions Survive Criganizational Afficiation Criganizational Afficiation	25	Control of the Control of the Association and Control of the Contr	14(1.)		
Department Name: Boarbanie Divelopment A. Name and contact information of person to be contacted on matters involving this application: Prefix: Max. First Name. Max. New Middle Name: Last Name Sanctions Survive Cognitzational Afficiation Cognitzational Afficiation					
Manual Some and Some information of person to be contacted on matters involving this application: Prefix Hz. First Name. Ma., Name Matter Name Sections Sections Sections Title Some is year-layers Manual Manager Organizational Affields	Department Name:			Division Name:	
Prefix					_
Organizational Affiliation	Prefix: Hz. Middle Name: Sand				
	ПЕ (зав в 1. у	we-lajana Ma	· HÖRE		
Teaphone Number: 201 (2014) A1	Organizational Affiliatio	า			
	Telaphone Number	2017 2 41 4		Fex Vurbee 203 e33 c234	

Application for Federal Assistance SF-424	
9. Type of Applicant 1: Select Applicant Type:	
B: City or Texpendy Government	
ype of Apolicano 2: Geleci Applicant Type	
ype of Applicant 3: Select Applicant Type:	
Ullier (spealy)	
10. Name of Federal Agency:	
L.S. Copartions of Program and Enhan Revelopment	
1. Catalog of Federal Dumestic Assistance Number:	
4,218	
TOX 186	25
farmanity Developmen, block Fran	
	1
12. Funding Opportunity Number:	
4.218	
Tibe Community Deseropries Transcriptes	10
3. Competition Identification Numbor:	
ite:	
A Assert S Manhad has Danish (Claire &). Blair	
4. Areas Affacted by Project (Cities, Counties, States, etc.):	
Add Attacriment Delete Attachment Micro Attachment	
t5. Descriptive Title of Applicant's Project:	
is of Neriden 1986-1986 - 300: Constituency wise and Project Stor 16 Arabai Dica)
taion eupoarting discurrents as specified in agency instructions.	
Add Apsthmens Doken Obsermants View Absentions	

Consolidated Plan MERIDEN 180

*a Applicant CT-50 Attach an additional fat of Program/Project Congressions Districts 17. Proposed Project: *a. Start Cale:	** h ProgramProject cor-cs **In ProgramProject cor-cs **ProgramProject Cor-cs **ProgramP
77. Proposed Project: a. Start Cale: (2.701/2020) 8. Estimated Funding (\$): a. Federal (1,101.871.30)	Add Allachment De ele Allochment Visio et acmient
17. Proposed Project: 'a. Siart Cale: (2.701/2.20) 18. Estimated Funding (\$): 'a. Federal (1,101.871.30)	Add Allachment De ele Allochment Visio et acmient
18. Skat Cale: [17/01/2020] 18. Extimated Funding [5]: 14. 101 - 571 - 30	16. Etc Daue. [GR/RD/2721]
18. Estimated Funding (5): 13. Federal (1, 101, 571, 30)	16 Eng Dave. [04/sa/2121]
18. Estimated Funding (\$): 'a. Federal	
Ta. Federal 1, 101, 571, 35	
Fl	
1c. Stane 1.00	
d. Loca C	
's. Other	
1. Program Income C.CO	
a IOIAL 2,161,517.60	
2,000	
""Yee", provide expansion and attach	Add Atachmen Delete Anad men Mew Auschmen.
100	Successful
umply with any resulting terms if I accept an award. I am aw oubject me to criminal, civil, or administrative penaltics. (U.S. ACREE	knowfedige. I elso provide the required easturances* and agree to see that any fates, fictitions, or fraudulent etalements or claims may . Code, Title 218, Section 1001) are your may obtain this ist is contained in the announcement or agency
uthorized Representative:	
Luthorized Representative:	
relo. MI. *Frst No	Ama: Timothy
relu. MII. • First Ne	Ama: timothy
retou Mau * Pist Na Secto Nama Last Name: Dann	Ama: timothy
Telou Mr. This No Stock Name: Spania Jaset Name: Spania	Ama: timothy
relo. Mr. • First No.	Ama: timothy
retu. Mr. • Frst Na Fricto Name. Last Name: Down	Fax Number (20): 601 6274

ASSURANCES - CONSTRUCTION PROGRAMS

OMB Number, 4040 00031 Expiration Date: 07/28/2027

Public reporting bunders for this collection of information is estimated to average 15 minutes par response, including time for reviewing instructions, scarching costing data abundes, gathering and maintaining the data needed, and completing and reviewing the collection of information. Sens comments regarding the corden estimate of any other aspect of this collection of information, including suggestions for reducing this burden, to the Office of Mainagement and Budget, Paperwork Reduction Project (0348-0042). Washington, UC 20508.

PLEASE DO NOT RETURN YOUR COMPLETED FORM TO THE OFFICE OF MANAGEMENT AND BUDGLI. SEND IT TO THE ADDRESS PROVIDED BY THE SPONSORING AGENCY.

NOTE: Certain of these assurances may not be applicable to your projection program. If you have questions, please contact the Awarding Agency. Further, certain Federal assistance awarding agencies may require applicants to certify to additional assurances. If such is the case, you will be notified.

As the duly authorized representative of the applicant , I certify that the applicant

- 1. Has the legal authority to apply for haders is assistance and the institutional, managerial and financial capability (including funds surfineed to pay the non-Enderal share of project costs) to ensure proper planning, management and completion of project described in this application.
- 2. Will give the swarding agency, the Cumpholer General of the United States and if appropriate, the State the right to examine all records, books, papers, or documents related to the assistance, and will establish a proper accounting system in accordance with gonerary accepted accounting standards or agency directives.
- 3 Will not dispose of, modify the use of or change the learns of the real property trib or other interest in the site and farilities without permission and instructions from the swarcing agency. Will record the Federal awarding agency directives and will include a covenant in the title of real property acquired in whole or in part with hederal agestance to rids to assure multiple invitation during the asset(a) life of the project.
- Will comply with the requirements of the assistance awarding agency with regard to the durifing invitor and approval of construction plans and specifications.
- b. Will provide and maintain competent and adequate engineering supervision at the construction site to ensure that the complete work conforms with the approved dienal and specifications and will furnish originessive reports and such other information as may be required by the assistance awarding agency or State.
- We initiate and complete the work within the applicable time frame after receipt of approval of the awarding agency.
- Will oscapilish safeguards to prohibit employees from using their positions for a purpose that constitutes or presents the appearance of personal or organizational conflict of interest, or personal gain.

- Will comply with the intergovernmental Personnal Act of 1970 (42 d.S.C. §§4728-4763) relating to prescribed standards of metil systems for programs funded under one of the 19 standards regulations specified in Appendix A of OPM's Standards for a Meril System of Personnal Administration (5 C.F.R. 900, Subpart F)
- Will comply with the Lead-Based Paint Poisoning Prevention Act (42 U.S.C. §§4801 et seq.) which prohibits the use of lead-based paint in construction or rehabilitation of residence structures.
- Will comply with all Federal statutes retaining to rondiscrimination. These include but are not limited to: (a) Title VI of the Civil Rights Act of 1964 (P.L. 88-352) which prohibits disormination on the basis of rangcolor or national origin; (b) Title IX of the Education Amendments of 1972, selemented (20 U.S.C. §§1581) 1683, and 1585-1688), which proheits discomnahon or the basis of sex; (a) Section 504 of the Rehabilitation Act of 1973, as amended (29) U.S.C. §794), which prohibits discrimination on the basis of Faindinaips. (d) the Ago Discrimination Act of 1976, sal amended (42 U.S.C. §§6101-5107), which crohibits discrimination on the basis of age; (e) the Drug Abuse Office and Treatment Act of 1972 (P.L. 97-255) as amended relating to nondiscrimination on the bests of drug abuse, (f) the Comprehensive Alcohol Assise and Alcoholism Prevention, Treatment and Rehabilitation. Act of 1970 (P.L. 91-616) as amended, relating to nondiscrimination on the basis of alcohol abuse or alcoholism; (g) §§523 and 527 of the Public Health Service Act of 1912 (42 U.S.C. §§290 ad-3 and 290 ee. 3), as amended, relating to confidentiality of alreahol and drug abuse catent records; (h) I de VIII of the Civil Rights Act of 1968 (42 U.S.C. §§3601 et seu.), as: amended, relating to condiscrimination in the sale, rental or financing of nousing; (d any other nandled mination provisions in the specific statue(s) under which application for Federal assistance is being marks: and (j) the requirements of any other none acrimination status(s) which may apply to the

Previous Edition Daable

Authorized for Local Heproduction

Standard Form 424'3 (Rev. 7-97) Prescribes by OMB Circular A-102

- 1º Will compty, or has already combiled, with the requirements of Titles II and III of the Uniform Relocation Assistance and Real Protecty Applies on Policies Act of 1970 (P.I. 91-846) which provide for fair and equitable treatment of persons displaced or whose property is acquired as a result of Federal and federally-assisted programs. These requirements apply to at interests in rest property sequired for project purposes regardless of Federal participation in purchases.
- 12. Will comply with the provisions of the Hatch Act (5 U.S.C. §§7501 1505 and 7024-7328) which limit the pointfal act vities of employees whose principal employment act vities are funded in whose chin part with Foderal funds.
- 13 Williamby, as applicable, with the provisions of the Davis Bacon Adt (40 U.S.C.) §§276a to 276a-7), the Copeland Adt (40 U.S.C.) §273c and 18 U.S.C. §874), and the Contract Work Hours and Safety Standards Adt (40 U.S.C.) §§327-333, regarding labor standards for indevally-assisted construction supagraements.
- 14. Will comply with fluor instrance purchase requirements of Service 152(a) of the Flood Disaster Protection Act of 1973 (P.L. 93-234) which requires reoptents in a special flood hazard state to participate in the program and to purchase flood instrance Flood cost of insurable construction and acquisition is \$10,000 or more.
- 15. Will comply with environmental standards which may be prescribed pursuant to the following: (a) institution of environmental quality control measures under the National Environmental Poliny Act of 1969 (P.L. 91-190) and Executive Other (EO) 11514; (b) notification of violating facilities cursuant to EO 11738 (c) protection of wetforcas pursuant to EO 11900; (d) evaluation of flood hexards in floodplans in accordance with EO 11938 (e) assurance of project consistency with the approved State management program developed under the Coestal Zone Management Act of 1972 (16 U.S.C. §§1451 et seq.) (f) conforming of

- Federal actions to State (Clean Air) implamentation Plans under Section 176(d) of the Clean Air Act of 1955, as amended (42 U.S.C. §§7401 et seq.), (g) protection of underground sources of drinking waterunder the Safe Drinking Water Act of 1974, as amended (P.L. 93-523); and, (h) protection of erdangered species under the Endangered Species Act of 1973, as amended (P.L. 93-205).
- 16. Will comply with the Wild and Scenic Rivers Act of 1968 (16 U.S.C. §§ 1771 et seq.) related to protecting components or potential components of the national widland scenic rivers system.
- W isself the awarding agency in assuring compliance with Section 106 of the National Historic Preservation Act of 1966, as arrended (16 U.S.C. §470) EO 11693 (identification and protection of historic properties) and the Archaeological and Historic Preservation Act of 1974 (16 U.S.C. §\$466a-1 et seq).
- 13. Will cause to be performed the required financial and country and is in accordance with the Single Audit. Act Amendments of 1996 and OMB Circular No. A-133, "Audits of States, Local Governments, and Non Profill Organizations."
- Will come y with all applicable requirements of all other Federal laws, executive orders, regulations, and policies governing this program.
- 20. Will camply with the repuirements of Section 105(g) of the Trafficking Victimis Protection Act (TVPA) of 2000, as amonden (22 U.S.C. 7104) which prohib to grant ewere recisions or a sub-reopient from (1) Engaging in severe forms of trafficking in persons during the period of time that the award is in effect (2) Produting a commercial sex set during the period of time that the award is in effect or (3) Using forced labor in the performance of the award or subgrounds under the award.

SIGNATURE OF AUTHOR ZED CERTIFYING OFFICIAL	TITLE	
- Col	City Manager	
APP ICANT ORGANIZATION	DATE SUBMITTED	
City of Haciden	0.7/10/2010	

ST 4240 (Rev. 7 97) Back

CERTIFICATIONS

In accordance with the applicable statutes and the regulations governing the consolidated plan regulations, the jurisdiction certifies that:

Affirmatively Further Fair Housing -- The jurisdiction will affirmatively further fair housing.

Uniform Relocation Act and Anti-displacement and Relocation Plan -- It will comply with the acquisition and relocation requirements of the Uniform Relocation Assistance and Real Property Acquisition Policies Act of 1970, as amended, (42 U.S.F. 4601-4655) and implementing regulations at 49 CFR Part 24. It has in effect and is following a residential anti-displacement and relocation assistance plan required under 24 CFR Part 42 in contection with any activity assisted with funding under the Community Development Block Grant or HOMB programs.

Anti-Lobbying - To the best of the jurisdiction's knowledge and pelieti-

- 1. No Federal appropriated funds have been paid or will be paid, by or on behalf of it, to any person for influencing or attempting to influence an officer or employee of any agency, a Member of Congress, an officer or employee of Congress, or an employee of a Member of Congress in connection with the awarding of any Federal contract, the making of any Federal grant, the making of any Federal loan, the entering into of any conperative agreement, and the extension, continuation, renewal, amendment, or modification of any Federal contract, grant, loan, or cooperative agreement;
- 2. If any funds other than Federal appropriated funds have been paid or will be paid to any person for influencing or attempting to influence an officer or employee of any agency, a Member of Congress, an officer or employee of Congress, or an employee of a Member of Congress in connection with this Federal confract, grant, loan, or cooperative agreement, it will complete and submit Standard Form-LLL, "Disclosure Form to Report Lobbying," in accordance with its instructions; and
- 3. It will require that the language of paragraph 1 and 2 of this anti-lobbying certification be included in the award documents for all subawards at all fiers (including subcontracts, subgrants, and contracts under grants, loans, and cooperative agreements) and that all subrecipients shall certify and disclose accordingly.

Authority of Jurisdiction — The consolidated plan is authorized under Slate and local law (as applicable) and the jurisdiction possesses the legal authority to early nut the programs for which it is seeking funding, in accordance with applicable HUD regulations.

Consistency with plan -- The housing activities to be underraken with Community Development Block Grant, HOME, Emergency Solutions Grant, and Housing Opportunities for Persons With AIDS funds are consistent with the strategic plan in the jurisdiction's consolidated plan.

Section 3 -- It will comply with section 1 of the Housing and Urban Development Act of 1968 (12 L.S.C. 1701a) and implementing regulations at 24 CFR Part 135.

Signature of Authorized Official

9/9/2020 Date

City Manager

Title

Specific Community Development Block Grant Certifications

The Entitlement Community certifies that:

Citizen Participation -- It is in full compliance and following a detailed eitizen participation plan that satisfies the requirements of 24 CFR 91.105.

Community Development Plan — Its consolidated plan identifies community development and housing needs and specifies both short-term and long-term community development objectives that that have been developed in accordance with the primary objective of the CDBG program (i.e., the development of viable urban communities, by providing decent housing and expanding economic apportunities, primarily for persons of low and moderate income) and requirements of 24 CFR Parts 91 and 570.

Following a Plan -- It is following a current consolidated plan that has been approved by HCD.

Use of Fonds -- It has complied with the following criteria:

- 1. Maximum Feasible Priority. With respect to activities expected to be assisted with CDBG funds, it has developed its Action Plan so as to give maximum feasible priority to activities which benefit low- and moderate-income families or aid in the prevention or climination of slums or blight. The Action Plan may also include CDBG-assisted activities which the grantee certifies are designed to meet other community development needs having particular urgency because existing conditions pose a serious and immediate threat to the health or welfare of the community, and other financial resources are not available (see Optional CDBG Certification).
- 2. Overall Benefit. The aggregate use of CDBG funds, including Section 108 guaranteed toans, during program year(s) 46 [a period specified by the grantee of one. two, or three specific consecutive program years], shall principally benefit persons of low and moderate income in a matther that ensures that at least 70 percent of the amount is expended for activities that benefit such persons during the designated period.
- 3. Special Assessments. It will not attempt to recover any capital costs of public improvements assisted with CDBG funds, including Section 108 lean guaranteed funds, by assessing any amount against properties owned and occupied by persons of low and moderate income, including any fee charged or assessment made as a condition of obtaining access to such public improvements.

However, if CDBG funds are used to pay the proportion of a fee or assessment that relates to the capital costs of public improvements (assisted in part with CDBG funds) financed from other revenue sources, an assessment or charge may be made against the property with respect to the public improvements financed by a source other than CDBG funds.

In addition, in the case of properties owned and occupied by moderate-income (not low-income) families, an assessment or charge may be made against the property for public improvements financed by a source other than CDBG funds if the jurisdiction conffice that it lacks CDBG funds to cover the assessment.

Excessive Force -- It has adopted and is enforcing:

- A policy prohibiting the use of excessive force by law enforcement agencies within its jurisdiction against any individuals engaged in non-violent civil rights demonstrations; and
- A policy of enforcing applicable State and local laws against physically bairing entrance to or exit from a facility or location which is the subject of such non-violent civil rights demonstrations within its jurisdiction.

Compliance with Anti-discrimination laws -- The grant will be conducted and administered in conformity with title VI of the Civil Rights Act of 1964 (42 U.S.C. 2000d) and the Fair Housing Ac. (42 H.S.C. 3601-3619) and implementing regulations.

Lead-Based Paint - its activities concerning lead-based paint will comply with the requirements of 24 CFR Part 35, Subparts A, B, J, K and R.

Compliance with Laws -- It will comply with applicable laws.

Signature of Authorized Official

9/9/2020

Date

City Manager

Tirle

Appendixx - Alternate/Local Data Sources

1 Data Source Name

2009-2011 American Community Survey

List the name of the organization or individual who originated the data set.

U.S. Census Bureau, American Community Survey.

Provide a brief summary of the data set.

Demographic survey of residents of Meriden.

What was the purpose for developing this data set?

To obtain demographic information about Meriden residents.

Provide the year (and optionally month, or month and day) for when the data was collected.

2009-2011.

Briefly describe the methodology for the data collection.

Mail and phone surveys.

Describe the total population from which the sample was taken.

The population of Meriden.

Describe the demographics of the respondents or characteristics of the unit of measure, and the number of respondents or units surveyed.

Information not available from Census.

2 Data Source Name

2006-2010 ACS, 2013-2017 ACS

List the name of the organization or individual who originated the data set.

US Census Bureau

Provide a brief summary of the data set.

The American Community Survey (ACS) is an ongoing survey that provides data every year -- giving communities the current information they need to plan investments and services. Information from the survey generates data that help determine how more than \$400 billion in federal and state funds are distributed each year. The ACS is accessed through the Census website, which provides data about the United States, Puerto Rico and the Island Areas.

What was the purpose for developing this data set?

Information from the ACS help determine how more than \$400 billion in federal and state funds are distributed each year to help communities, state governments, and federal programs.

How comprehensive is the coverage of this administrative data? Is data collection concentrated in one geographic area or among a certain population?

Meriden, CT

What time period (provide the year, and optionally month, or month and day) is covered by this data set?

2006-2010 ACS, 2013-2017 ACS 5-Year Estimates

What is the status of the data set (complete, in progress, or planned)?

Complete

3 Data Source Name

2012-2016 CHAS

List the name of the organization or individual who originated the data set.

US Census Bureau, American Community Survey (ACS) and U.S. Department of Housing and Urban Development (HUD)

Provide a brief summary of the data set.

Each year, the U.S. Department of Housing and Urban Development (HUD) receives custom tabulations of American Community Survey (ACS) data from the U.S. Census Bureau. These data, known as the "CHAS" data (Comprehensive Housing Affordability Strategy), demonstrate the extent of housing problems and housing needs, particularly for low income households.

What was the purpose for developing this data set?

The CHAS data are used by local governments to plan how to spend HUD funds, and may also be used by HUD to distribute grant funds.

How comprehensive is the coverage of this administrative data? Is data collection concentrated in one geographic area or among a certain population?

Meriden, CT

What time period (provide the year, and optionally month, or month and day) is covered by this data set? 2012-2016 CHAS

What is the status of the data set (complete, in progress, or planned)?

Complete

4 Data Source Name

2013-2017 ACS 5-Yr Estimates

List the name of the organization or individual who originated the data set.

US Census Bureau

Provide a brief summary of the data set.

The American Community Survey (ACS) is an ongoing survey that provides data every year -- giving communities the current information they need to plan investments and services. Information from the survey generates data that help determine how more than \$400 billion in federal and state funds are distributed each year. The ACS is accessed through the Census website, which provides data about the United States, Puerto Rico and the Island Areas.

What was the purpose for developing this data set?

Information from the ACS help determine how more than \$400 billion in federal and state funds are distributed each year to help communities, state governments, and federal programs.

How comprehensive is the coverage of this administrative data? Is data collection concentrated in one geographic area or among a certain population?

Meriden, Ct

What time period (provide the year, and optionally month, or month and day) is covered by this data set?

2013-2017 ACS 5-Yr Estimates

What is the status of the data set (complete, in progress, or planned)?

Complete

5 Data Source Name

2013-2017 ACS (Workers), 2017 LEHD (Jobs)

List the name of the organization or individual who originated the data set.

2013-2017 ACS and 2017 Longitudinal Employee-Household Dynamics: United States Census Bureau

Provide a brief summary of the data set.

The American Community Survey (ACS) is an ongoing survey that provides data every year -- giving communities the current information they need to plan investments and services. Information from the survey generates data that help determine how more than \$400 billion in federal and state funds are distributed each year. The ACS is accessed through the Census website, which provides data about the United States, Puerto Rico and the Island Areas.

The Longitudinal Employer-Household Dynamics (LEHD)program is part of the Center for Economic Studies at the U.S. Census Bureau. The LEHD program produces new, cost effective, public-use information combining federal, state and Census Bureau data on employers and employees under the Local Employment Dynamics (LED) Partnership.

What was the purpose for developing this data set?

ACS:Information from the ACS help determine how more than \$400 billion in federal and state funds are distributed each year to help communities, state governments, and federal programs.

LEHD:Information from the LEHD help state and local authorities who increasingly need detailed local information about their economies to make informed decisions. The LEHD Partnership works to fill critical data gaps and provide indicators needed by state and local authorities. LEHD's mission is to provide new dynamic information on workers, employers, and jobs with state-of-the-art confidentiality protections and no additional data collection burden.

How comprehensive is the coverage of this administrative data? Is data collection concentrated in one geographic area or among a certain population?

Meriden, Ct

What time period (provide the year, and optionally month, or month and day) is covered by this data set?

2013-2017 ACS (Workers), 2017 LEHD (Jobs)

What is the status of the data set (complete, in progress, or planned)?

Complete

6 Data Source Name

HUD 2019 FMR and HOME Rents

List the name of the organization or individual who originated the data set.

US Department of Housing and Urban Development (HUD)

Provide a brief summary of the data set.

Fair Market Rents (FMRs) are set by HUD and used to determine payment standard amounts for HUD Programs. HUD annually estimates FMRs for the Office of Management and Budget (OMB) defined metropolitan areas, some HUD defined subdivisions of OMB metropolitan areas and each nonmetropolitan county.

HOME Rents Limits are based on FMRs published by HUD. HOME Rent Limits are set to determine the rent in HOME-assisted rental units and are applicable to new HOME leases.

What was the purpose for developing this data set?

Fair Market Rents (FMRs) are used to determine payment standard amounts for HUD Programs.

HOME Rent Limits are the maximum amount that may be charged for rent in HOME-assisted rental units and are applicable to new HOME leases.

How comprehensive is the coverage of this administrative data? Is data collection concentrated in one geographic area or among a certain population?

Meriden, CT

What time period (provide the year, and optionally month, or month and day) is covered by this data set? 2019

What is the status of the data set (complete, in progress, or planned)?

Complete

7 Data Source Name

PIC (PIH Information Center)

List the name of the organization or individual who originated the data set.

US Department of Housing and Urban Development (HUD)

Provide a brief summary of the data set.

IMS/PIC is responsible for maintaining and gathering data about all of PIH's inventories of HAs, Developments, Buildings, Units, HA Officials, HUD Offices and Field Staff and IMS/PIC Users.

What was the purpose for developing this data set?

IMS/PIC is responsible for maintaining and gathering data about all of PIH's inventories of HAs, Developments, Buildings, Units, HA Officials, HUD Offices and Field Staff and IMS/PIC Users.

How comprehensive is the coverage of this administrative data? Is data collection concentrated in one geographic area or among a certain population?

Meriden, CT

What time period (provide the year, and optionally month, or month and day) is covered by this data set?

2019

What is the status of the data set (complete, in progress, or planned)?

Complete

8 Data Source Name

The Connecticut Balance of State 2018 PIT Count

List the name of the organization or individual who originated the data set.

The Connecticut Balance of State

Provide a brief summary of the data set.

The Point-in-Time (PIT) count provides a snapshot of a CoC's homeless population, on any given night, and usually taken during the last ten days in January.

What was the purpose for developing this data set?

To help determine the composition and demographics of the homeless population and help to find which services may be needed.

How comprehensive is the coverage of this administrative data? Is data collection concentrated in one geographic area or among a certain population?

CoC

What time period (provide the year, and optionally month, or month and day) is covered by this data set?

2018

What is the status of the data set (complete, in progress, or planned)?

Complete

9 Data Source Name

2018 Housing Inventory Count

List the name of the organization or individual who originated the data set.

US Department of Housing and Urban Development (HUD)

Provide a brief summary of the data set.

The Housing Inventory Count Reports provide a snapshot of a CoC's HIC, an inventory of housing conducted annually during the last ten days in January, and are available at the national and state level, as well as for each CoC. The reports tally the number of beds and units available on the night designated for the count by program type, and include beds dedicated to serve persons who are homeless as well as persons in Permanent Supportive Housing.

What was the purpose for developing this data set?

HIC provides the inventory of housing conducted annually during the last ten days in January. The reports tally the number of beds and units available on the night designated for the count by program type, and include beds dedicated to serve persons who are homeless.

How comprehensive is the coverage of this administrative data? Is data collection concentrated in one geographic area or among a certain population?

CoC

What time period (provide the year, and optionally month, or month and day) is covered by this data set? 2018

What is the status of the data set (complete, in progress, or planned)?

Complete

10 Data Source Name

2000 Census, 2013-2017 ACS

List the name of the organization or individual who originated the data set.

US Census Bureau

Provide a brief summary of the data set.

The US Census 2000 contains detailed tables presenting data for the United States, 50 states, the District of Columbia and Puerto Rico focusing on age, sex, households, families, and housing units. These tables provide in-depth figures by race and ethnicity.

The American Community Survey (ACS) is an ongoing survey that provides data every year -- giving communities the current information they need to plan investments and services. Information from the survey generates data that help determine how more than \$400 billion in federal and state funds are distributed each year. The ACS is accessed through the American FactFinder website, which provides data about the United States, Puerto Rico and the Island Areas.

What was the purpose for developing this data set?

Census information affects the numbers of seats a state occupies in the U.S. House of Representatives. An accurate count of residents can also benefit the community. The information the census collects helps to determine how more than \$400 billion dollars of federal funding each year is spent on infrastructure and services. Among other things, Census data is used to advocate for causes, rescue disaster victims, prevent diseases, research markets, locate pools of skilled workers and more.

ACS: Information from the ACS help determine how more than \$400 billion in federal and state funds are distributed each year to help communities, state governments, and federal programs.

How comprehensive is the coverage of this administrative data? Is data collection concentrated in one geographic area or among a certain population?

Meriden, CT

2000 Census, 2013-2017 ACS

What time period (provide the year, and optionally month, or month and day) is covered by this data set?

What is the status of the data set (complete, in progress, or planned)?

Complete